

# TATA STEEL TRADING ANALYSIS FOR THE YEAR 2023

1,386.70  
52W H

95.00  
52W L

3984034  
MIN VOLUME

143444095  
MAX VOLUME

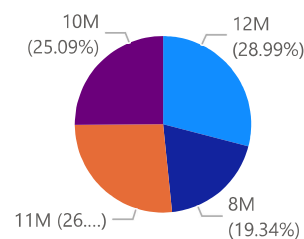
481,733,972.85  
MIN VALUE TRAD...

16,899,938,209.60  
MAX VALUE TRADED

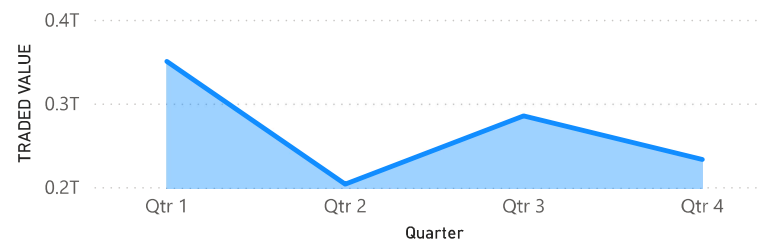
**1.07T**  
TOTAL VALUE TRADED

**9bn**  
Total Volume

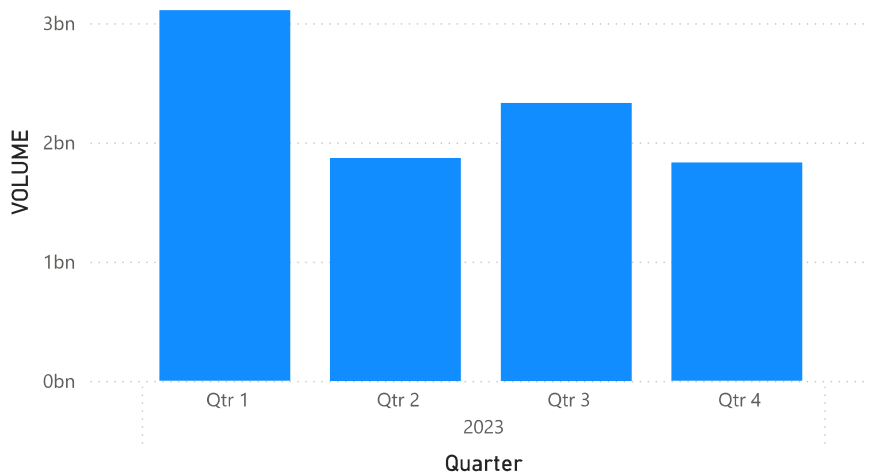
No of Trades by Quarterly



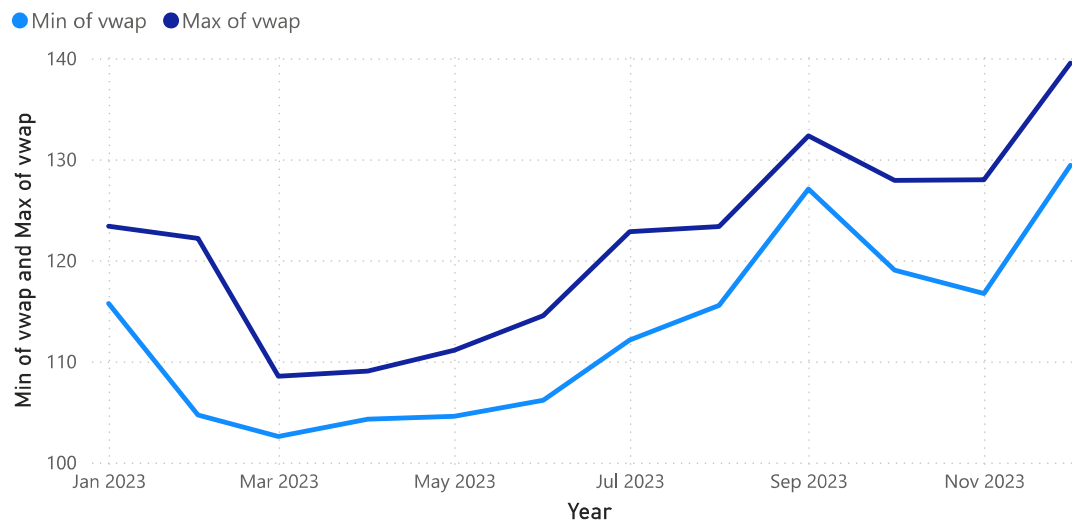
Traded Value by Quarter



Volume by Year and Quarter



Min of vwap and Max of vwap by Year, Quarter and Month



103.10	141.25	101.55	137.15	102.50	138.60	102.10	139.60
Min of HIGH	Max of HIGH	Min of LOW	Max of LOW	Min of OPEN	Max of OPEN	Min of close	Max of close

41M

Total No of Trades

Min Vs Max Trades

