

# Global SuperStore Sales Analysis DashBoard

Year  
All

Category  
All

Market  
All

12.64M

Sum of Sales

1.47M

Total Profit

178K

Total Quantity

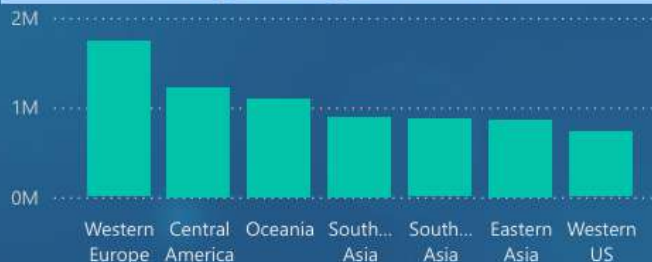
8

Avg Delivery Days

## Sum of Sales by State



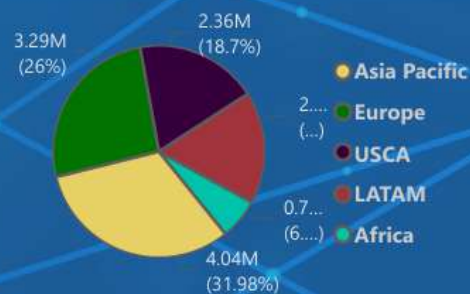
## Top 7 Region Sales



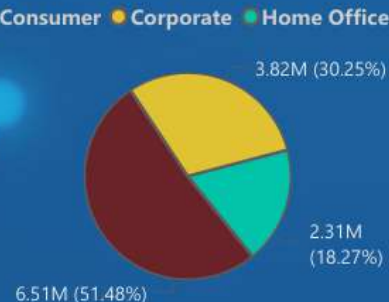
## Profit by State



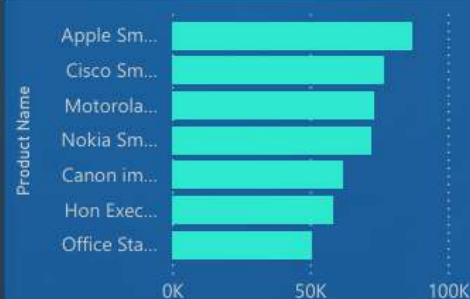
## Sales by Market



## Sales by Market



## Top 7 Product Name



## Bottom 7 Product Name

