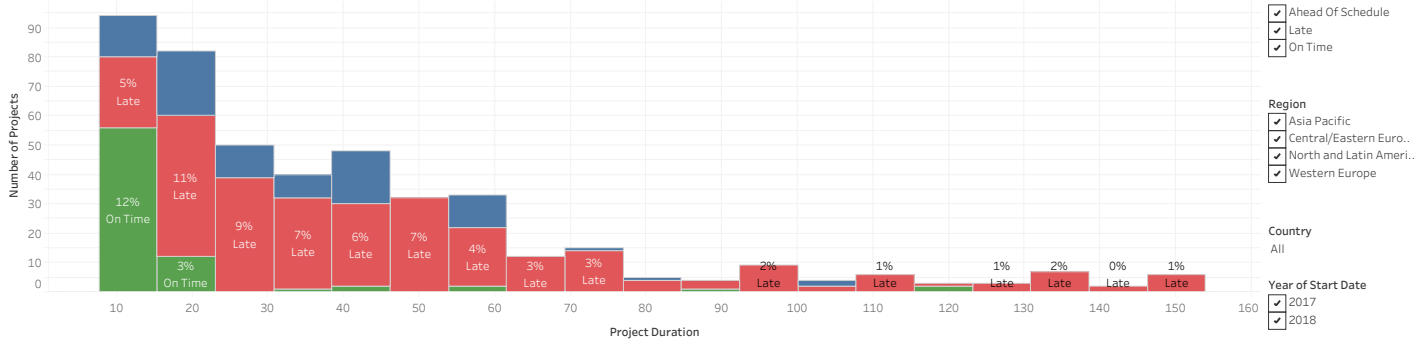
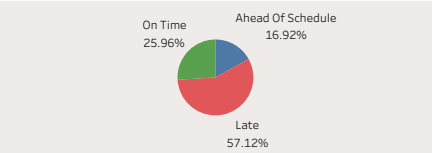


Supplementary Dashboard

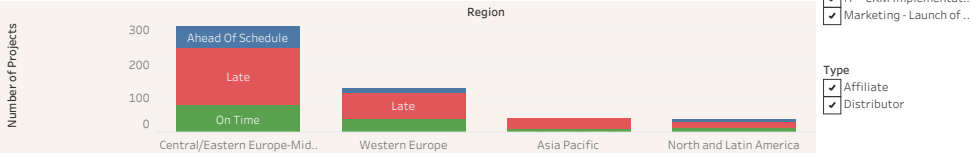
% of Projects Duration



Projects Status



regions/projects



Projects / phases Duration by country

Country	Project Type / Phase									
	IT - CRM Implementation					Marketing - Launch of new product				
	Deployment	Development	Initiation	Post-deployment	Preparation	Phase 1 - Planning	Phase 2 - Initiation	Phase 3 - Implemen..	Phase 4 - Manufact..	
Albania	12.0	53.0	6.0	5.0	73.5	20.0	36.5	27.5	27.0	21.5
Belarus	10.0	44.0	5.0	4.0	60.5	16.5	39.0	28.5	28.0	22.5
Belgium	21.5	32.0	11.0	8.5	130.0	35.0	69.0	52.0	51.0	41.0
Benin	7.5	32.0	4.0	3.0	44.0	12.0	23.0	17.5	17.0	13.5
Brazil	9.0	39.5	4.5	4.0	54.5	15.0	38.0	28.5	28.0	22.5
Burkina Faso	7.5	32.5	4.0	3.0	45.0	12.0	19.0	14.5	14.0	11.5
Canada	22.5	98.5	11.5	9.0	136.0	36.5	78.5	59.0	58.0	46.5
China	24.5	108.0	12.5	10.0	148.5	40.0	87.5	67.5	67.0	51.5
Colombia	9.5	40.5	5.0	4.0	56.0	15.0	35.0	26.5	26.0	21.0
Cote d'Ivoire	7.0	31.5	3.5	3.0	43.0	11.5	24.0	18.5	18.0	14.5
Croatia	9.0	39.0	4.5	4.0	54.0	14.5	29.5	22.5	22.0	17.5
Czech Republic	22.0	97.0	11.0	9.0	133.5	36.0	57.5	43.5	42.5	34.0
Denmark	22.0	96.0	11.0	9.0	132.5	35.5	70.0	52.5	51.5	41.5
Ecuador	11.0	48.0	5.5	4.5	66.5	18.0	29.0	22.0	21.5	17.0
Egypt	12.0	51.5	6.0	5.0	71.0	19.0	27.5	21.0	20.5	16.5
Estonia	9.5	41.5	5.0	4.0	57.5	15.5	33.5	25.5	25.0	20.0
France	22.5	98.5	11.5	9.0	136.0	36.5	64.5	48.5	47.5	38.0
Gabon	8.5	36.0	4.5	3.5	49.5	13.5	25.5	19.5	19.0	15.0
Gambia	8.5	36.5	4.5	3.5	50.5	13.5	18.5	14.0	13.5	11.0
Germany	22.5	99.5	11.5	9.0	137.0	37.0	59.5	45.0	44.0	35.0
Greece	20.5	90.0	10.5	8.5	124.0	33.5	77.5	58.5	57.5	46.0
Holland	20.0	88.5	10.0	8.0	122.0	32.5	79.5	60.0	58.5	47.0
Hungary	25.0	110.5	12.5	10.0	152.0	41.0	66.0	50.0	49.0	39.0
Indonesia	12.0	52.5	6.0	5.0	72.5	19.5	34.5	26.0	25.5	20.5
Israel	22.0	97.0	11.0	9.0	133.5	36.0	62.0	46.5	45.5	36.5
Italy	19.5	85.0	10.0	8.0	117.0	31.5	65.0	49.0	48.0	38.5
Japan	24.5	108.0	12.5	10.0	148.5	40.0	71.5	54.0	53.0	42.5
Jordan	9.0	39.0	4.5	4.0	54.0	14.5	29.0	22.0	21.5	17.0
La Reunion	10.5	46.5	5.5	4.5	64.0	17.5	38.5	29.0	28.5	23.0
Lebanon	12.5	55.5	6.5	5.0	76.0	20.5	40.0	30.0	29.5	23.5
Lithuania	12.0	51.5	6.0	5.0	71.0	19.0	32.0	24.0	23.5	19.0
Luxembourg	23.0	102.0	11.5	9.5	140.5	37.5	73.5	55.5	54.0	43.5
Macedonia	9.0	40.0	4.5	4.0	55.0	15.0	32.0	24.0	23.5	19.0
Malaysia	12.0	51.5	6.0	5.0	71.0	19.0	40.0	30.0	29.5	23.5
Malta	11.5	50.0	6.0	5.0	69.0	18.5	30.0	23.0	22.5	18.0
Mauritius	10.5	45.0	5.5	4.5	62.0	17.0	29.0	22.0	21.5	17.0
Niger	6.0	26.5	3.0	2.5	36.5	10.0	21.5	16.0	16.0	12.5
Norway	19.5	86.0	10.0	8.0	118.5	32.0	58.0	44.0	43.0	34.5
Poland	24.5	108.0	12.5	10.0	148.5	40.0	58.0	44.0	43.0	34.5
Portugal	17.5	77.5	9.0	7.0	106.5	28.5	68.0	51.5	50.0	40.0
Russia	17.5	76.5	9.0	7.0	105.5	28.5	75.5	57.0	55.5	44.5
Senegal	8.5	37.0	4.5	3.5	51.0	14.0	24.0	18.0	18.0	14.5
Serbia	10.0	43.5	5.0	4.0	60.0	16.0	34.5	26.0	25.5	20.5
Slovakia	24.5	108.0	12.5	10.0	148.5	40.0	71.5	54.0	53.0	42.5
Slovenia	24.0	105.0	12.0	9.5	145.0	39.0	66.5	50.5	49.5	39.5
South Africa	9.5	41.0	5.0	4.0	56.5	15.0	31.0	23.5	23.0	18.5
Spain	22.0	96.0	11.0	9.0	132.5	35.5	56.0	42.0	41.0	33.0
Sweden	25.0	109.5	12.5	10.0	151.0	40.5	77.5	58.5	57.5	46.0
Switzerland	21.0	92.5	10.5	8.5	127.5	34.5	74.5	56.5	55.0	44.0
Togo	6.0	25.5	3.0	2.5	35.5	9.5	21.5	16.5	16.0	13.0
Turkey	12.5	55.0	6.5	5.0	75.5	20.5	33.5	25.5	25.0	20.0
Ukraine	12.5	55.5	6.5	5.0	76.0	20.5	29.0	22.0	21.5	17.0