

Healthcare Claims Management Company Dashboard

Claims Overview

The **Claims Overview** page provides key metrics and visuals, including total reimbursements for inpatient vs. outpatient claims, claim amount distribution, and KPIs such as total claims, average claim amount, and claim counts by category, offering a quick overview for further analysis.

Provider Analysis

The **Provider Analysis** page shows the top 5 providers based on claim count or reimbursement, highlights providers with claims over \$10,000 in 2009, and provides KPIs like the total number of providers and total reimbursement by them.

Demographic Insights

The **Demographic Insights** page presents the breakdown of beneficiaries by gender, race, and chronic conditions (e.g., diabetes). It also includes KPIs like the total number of beneficiaries and the average deductible for beneficiaries aged 65+.

Trends Over Time

The **Trends Over Time** page highlights monthly/quarterly trends in claims count and reimbursement, comparing inpatient vs. outpatient claims. KPIs include average claim amounts per month and the highest claiming month/quarter.

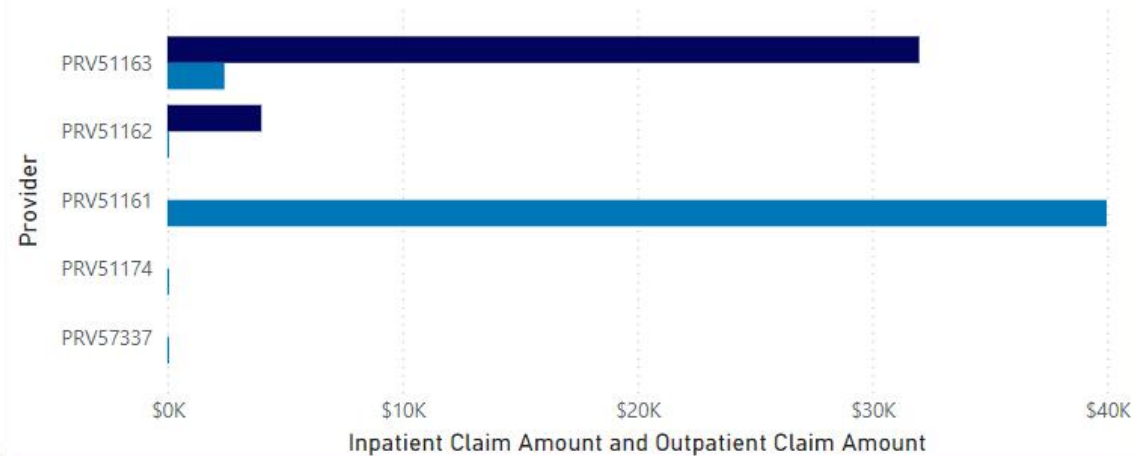


Created By : Ethen D'Costa

[Home](#)[Claims Overview](#)[Provider Analysis](#)[Demographic Insights](#)[Trends Over Time](#)

Distribution of Claims Amount

● Inpatient Claim Amount ● Outpatient Claim Amount



Gender

Female

Male

County

120

State

3

Average Claim Amount (Inpatient)

\$18K

Total Reimbursement Amount

\$78.51K

Average Claim Amount (Outpatient)

\$240.17

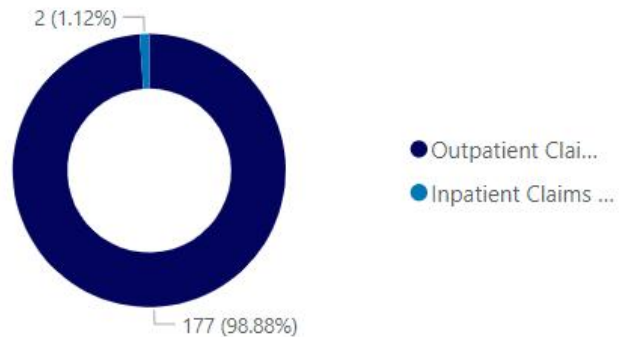
Total Claims Count

179

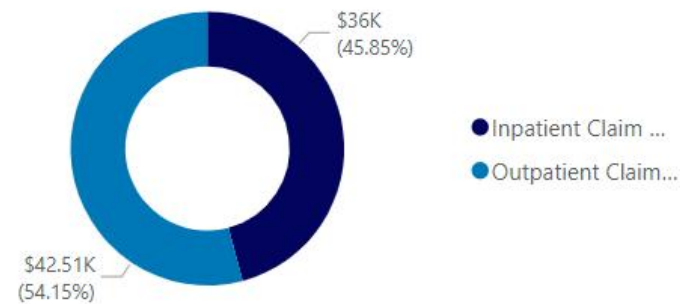
Average Claim Amount

\$438.60

Inpatient vs. Outpatient Claims Count



Total Reimbursement Amount (Inpatient vs. Outpatient)



Total Reimbursement Amount (Inpatient)

\$36K

Total Reimbursement Amount (Outpatient)

\$42.51K

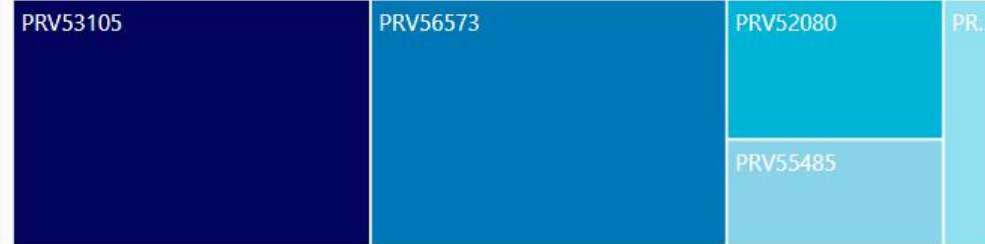
[Home](#)[Claims Overview](#)[Provider Analysis](#)[Demographic Insights](#)[Trends Over Time](#)

Providers with High Value

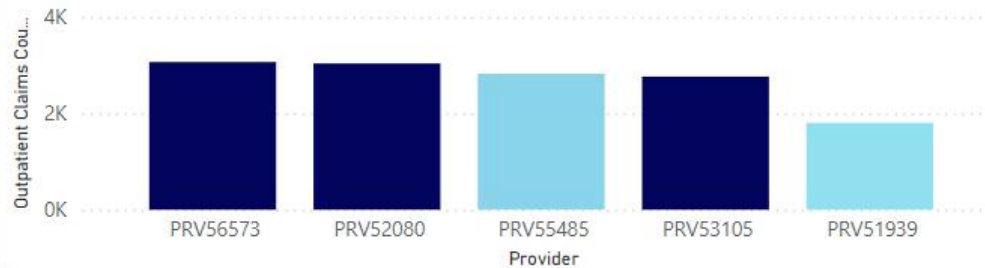
(>10000\$)

Provider	Total Reimbursement Amount
PRV51002	\$53,790
PRV51006	\$30,720
PRV51009	\$27,230
PRV51010	\$64,580
PRV51018	\$61,620
PRV51019	\$3,590
PRV51020	\$24,110
PRV51022	\$141,580
PRV51028	\$1,490
PRV51033	\$7,740
PRV51034	\$7,670
PRV51039	\$277,100
PRV51050	\$91,240
PRV51051	\$133,870
PRV51069	\$298,950
PRV51073	\$1,035,020
PRV51079	\$104,380
PRV51080	\$117,590
PRV51085	\$42,770
PRV51087	\$5,550
PRV51088	\$124,880
PRV51092	\$8,840
PRV51094	\$16,450
PRV51095	\$12,770
PRV51099	\$37,000

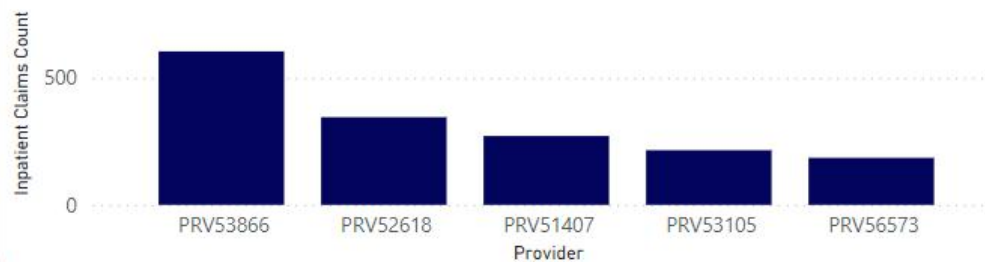
Top 5 Providers (by Reimbursement Amount)



Top 5 Providers by Claim Count (Outpatient)



Top 5 Providers by Claim Count (Inpatient)



State

All

Total Reimbursement by Providers

\$132.85M

Total Number of Providers

1353

Provider With Highest Claim Amount

PRV53866
\$6,097,440

Providers With Lowest Claim Amount

PRV56085
\$0
PRV56097
\$0

Home

Claims Overview

Provider Analysis

Demographic Insights

Trends Over Time

Chronic Condition Prevalence

Sum of IschemicHeart	Sum of Heartfailure	Sum of Kidn...	Sum of O...
45.89K	34.71K	23.09K	18.93K
Sum of Diabetes	Sum of Depression	Sum of Rheumat...	Sum ...
41.79K	25.14K	18.06K	8.79K
	Sum of Alzheimer	Sum of ObstrPul...	Sum ...
	23.50K	17.52K	5.79K

Gender

Female

Male

County

All

BeneID

All

State

All

Beneficiaries with no HeartFailure, Cancer or Diabetes

BeneID	Gender	Race	Heartfailure	Cancer	Diabetes
BENE100001	Male	1	0	0	0
BENE100002	Female	2	1	0	1
BENE100004	Female	1	1	0	1
BENE100010	Male	1	1	1	1

Total

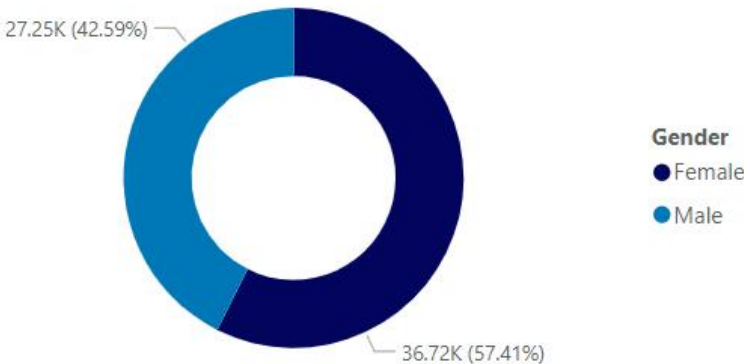
Total Count of Beneficiaries

64K

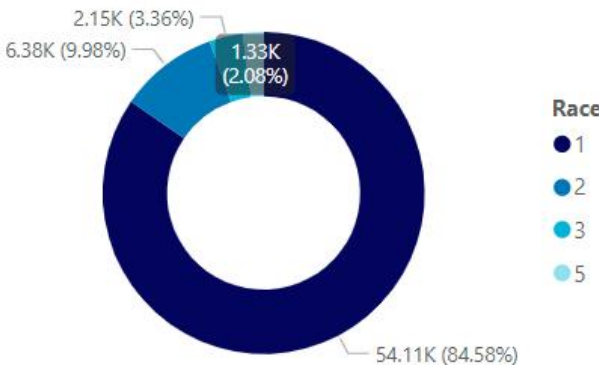
Beneficiary Count (Aged 65+)

60K

Beneficiary Gender Breakdown



Beneficiary Race Breakdown



Total Deductible Amount

\$62.45M

Total Deductible Amount (Aged 65+)

\$58.82M

Average Deductible Amount (Aged 65+)

\$972.55

[Home](#)[Claims Overview](#)[Provider Analysis](#)[Demographic Insights](#)[Trends Over Time](#)

Highest Claiming Month

February

Highest Claiming Quarter

Qtr 1

State

1

Quarter

All

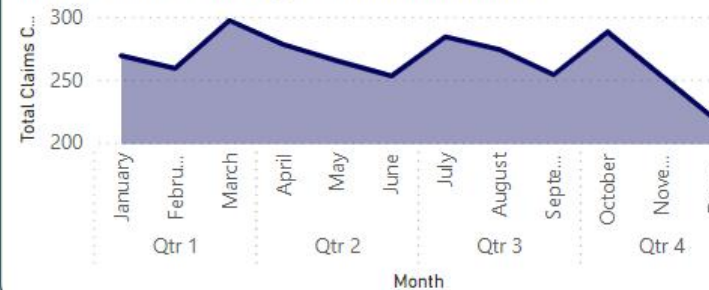
Month

All

Total Reimbursement Amount by Quarter and Month



Total Claims Count by Quarter and Month



Average Deductible Amount (Aged 65+)

\$214.94K

Outpatient Claim Amount

\$931.51K

Inpatient Claim Amount

\$1.65M

Outpatient Claims Count

3039

Inpatient Claims Count

153

Comparison of Inpatient, Outpatient Claims & Reimbursement Amount Over Time

● Inpatient Claims Count ● Outpatient Claims Count ● Total Reimbursement Amount

