

# Property Management Dashboard

Properties Value Analysis



Overview



## Waterfront Status

Has Waterfront

**21K**

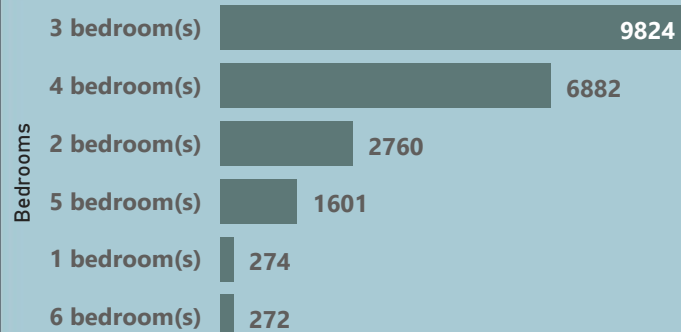
99%

Has No Waterfront

**163**

1%

## No. of bedrooms in the properties



Total properties

## Properties condition status



Very Good

**15K**

70%



Good

**3K**

14%



Bad

**3K**

16%

## Renovation Status

Renovated

**10K**

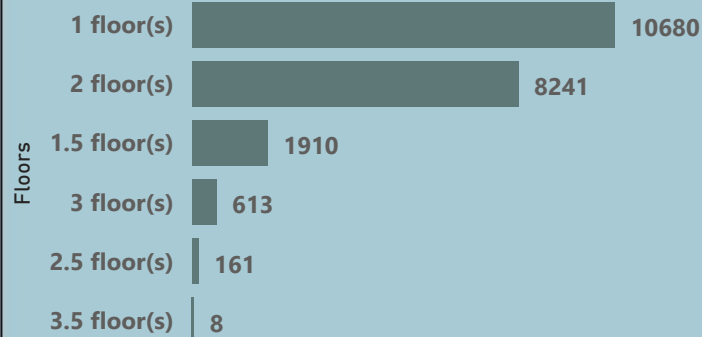
48%

Not Renovated

**11K**

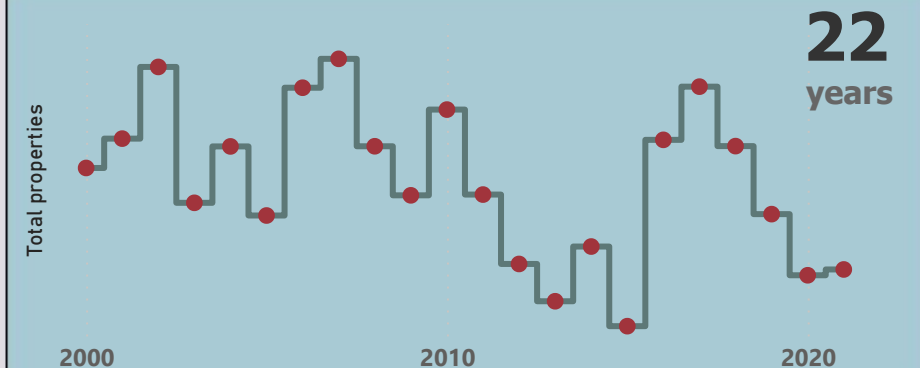
52%

## No of floors in the properties



Total properties

## Years which properties were built & No. of properties



# Property Management Dashboard

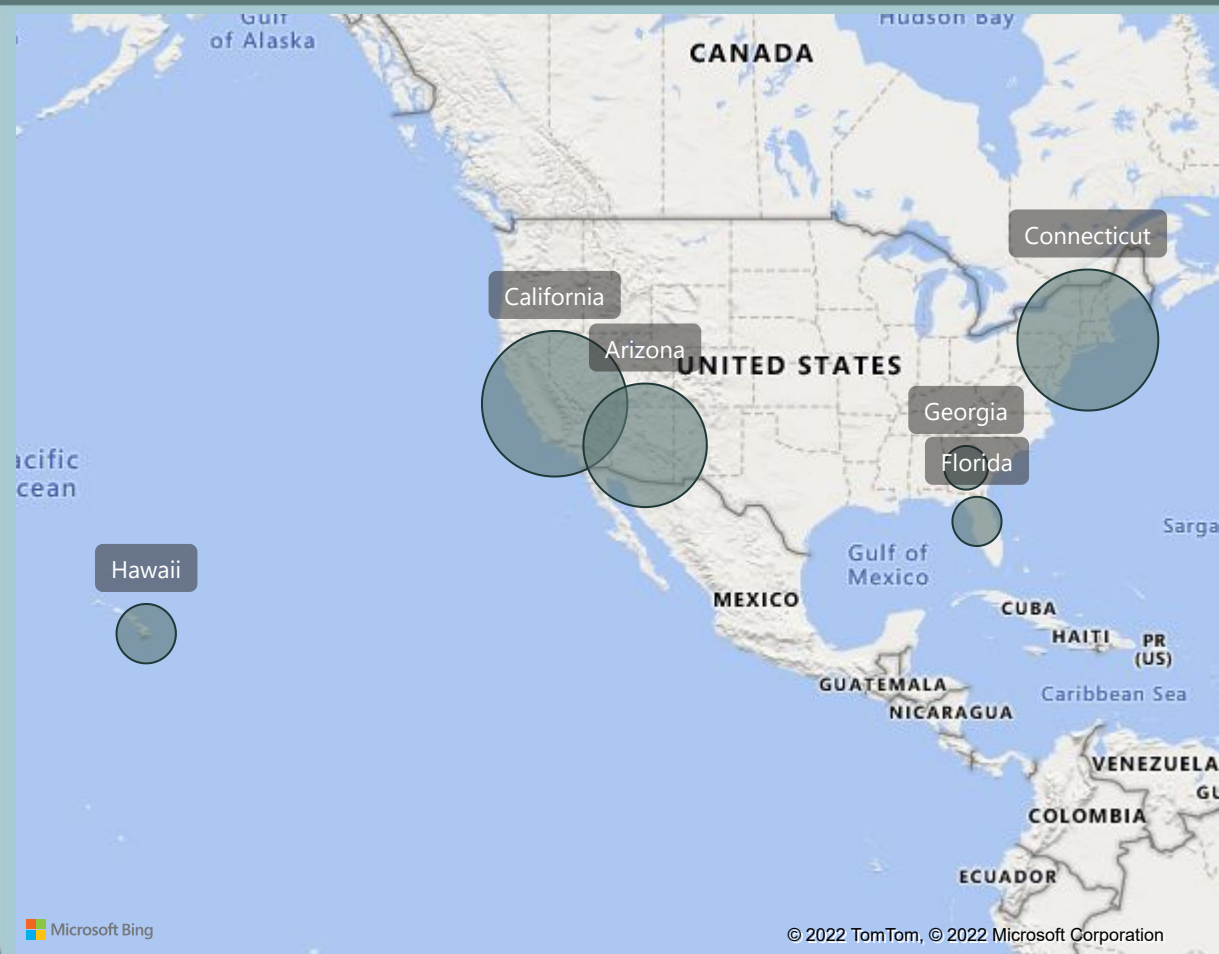
Properties Value Analysis



Location



## Properties by Location



## Total Properties & its conditions across states

Property location	Very Good	Good	Bad
Hawaii	1182	80	382
Georgia	555	97	93
Florida	697	291	70
Arizona	4025	403	875
California	4662	919	980
Connecticut	3950	1267	1085
Total	15071	3057	3485

## Total Properties & its conditions across floors

Floors	Very Good	Good	Bad
3.5 floor(s)	4	2	2
2.5 floor(s)	110	23	28
3 floor(s)	457	55	101
1.5 floor(s)	1355	298	257
2 floor(s)	5657	1213	1371
Total	15071	3057	3485