

# HR DATA ANALYTICS

Total Working Days

4439

Present %

91.6%

WFH %

10.2%

Sick Leave%

1.08%

Date

- ☐ 01 April 2022
- ☐ 02 April 2022
- ☐ 03 April 2022
- ☐ 04 April 2022
- ☐ 05 April 2022
- ☐ 06 April 2022

Name

- ☐ Aditya Walls
- ☐ Adriel Pace
- ☐ Adyson Moyer
- ☐ Alexander Davenport
- ☐ Alyson Huber
- ☐ Ana Little
- ☐ Andrew Cummings
- ☐ April Ayers

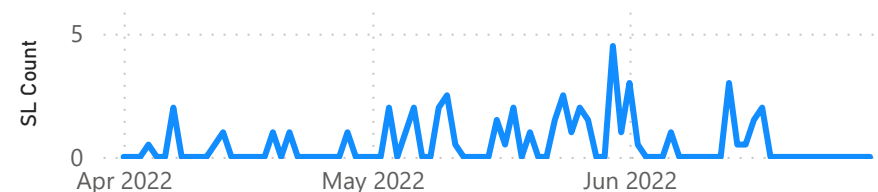
WFH Count by Year, Quarter, Month and Day



Present % by Year, Quarter, Month and Day



SL Count by Year, Quarter, Month and Day



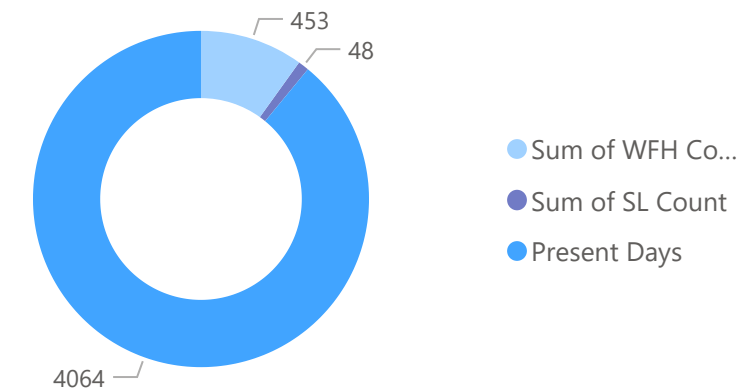
Month

April

June

May

Sum of WFH Count, Sum of SL Count and Present Days



| Date          | Sum of SL Count | Sum of WFH Count | Present Days    |
|---------------|-----------------|------------------|-----------------|
| 01 April 2022 | 0.00            | 7.00             | 73.00           |
| 02 April 2022 | 0.00            | 0.00             | 0.00            |
| 03 April 2022 | 0.00            | 0.00             | 0.00            |
| 04 April 2022 | 0.50            | 7.00             | 76.00           |
| 05 April 2022 | 0.00            | 7.00             | 76.00           |
| 06 April 2022 | 0.00            | 4.00             | 74.00           |
| 07 April 2022 | 2.00            | 6.50             | 68.50           |
| 08 April 2022 | 0.00            | 6.00             | 76.00           |
| 09 April 2022 | 0.00            | 0.00             | 0.00            |
| 10 April 2022 | 0.00            | 0.00             | 0.00            |
| 11 April 2022 | 0.00            | 3.00             | 76.00           |
| 12 April 2022 | 0.50            | 4.00             | 74.00           |
| <b>Total</b>  | <b>48.00</b>    | <b>453.00</b>    | <b>4,064.00</b> |



Total Working Days

4439

Total Working Days

4439

Total Working Days

4439

Employee Code

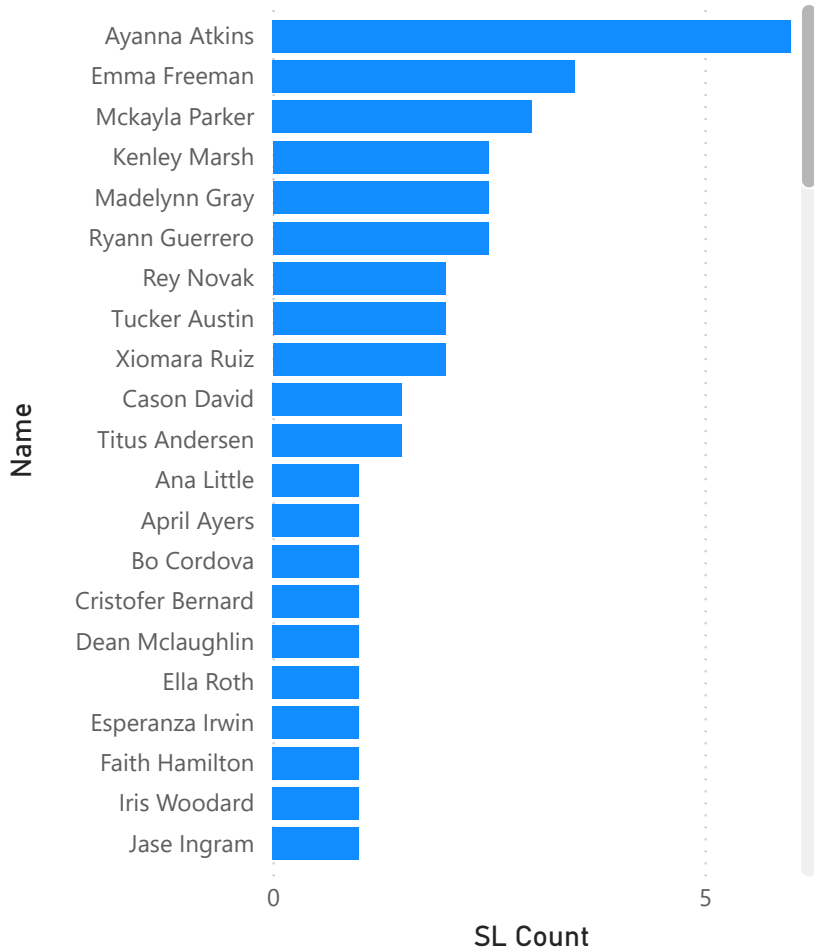
All

Item

All

| Name             | Present % | SL%    | WFH %  |
|------------------|-----------|--------|--------|
| Gregory Carr     | 52.38%    | 0.00%  | 52.38% |
| Ayanna Atkins    | 58.93%    | 10.71% | 5.36%  |
| Kaylah Schultz   | 69.64%    | 0.00%  | 17.86% |
| Roman Colon      | 71.43%    | 0.00%  | 14.29% |
| Trystan Ortega   | 72.22%    | 1.85%  | 0.00%  |
| Miley Combs      | 74.60%    | 0.00%  | 0.00%  |
| Madelynn Gray    | 75.00%    | 5.21%  | 8.33%  |
| Ana Little       | 76.36%    | 1.82%  | 0.00%  |
| Finnegan Gilbert | 81.40%    | 0.00%  | 6.98%  |
| Emma Freeman     | 82.14%    | 6.25%  | 7.14%  |
| Joel Cruz        | 82.76%    | 0.00%  | 37.93% |
| Miya Hampton     | 83.04%    | 1.79%  | 2.68%  |
| Nick Orozco      | 83.93%    | 0.00%  | 10.71% |
| Phoenix Brady    | 83.93%    | 0.89%  | 0.00%  |
| Bo Cordova       | 85.71%    | 1.59%  | 28.57% |
| Esperanza Irwin  | 85.71%    | 1.79%  | 0.00%  |
| Dean McLaughlin  | 86.05%    | 2.33%  | 0.00%  |
| Konner Henson    | 86.05%    | 0.00%  | 16.28% |
| Janelle Raymond  | 87.50%    | 0.00%  | 0.00%  |
| Kenley Marsh     | 87.50%    | 4.46%  | 14.29% |
| Rylee Mullins    | 87.50%    | 0.89%  | 1.79%  |
| Quincy Mender    | 88.24%    | 0.00%  | 8.82%  |
| Total            | 91.55%    | 1.08%  | 10.21% |

SL Count by Name



WFH Count by Name

