

YTD Sales Dashboard

Delish

Jucies

Yummies

\$9.35M

Total Revenue

\$5.07M

Total Profit

\$4.28M

Total Cost

54.2%



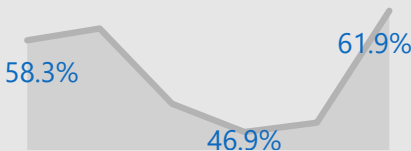
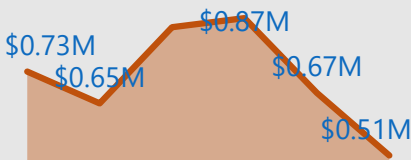
Profit %

378K

Customers

\$24.7







Sales Per Customer



Sales by Country



Our People

Sales person	First Picture	Profit %	Total Profit	Profit ^
Curtice Advani		61.3%	\$256,929.86	👍
Kaine Padly		60.8%	\$294,063.01	👍
Brien Boise		57.8%	\$265,030.10	👍
Rafaelita Blaksland		57.5%	\$277,668.25	👍
Gigi Bohling		57.3%	\$269,698.54	👍
Jan Morforth		57.0%	\$275,604.66	👍

Category	Total Revenue	Profit %
Bars	\$4,685,674.00	61.6%
85% Dark Bars	\$435,939.00	31.9%
99% Dark & Pure	\$439,628.00	62.8%
Almond Choco	\$388,668.00	63.3%
Baker's Choco Chips	\$395,612.00	7.3%
Caramel Stuffed Bars	\$428,183.00	59.6%
Fruit & Nut Bars	\$433,713.00	76.7%
Milk Bars	\$412,720.00	63.6%
Mint Chip Choco	\$431,935.00	69.8%
Orange Choco	\$459,263.00	75.1%
Raspberry Choco	\$380,142.00	74.9%
Smooth Sliky Salty	\$479,871.00	87.1%
Bites	\$2,900,009.00	47.6%
50% Dark Bites	\$375,228.00	51.4%
70% Dark Bites	\$421,134.00	62.4%
After Nines	\$435,197.00	-6.2%
Choco Coated Almonds	\$431,606.00	84.1%
Eclairs	\$389,767.00	40.6%
Peanut Butter Cubes	\$417,760.00	87.7%
Spicy Special Slims	\$429,317.00	15.3%
Other	\$1,768,599.00	45.2%
Drinking Coco	\$453,572.00	43.2%
Manuka Honey Choco	\$431,655.00	52.6%
Organic Choco Syrup	\$456,967.00	28.5%
White Choc	\$426,405.00	57.8%
Total	\$9,354,282.00	54.2%