

SALES ANALYSIS DASHBOARD

Oct 01	Nov 01	Dec 01	Jan 01	Feb 01	Mar 01	Apr 01	May ...	Jun 01	Jul 01	Aug 01	Sep 01
--------	--------	--------	--------	--------	--------	--------	---------	--------	--------	--------	--------

2M

TOTAL PRODUCT SOLD

987M

TOTAL REVENUE

137.30M

TOTAL PROFIT

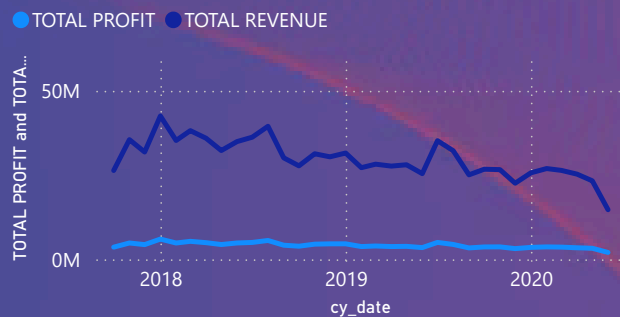
2017

2018

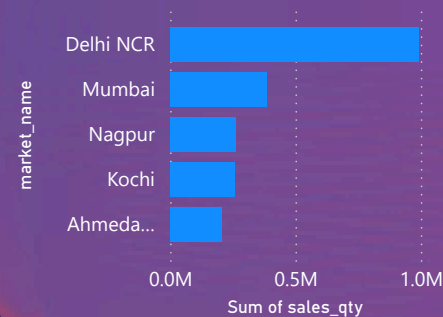
2019

2020

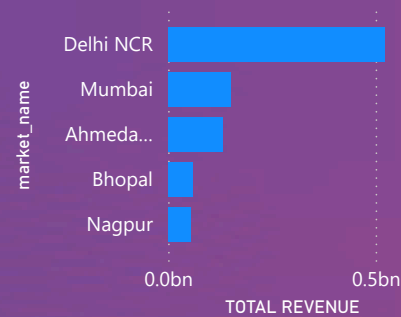
PROFT AND REVEVE BY YEAR



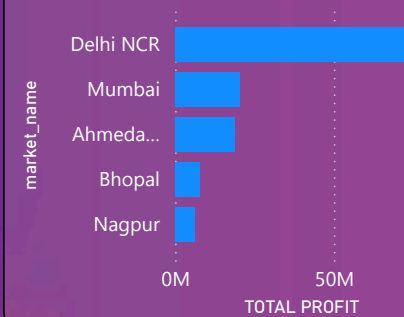
Sales by Market



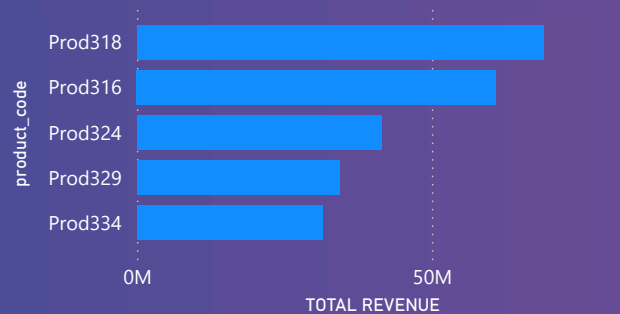
Revenue by Market



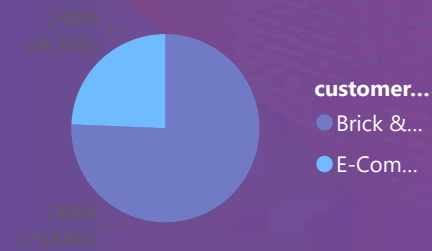
Profit by Market



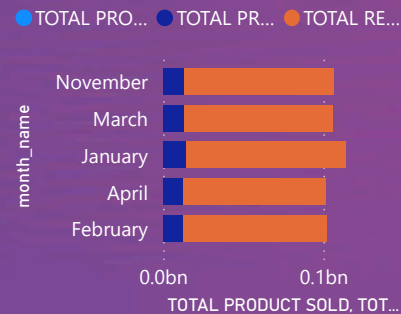
TOTAL REVENUE by product_code




TOTAL REVENUE by customer_type



Profit v/s Revenue



Profit Margin by Market



Ahmedabad

Bengaluru

Bhopal

Bhubaneshwar

Chennai

Delhi NCR

Hyderabad

SALES BY MARKET

