

POWER BI DASHBOARD

Sale Price

7

350

83K

Sum of Sale Price

9.21M

Sum of Discounts

68K

Sum of Manufacturing Price


Sum of Sale Price and Sum of Profit by Segment

30000!

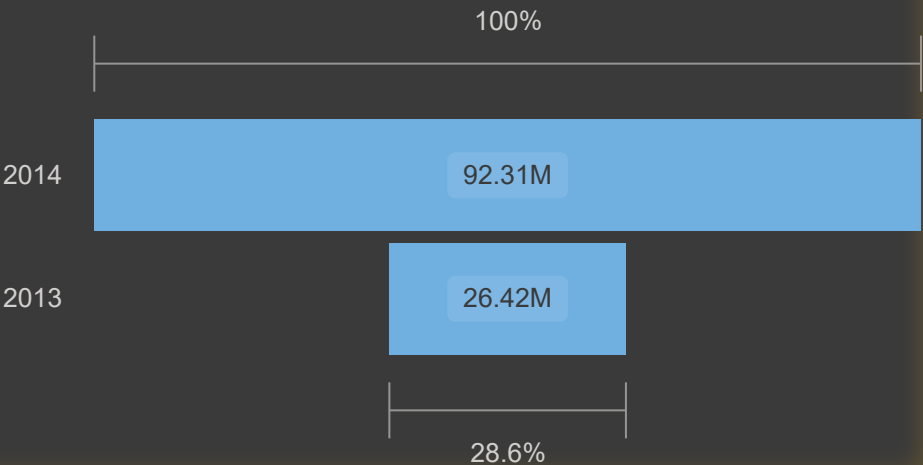
Goal: 4.14M (-99.28%)

Country	Sum of Sales	Sum of Profit
Canada	24,887,654.88	3,529,228.89
France	24,354,172.28	3,781,020.78
Germany	23,505,340.82	3,680,388.82
Mexico	20,949,352.11	2,907,523.11
United States of America	25,029,830.17	2,995,540.66
Total	118,726,350.26	16,893,702.26

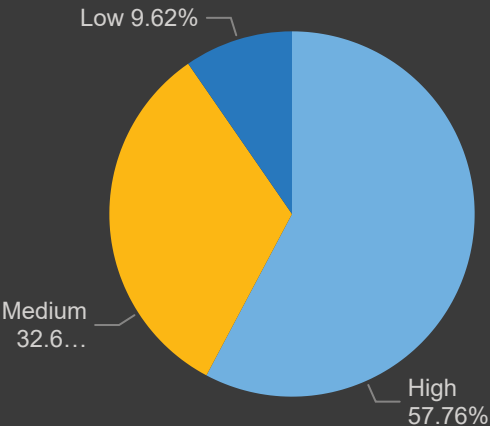
Sum of Sales



Sum of Sales by Year



Sum of Discounts by Discount Band



Discount Band

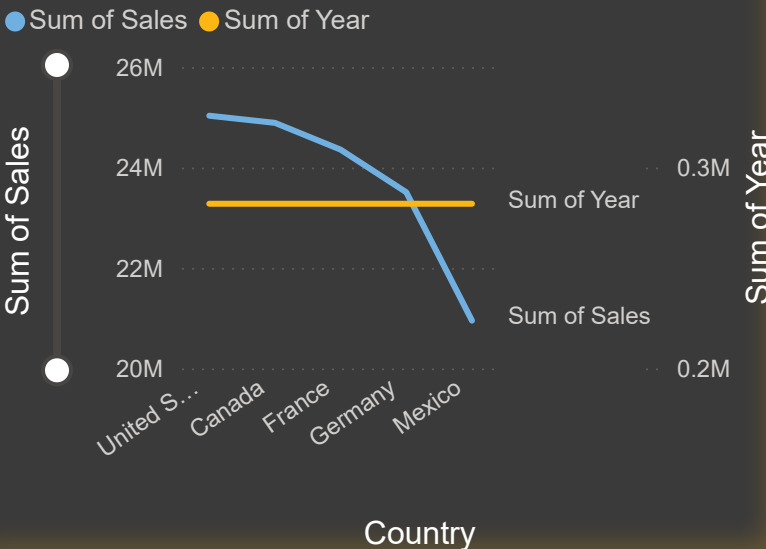
High

Medium

Low

None

Sum of Sales and Sum of Year by Country



Sum of Profit and Sum of Discounts by Product

