

FATEC - São José dos Campos

Projeto Integrador - IACIT - 2ºADS - Time 3

TELAS

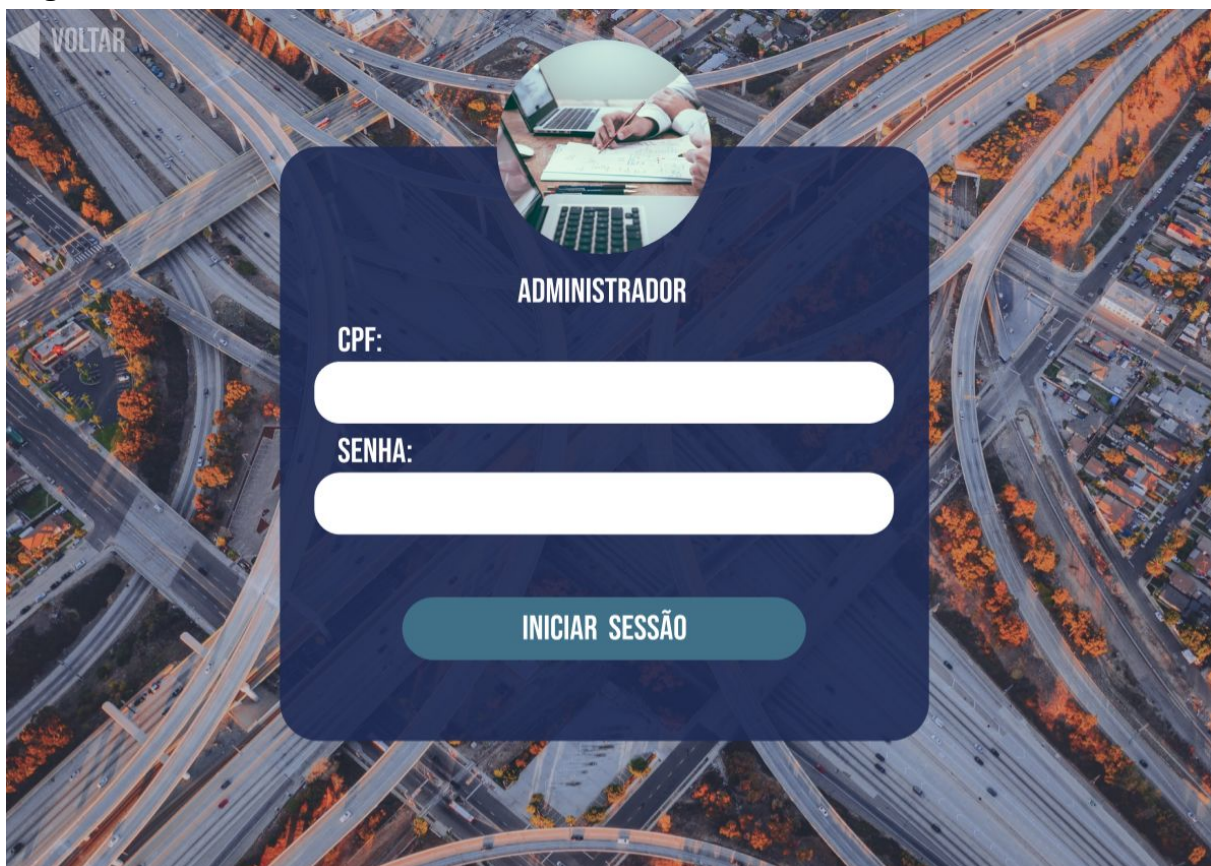
SplashScreen




Tela de Login



Login do Administrador



Login do Motorista



The login screen features a background image of a complex highway interchange. A dark blue semi-transparent card is centered on the screen. In the top-left corner of the card, there is a circular profile picture of a truck on a road, with the word "MOTORISTA" written below it. Below the profile picture, there are two white input fields for "CPF:" and "SENHA:". At the bottom of the card is a teal button labeled "INICIAR SESSÃO". In the top-left corner of the screen, outside the card, is a small white arrow pointing left with the word "VOLTAR" next to it.

VOLTAR

MOTORISTA

CPF:

SENHA:

INICIAR SESSÃO

Tela de ações - Motorista



The actions screen has a background image of a winding road through a hilly landscape. In the top-left corner is the "IACIT" logo. In the top-right corner, the text "MOTORISTA" and "[NOME MOTORISTA]" is displayed next to a circular profile picture of a person. A dark blue semi-transparent card is centered on the screen, containing four circular buttons with corresponding text: "INÍCIO/FIM DE JORNADA", "REFEIÇÃO/DESCANSO", "PARADA", and "EMERGÊNCIA". The "EMERGÊNCIA" button is red, while the others are teal.

IACIT

MOTORISTA
[NOME MOTORISTA]

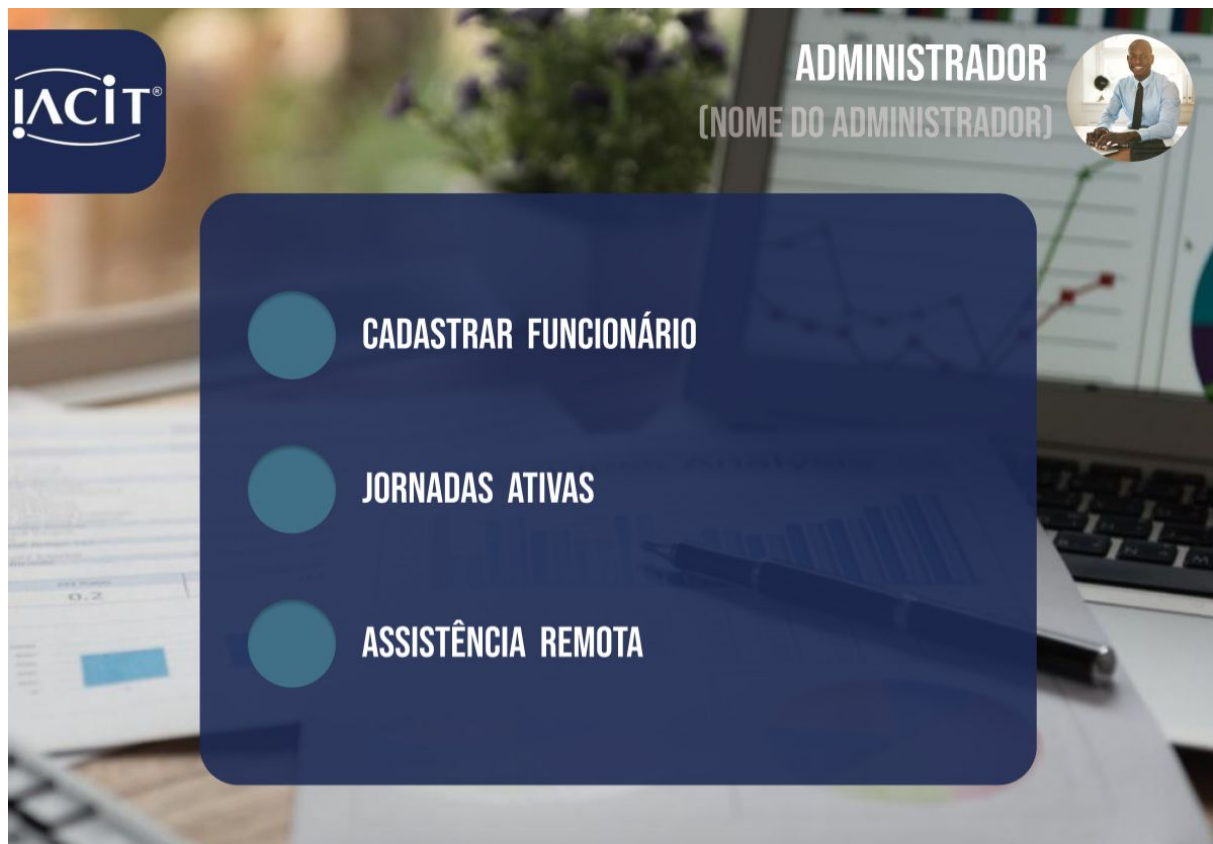
INÍCIO/FIM DE JORNADA

REFEIÇÃO/DESCANSO

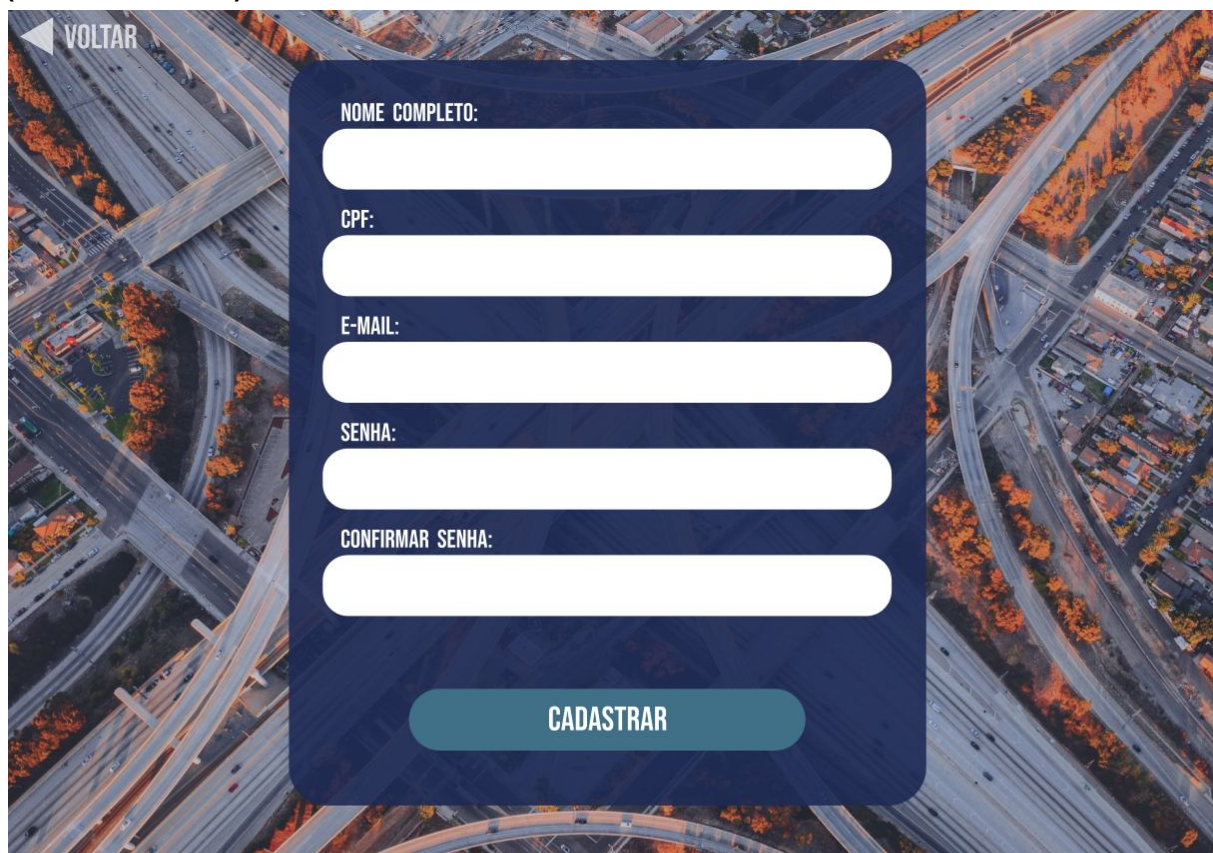
PARADA

EMERGÊNCIA

Tela de Ações - Administrador



(Administrador) Cadastrar Funcionário

A screenshot of the '(Administrador) Cadastrar Funcionário' (Administrator Register Employee) form. The background is an aerial view of a highway interchange with autumn trees. A dark blue rounded rectangle in the center contains the form fields. At the top left of the rectangle is a back arrow and the word 'VOLTAR'. The form fields are: 'NOME COMPLETO:' followed by a white input field; 'CPF:' followed by a white input field; 'E-MAIL:' followed by a white input field; 'SENHA:' followed by a white input field; and 'CONFIRMAR SENHA:' followed by a white input field. At the bottom of the rectangle is a teal button labeled 'CADASTRAR'.

(Administrador) - Controle de Jornadas



(Administrador) Informação da Jornada



(Administrador) Assistência remota

