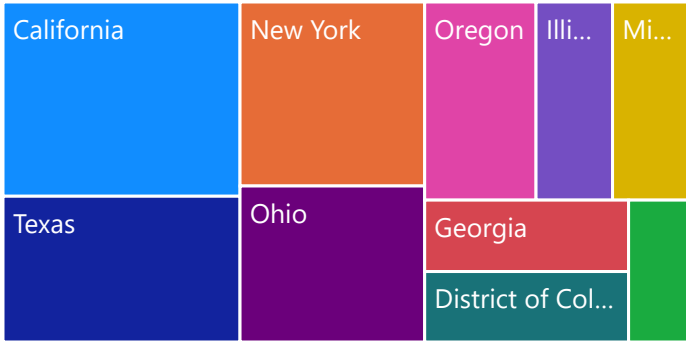
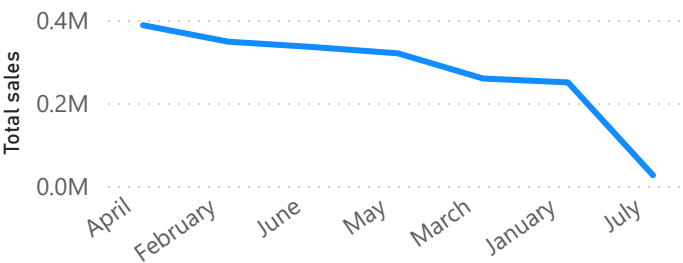


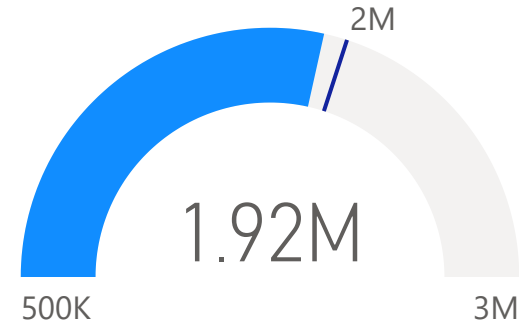
Total profit by State or Province



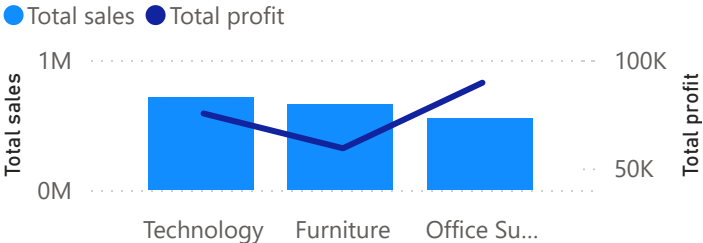
Total sales by Ship month



Total sales, minimum sales, maximum sales and target value

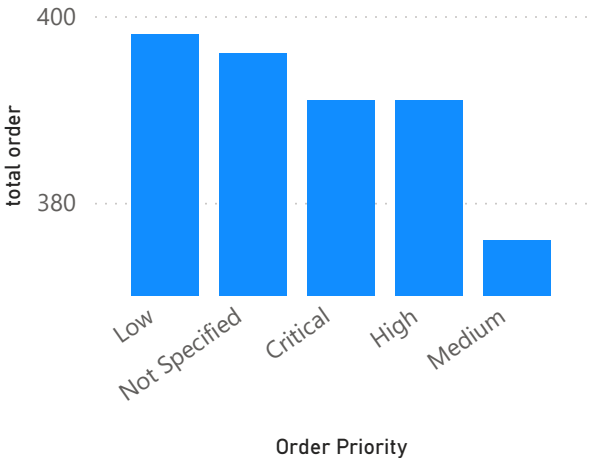


Total sales and Total profit by Product Category

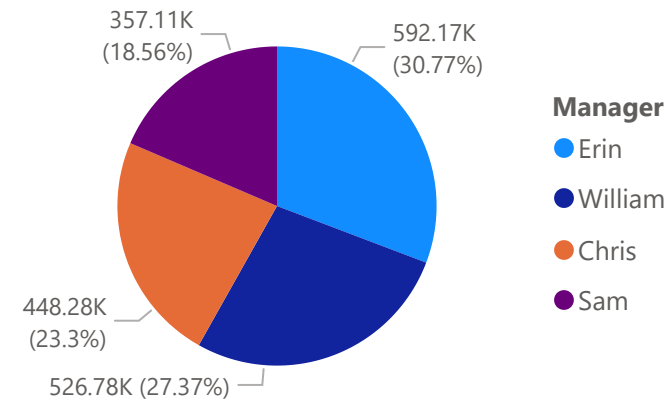


City	Total sales	Total profit
Boston	49,654.82	4,668.20
Chicago	22,958.00	-291.01
Detroit	29,451.26	1,287.21
Los Angeles	154,806.11	7,865.84
Madison	20,974.45	154.40
Miami	19,266.40	3,141.77
New York City	145,010.54	4,928.16
Philadelphia	28,442.95	1,028.73
Seattle	28,127.77	5,187.27
<b>Total</b>	<b>577,948.96</b>	<b>39,947.93</b>

total order by Order Priority



Total sales by Manager



Total profit by Manager

