

Data Professional Survey Breakdown

630

Count of Survey Takers

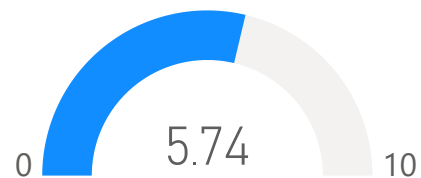
29.87

Average Age of Survey Takers

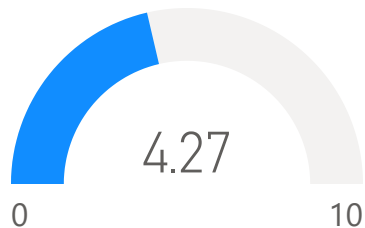
Country of Survey Takers



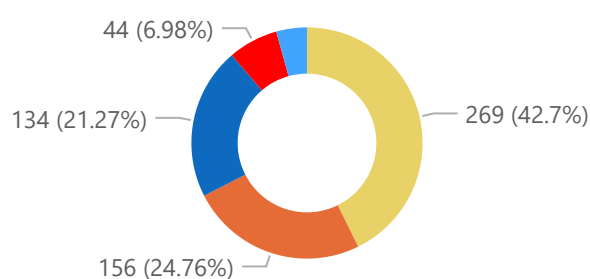
Happiness With Work/Life Balance



Happiness With Salary



Difficulty to Break Into Data

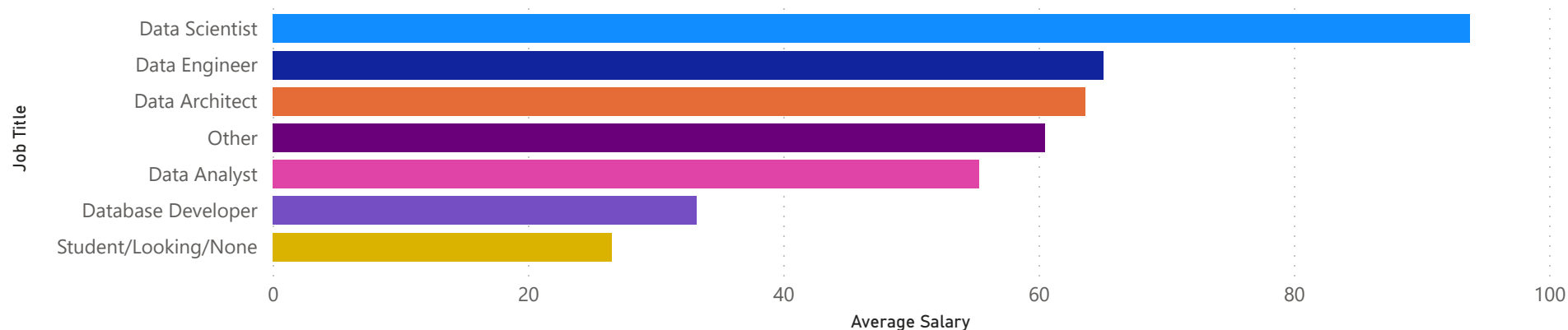


Level of Difficulty

- Neither easy nor difficult
- Difficult
- Easy
- Very Difficult
- Very Easy

Average Salary by Job Title

Job Title: Data Scientist, Data Engineer, Data Architect, Other, Data Analyst, Database Developer, Student/Looking/None



Favorite Programming Language

Job Title: Data Analyst, Data Architect, Data Engineer, Data Scientist, Database Developer, Other, Student/Looking/None

