

\$78,4M

Sum of Profit

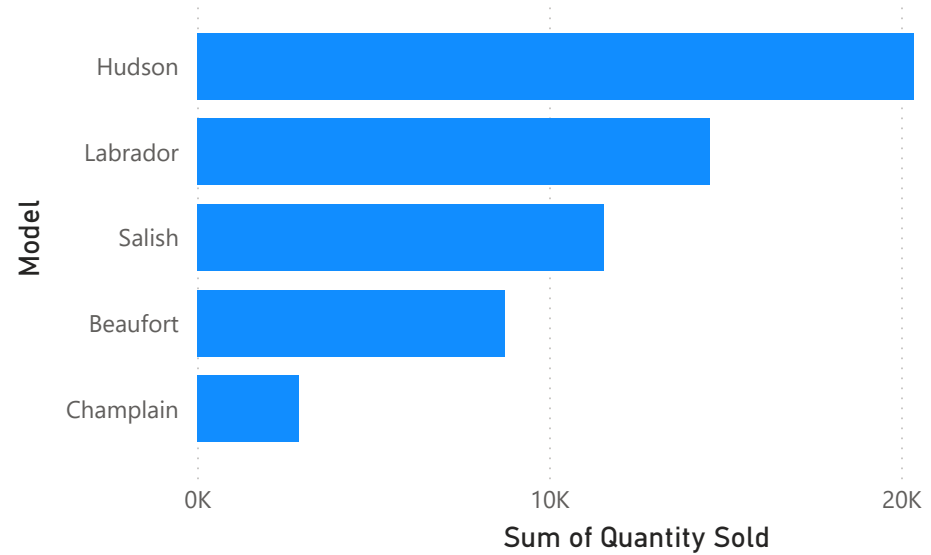
58K

Sum of Quantity Sold

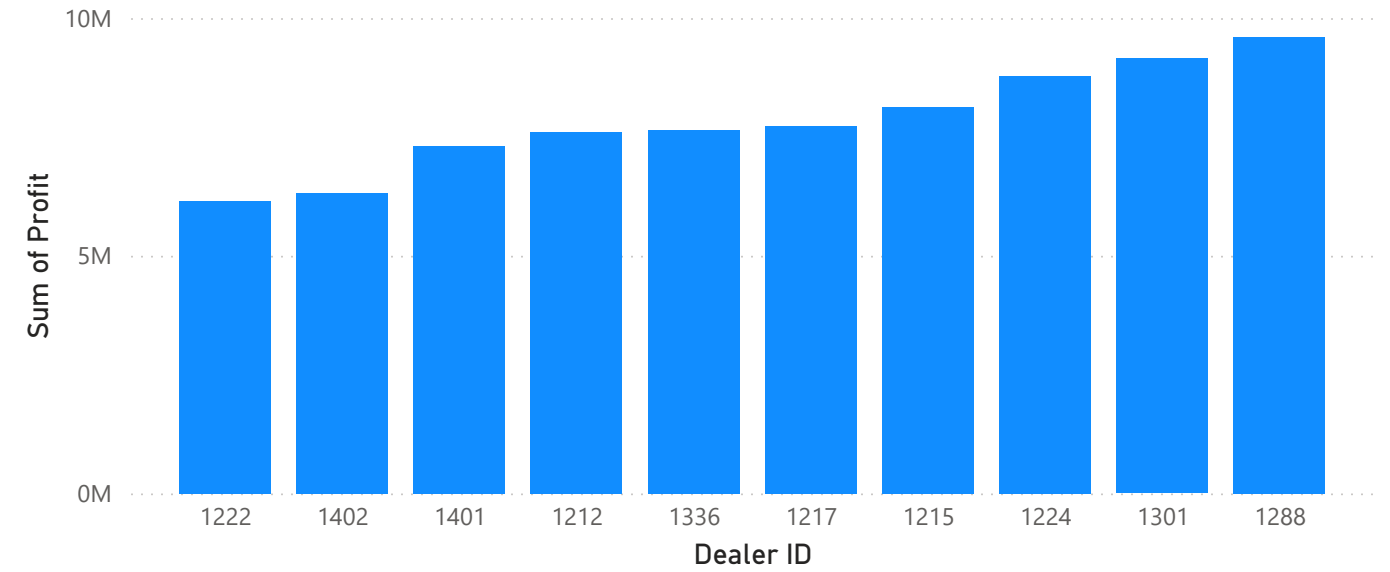
19,37

Average Quantity Sold

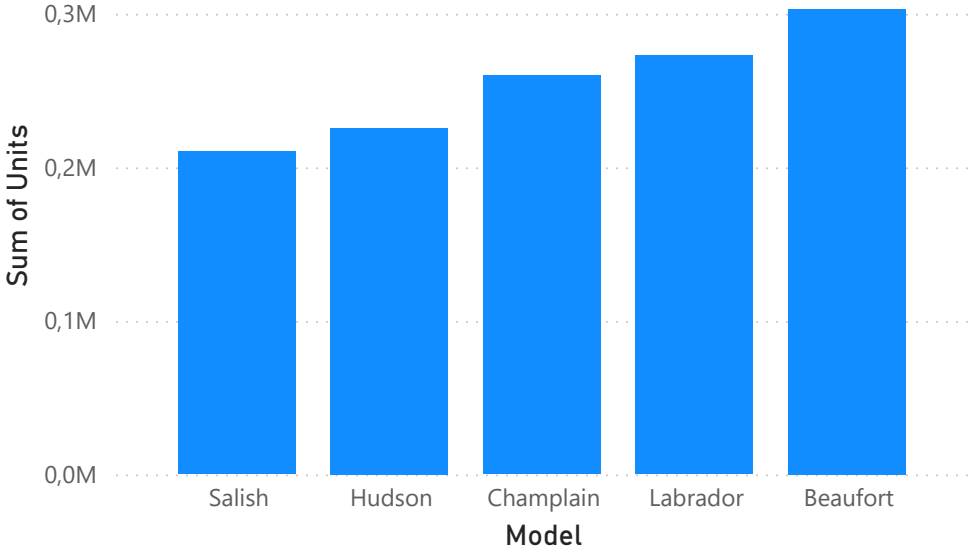
Sum of Quantity Sold by Model




Sum of Profit by Dealer ID



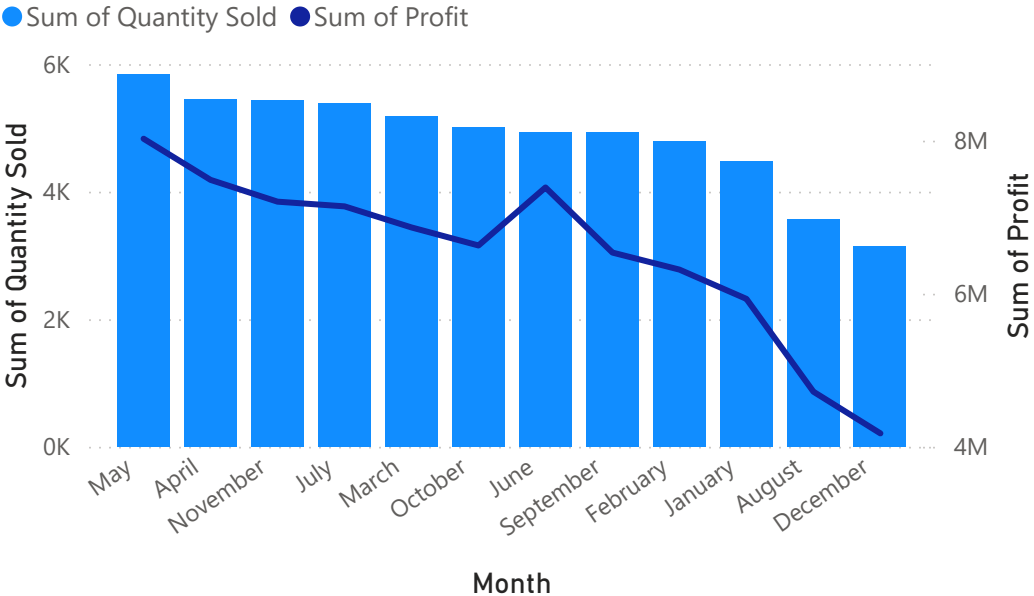
Sum of Units Recalled by Model



CountSentiment by Sentiment



Sum of Quantity Sold and Sum of Profit by Month



Model	Airbag	Brakes	Electrical	Engine	Fuel Supply	Lights And Instruments	Other	Pow
Beaufort	70 422,35	19 875,94	13 874,00	30 884,00	23 186,00	23 892,18	24 394,67	30
Champlain	9 866,00			9 293,00	4 048,00		14 346,00	42
Hudson	52 041,63		5 864,00	26 755,47	8 577,00		34 708,02	14
Labrador	32 595,18		14 556,00	30 106,96	18 356,16	5 610,03		
Salish	29 038,63			3 300,00		27 446,00	3 583,81	32
Total	193 963,80	19 875,94	34 294,00	100 339,43	54 167,16	56 948,21	77 032,50	121