

Total Orders

100

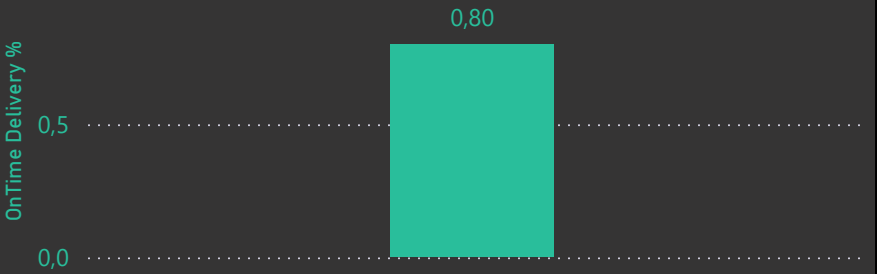
OnTime Delivery %

0,80

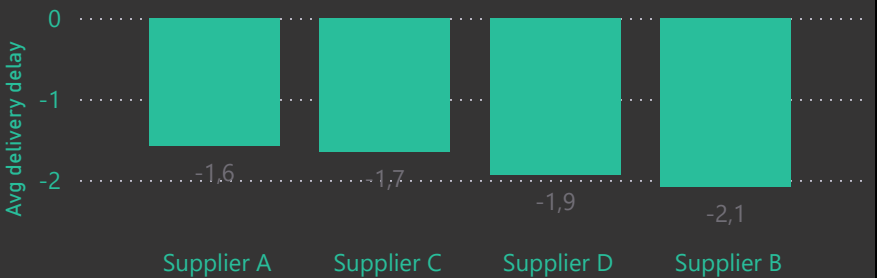
AVG Delivery Delay

- 1,82

OnTime Delivery % by Year-Month



Avg delivery delay by Supplier Name



Supplier Name	Total Orders	OnTime Delivery %	Avg delivery delay
Supplier A	21	0,76	-1,57
Supplier B	24	0,83	-2,08
Supplier C	26	0,77	-1,65
Supplier D	29	0,83	-1,93
Total	100	0,80	-1,82



PO Monitoring

Year - Month

All

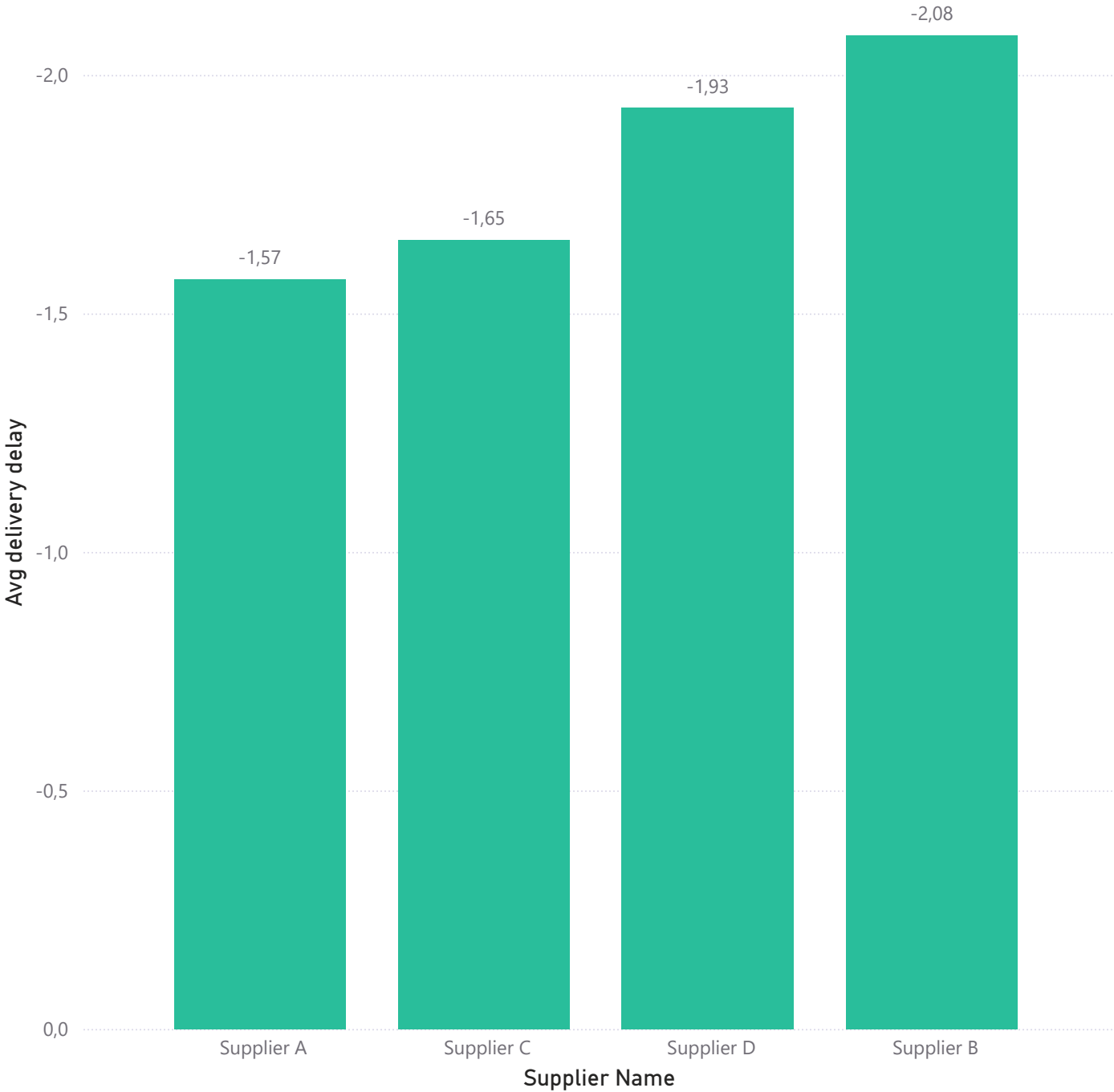
Material

All

Supplier


All

Avg delivery delay by Supplier Name



AVG Delivery Delay

- 1,82

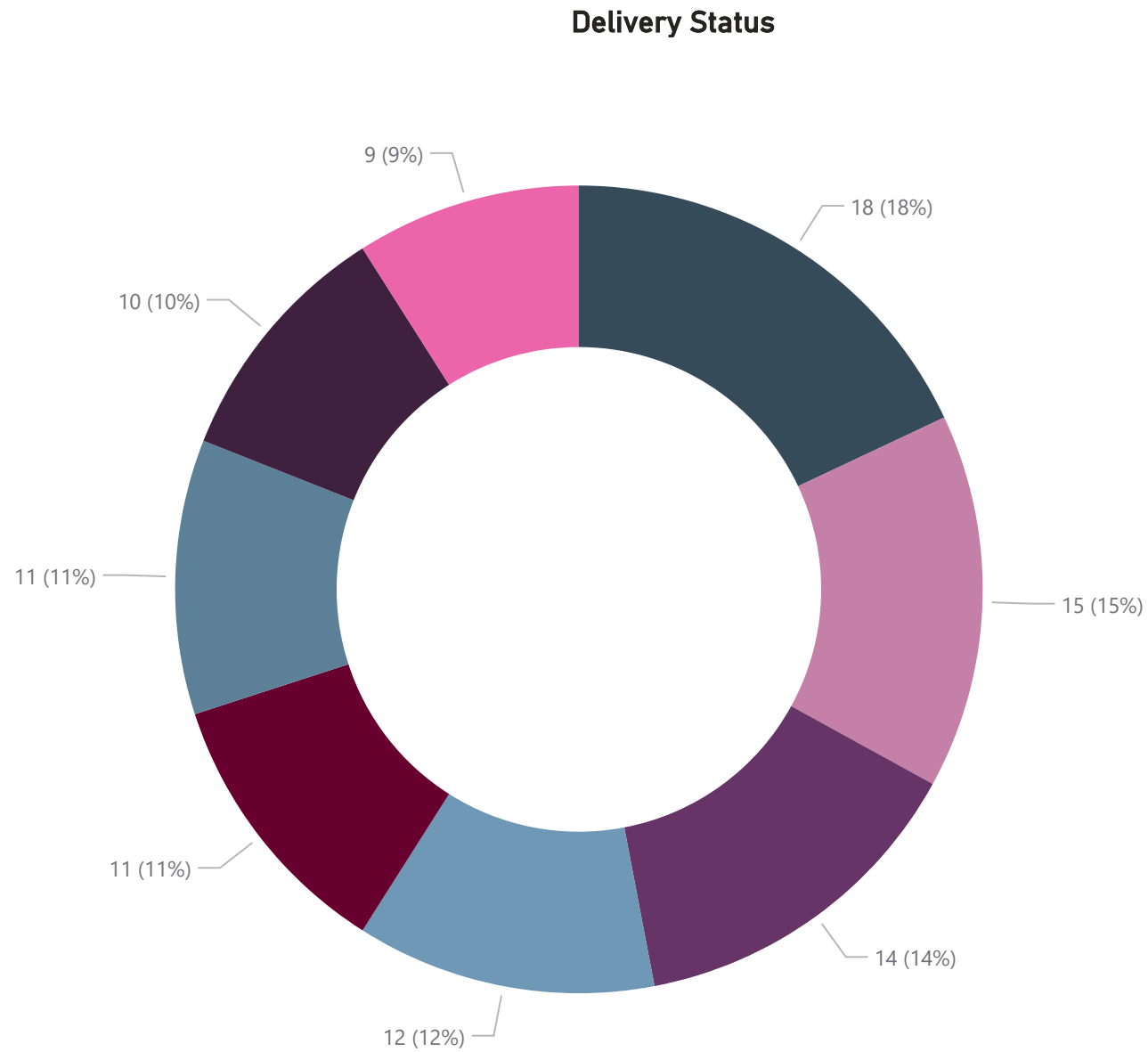


SUPPLY CHAIN
DATA
ANALYTICS &
AUTOMATION

PO Monitoring

Supplier

All



Delivery Delay

- 3
- 5
- 1
- 4
- 2
- 2
- 0
- 1



PO Monitoring

Supplier

All

Orders Details

PO Number	Supplier Name	Material	Delivery date (EN)	GR Date (EN)	Sum of Delivery Delay	Delivery Status
45000113	Supplier D	MAT-300	27-Apr-2025	Saturday,26 April 2025	1	Delayed
45000116	Supplier A	MAT-300	25-Apr-2025	Friday,25 April 2025	0	On Time
45000126	Supplier A	MAT-300	28-Apr-2025	Wednesday,30 April 2025	-2	On Time
45000139	Supplier D	MAT-200	23-May-2025	Saturday,24 May 2025	-1	On Time
45000144	Supplier C	MAT-400	30-Apr-2025	Thursday,1 May 2025	-1	On Time
45000146	Supplier C	MAT-300	13-Apr-2025	Thursday,17 April 2025	-4	On Time
45000149	Supplier B	MAT-400	17-Apr-2025	Friday,18 April 2025	-1	On Time
45000158	Supplier C	MAT-200	02-Apr-2025	Monday,7 April 2025	-5	On Time
45000170	Supplier D	MAT-300	07-Apr-2025	Tuesday,8 April 2025	-1	On Time
45000186	Supplier A	MAT-300	30-May-2025	Wednesday,4 June 2025	-5	On Time
45000210	Supplier C	MAT-400	13-Apr-2025	Wednesday,16 April 2025	-3	On Time
45000246	Supplier D	MAT-400	02-Apr-2025	Sunday,6 April 2025	-4	On Time
45000249	Supplier A	MAT-200	20-May-2025	Sunday,18 May 2025	2	Delayed
45000253	Supplier D	MAT-300	07-May-2025	Sunday,11 May 2025	-4	On Time
45000255	Supplier C	MAT-300	28-Apr-2025	Saturday,26 April 2025	2	Delayed
45000267	Supplier D	MAT-400	28-May-2025	Saturday,31 May 2025	-3	On Time
45000275	Supplier B	MAT-300	10-Apr-2025	Wednesday,9 April 2025	1	Delayed
45000281	Supplier A	MAT-100	30-May-2025	Friday,30 May 2025	0	On Time
45000296	Supplier C	MAT-200	30-Apr-2025	Saturday,3 May 2025	-3	On Time
45000300	Supplier A	MAT-400	27-May-2025	Sunday,1 June 2025	-5	On Time
45000310	Supplier A	MAT-100	26-May-2025	Saturday,24 May 2025	2	Delayed
45000322	Supplier A	MAT-200	18-May-2025	Tuesday,20 May 2025	-2	On Time
45000333	Supplier A	MAT-100	21-May-2025	Friday,23 May 2025	-2	On Time
45000344	Supplier B	MAT-100	30-May-2025	Tuesday,3 June 2025	-4	On Time
45000345	Supplier D	MAT-100	12-Apr-2025	Sunday,13 April 2025	-1	On Time
45000355	Supplier D	MAT-100	22-May-2025	Friday,23 May 2025	0	On Time
Total					-182	



PO Monitoring

PO Number

All

Material

All

Supplier

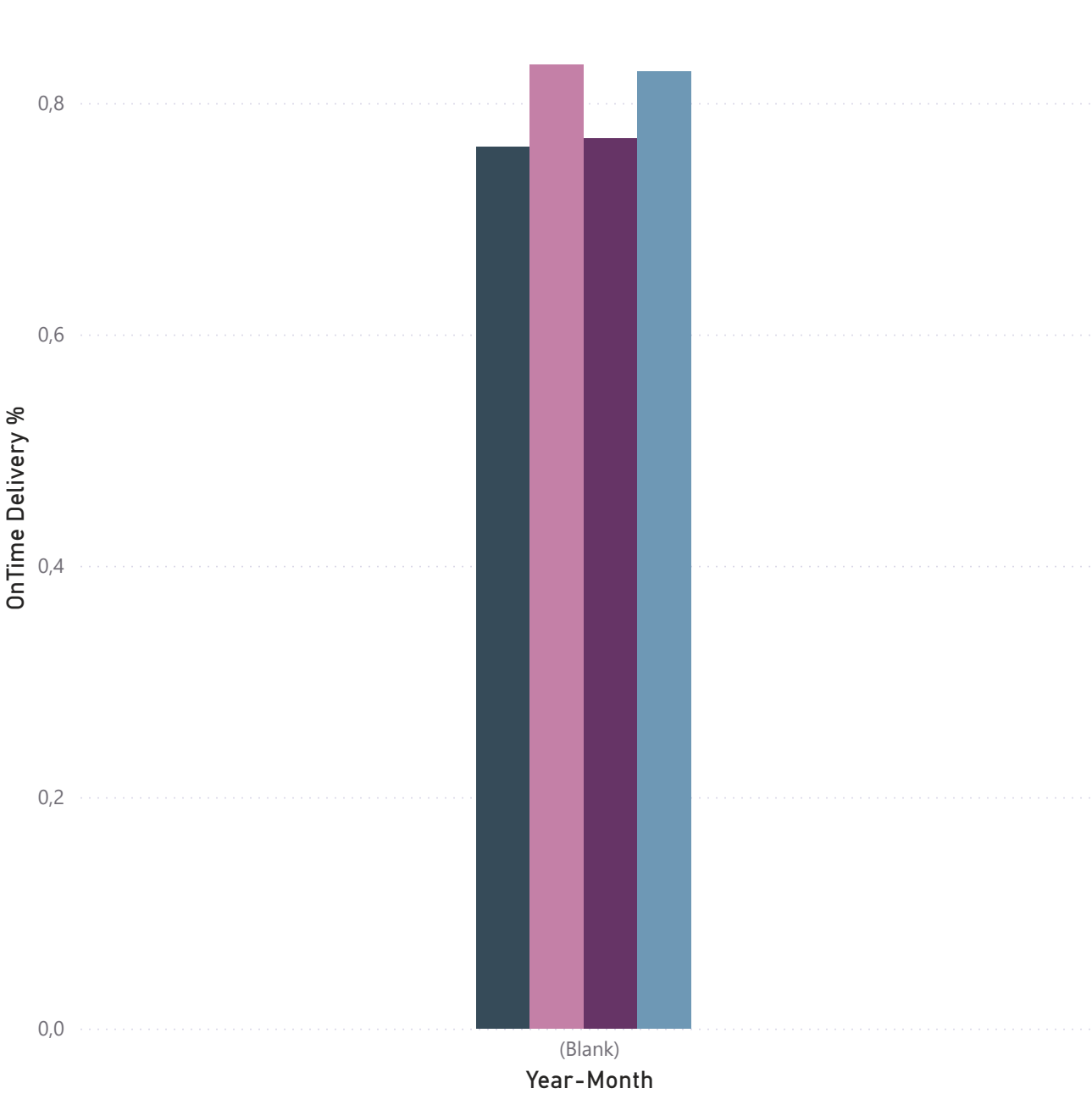
All

Delivery Status

All

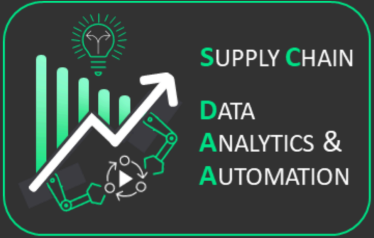
OnTime Delivery % by Year-Month and Supplier Name

Supplier Name ● Supplier A ● Supplier B ● Supplier C ● Supplier D



OnTime Delivery %

0,80



PO Monitoring

Year - Month

All

▼

Material

All

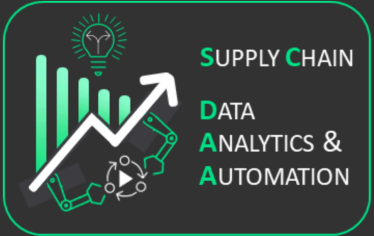
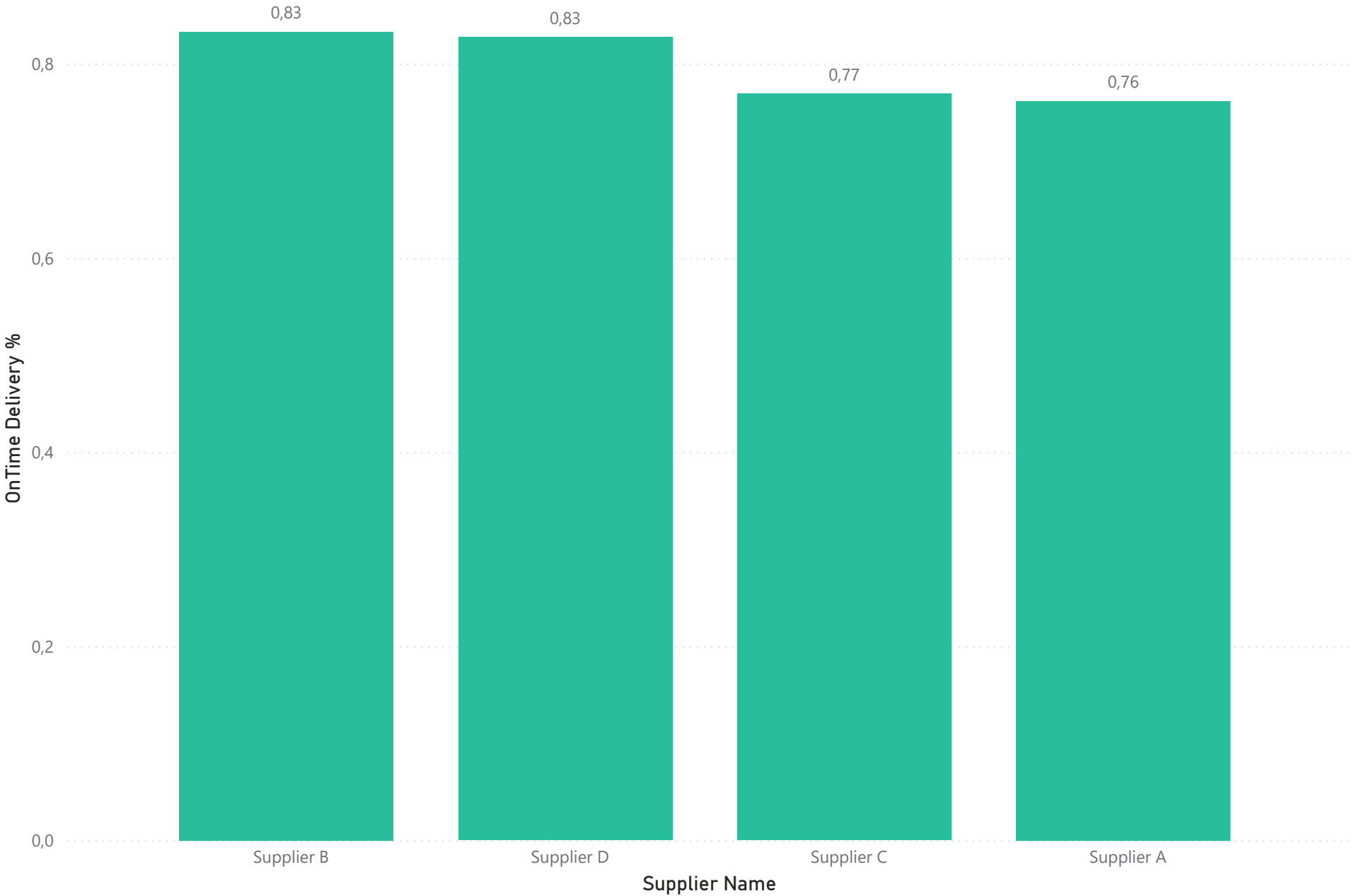
▼

Supplier

All

▼

OnTime Delivery % by Supplier Name



PO Monitoring

Supplier

All

Material

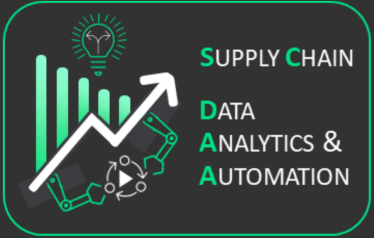
All

Delivery Status

All

Supplier Total Status

Supplier Name	Total Orders	OnTime Delivery %	Avg delivery delay
Supplier A	21	0,76	-1,57
Supplier B	24	0,83	-2,08
Supplier C	26	0,77	-1,65
Supplier D	29	0,83	-1,93
Total	100	0,80	-1,82



PO Monitoring

Year - Month

All

Material

All

Supplier

All

Supplier Performance by Material

Supplier Name	MAT-100	MAT-200	MAT-300	MAT-400	Total
Supplier A	0,00	-1,89	-1,83	-1,67	-1,57
Supplier B	-3,83	-1,00	-1,70	-1,29	-2,08
Supplier C	-1,00	-2,29	-0,40	-2,38	-1,65
Supplier D	-2,40	-2,11	-1,13	-2,29	-1,93
Total	-2,05	-2,04	-1,34	-1,96	-1,82



PO Monitoring

Supplier

All

Material

All

Critical Supplier Map – Delay vs. Order Quantity

Supplier Name ● Supplier A ● Supplier B ● Supplier C ● Supplier D

