

# No CMS. My blog Bare-Bone start

Let's create my own blog from scratch. Or better yet, from step *minus one*.

I'm not going to use any CMS. I'm going to code my blog myself using HTML, CSS, and JavaScript.

**Yerrrr—that's gonna be fun.**

April 10, 2025

[#BLOG](#)

[#DESIG](#)

[#CODE](#)

N

## But why, though?

- They say blogging is part of “advertising yourself” as a developer. So... I guess I'm doing a blog then.
- My goal is to help myself land job opportunities—and maybe this can also double as a portfolio.
- I'm a freelancer, so maybe a potential client might get impressed.
- I kind of like the idea of creating content for the public.
- Coding my own stuff—like this blog—feels interesting and fun.

I'm going to host my blog on Neocities. I'm not a hipster or some old-school tech romantic, but I like the simplicity of it. The free tier only gives me limited space for static files, which means I'll only add tools and resources when I actually decide to use them. One step at a time.

## Picking a Theme

The first thing is to decide on a theme.

Honestly, I'm not super passionate about writing on any specific topic. This blog will probably become a mix of different types of posts. Still, I want to have at least *one* main theme.

I've decided: **“A blog about its own development.”**

That way, I not only get to build the blog itself, but the development *itself* becomes content.

I kill two birds with one codebase.

## About the Use of AI

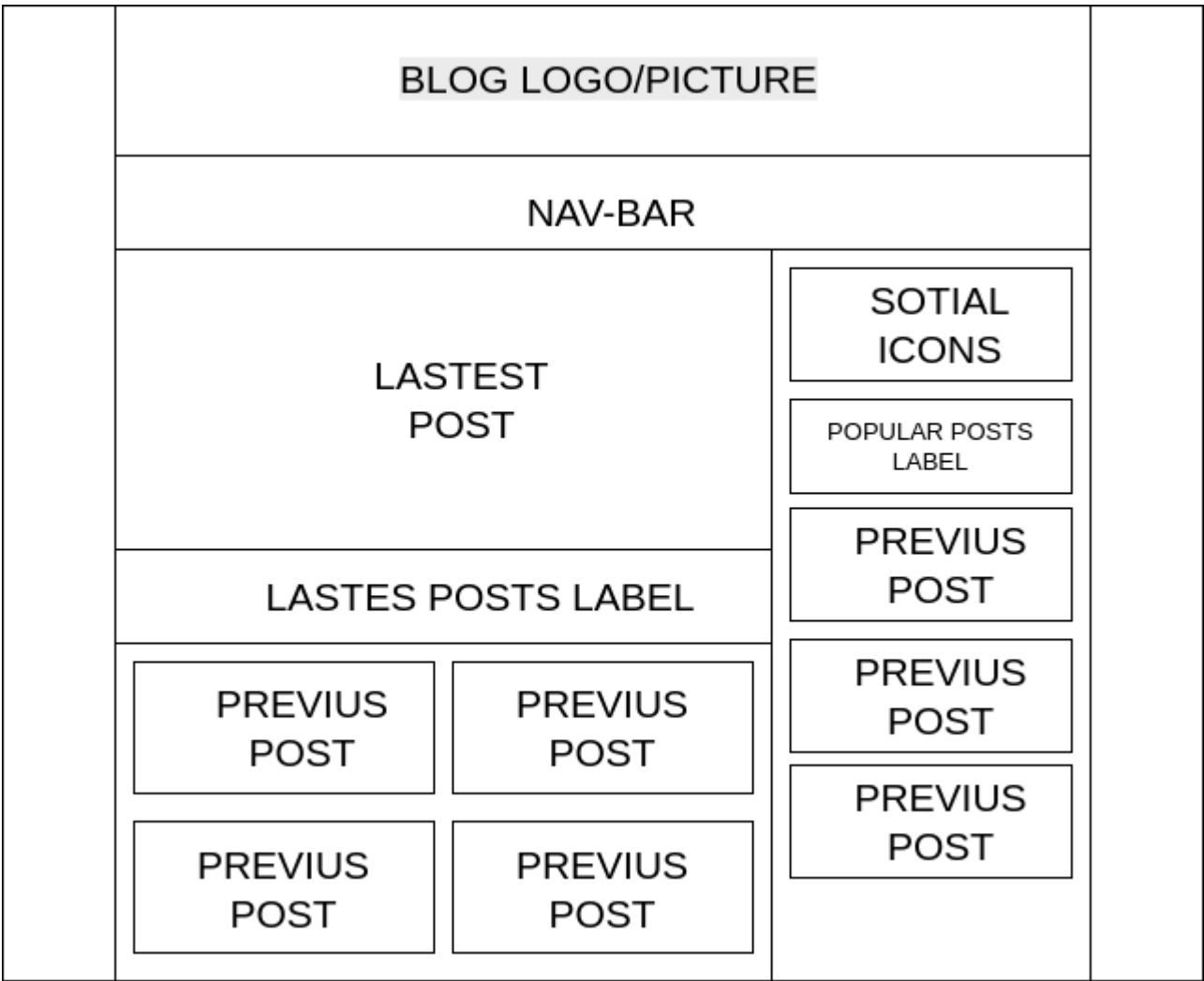
Let's address the AI elephant in the room.

I'm not paying for any premium models like ChatGPT-4 or similar services. Any help from AI will come from free-tier tools. Also, I like to understand what I'm doing—so I'll only ask AI to generate parts of the code I already understand, rather than asking it to do whole tasks. And yes, I'll test everything.

**Don't blindly trust AI—or anything, really.**

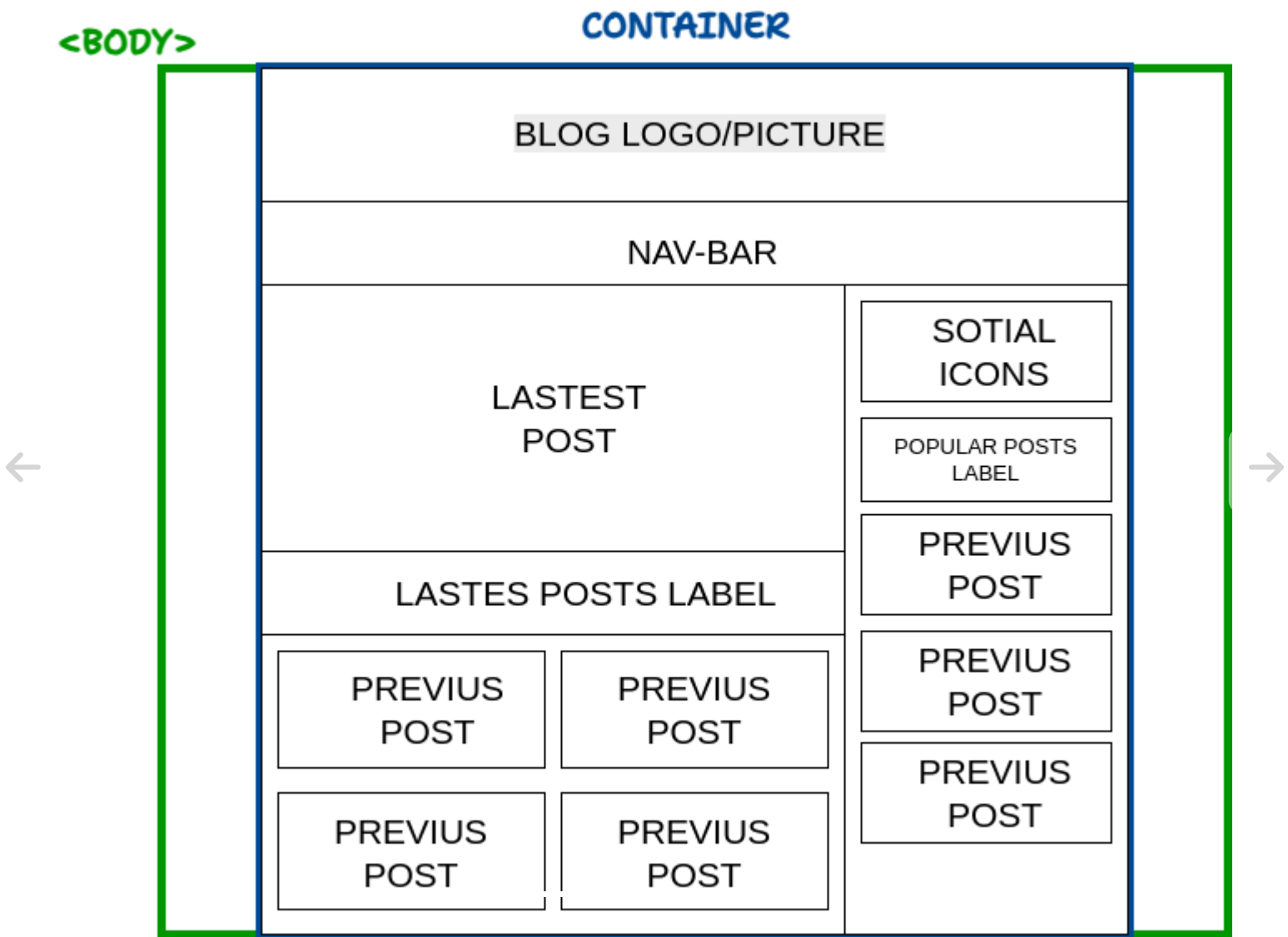
# Deciding on a Layout

After poking around the web for inspiration, I came up with the following layout:

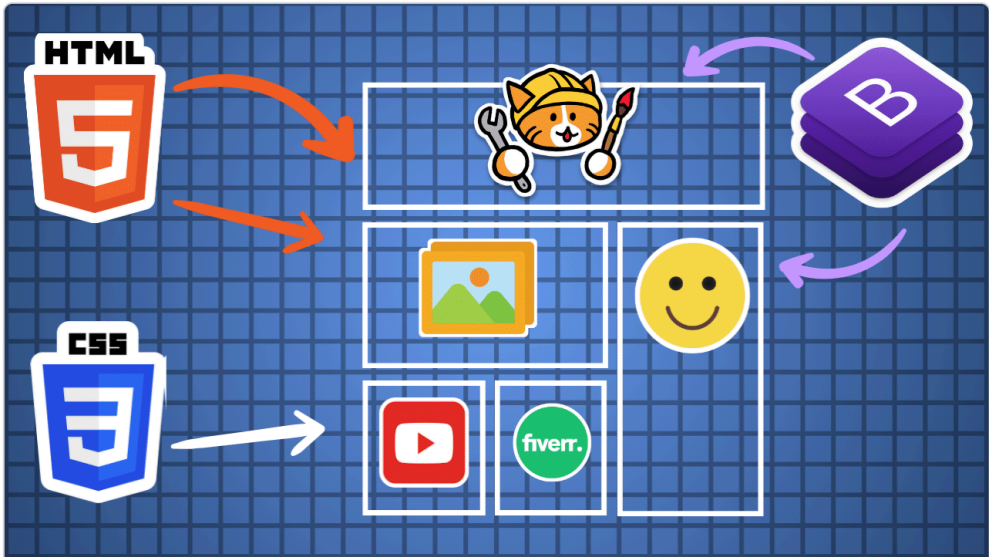


To implement it, I'll use Bootstrap—because it's simple and I know the basics. Full disclosure: I'm not great with CSS.

This next images shows in general how I'm using Bootstrap to build the layout:



Here's what my blog looks like right now:



### No CMS. My blog Bare-Bone start

Let's create my own blog from scratch. Or better yet, from step *minus one*. I'm not going to use any CMS. I'm going to code my blog myself using HTML, CSS, and JavaScript.

April 10, 2025




### Popular Posts

PLACE HOLDER



**Blog Post Title**  
April 10, 2025

PLACE HOLDER



**Blog Post Title**  
April 10, 2025

### Latest Posts

PLACE HOLDER



**Blog Post Title**  
Lorem ipsum dolor sit amet, consectetur adipiscing elit. Pellentesque et lorem bibendum, laoreet ligula ut, mattis erat. Fusce nec volutpat.  
April 10, 2025

PLACE HOLDER



**Blog Post Title**  
Lorem ipsum dolor sit amet, consectetur adipiscing elit. Pellentesque et lorem bibendum, laoreet ligula ut, mattis erat. Fusce nec volutpat.  
April 10, 2025

PLACE HOLDER



**Blog Post Title**  
Lorem ipsum dolor sit amet, consectetur adipiscing elit. Pellentesque et lorem bibendum, laoreet ligula ut, mattis erat. Fusce

PLACE HOLDER



**Blog Post Title**  
Lorem ipsum dolor sit amet, consectetur adipiscing elit. Pellentesque et lorem bibendum, laoreet ligula ut, mattis erat. Fusce

If it doesn't look like that when you're reading this, that means I'm making progress! I'll be using Git and GitHub to version-control everything, so the blog's past won't be lost.

## What's Next?

There's still a lot to do:

- Add a comment section (doesn't exist yet),

- A database to store comments,
- Some way to validate users (maybe email verification),
- A database for blog posts...

And that’s just the *normal* stuff.

I’m also planning to add a bunch of totally unnecessary things that a blog definitely doesn’t need—**just for fun** (and for content, of course):

- Maybe some mini-games,
- Embedded code editors for live testing (you’ll see what I mean),
- Whatever wild ideas come to mind.

**The sky’s the limit.**

Maybe the subtitle of this blog should be:

*“A Place for Over-Engineering.”*

What do you think?

Leave a comment

Name

Your comment...

Post

 **Fulano**

i like your blog

 **Beltrano**

I kinda like it. just a little

 **fafa**

fafafafa