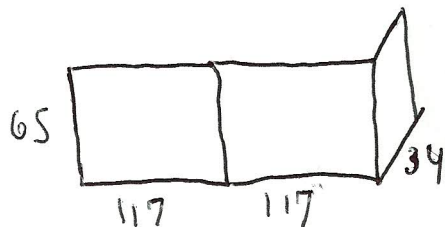
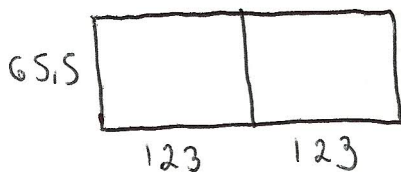


Torre D

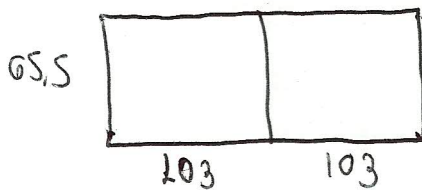
levantamento Vidhoz Saint Tropez



x 4 x 7 (canto)

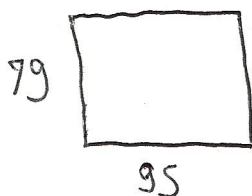


x 2 x 13 (meia)



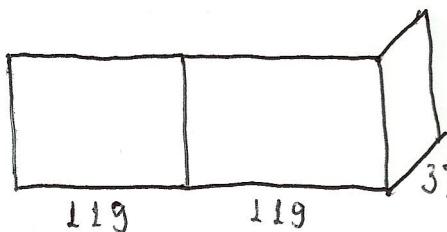
x 4 x 5 (canto)

129 m²



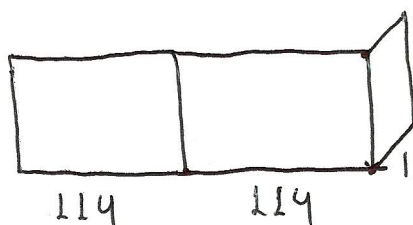
x 16 (terraço)

Torre F



(meia)

x 12 x 4



(canto)

x 12 x 4

163 m²

Torre E = Torre F -
Landar

x 11 x 4

x 11 x 4

150,15 m²