



INDICINO Attrition Dashboard

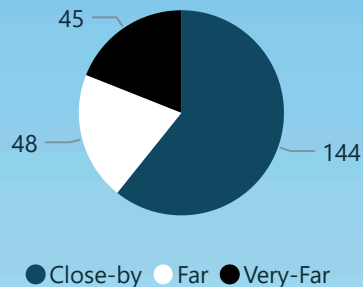
1.47K

Total Employees

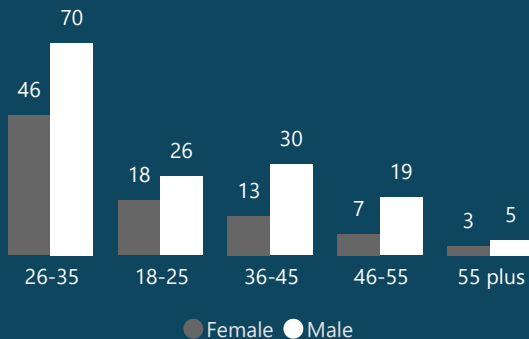
237

Total Attrition


Attrition By Distance to Work



Attrition By Age Group & Gender



Attrition By Working years



Attrition Rate

16%

Attrition by Department



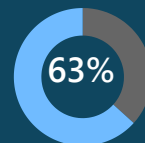
HR



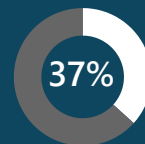
R&D



Sales



Male Attrition
150



Female Attrition
87



INDICINO Attrition Dashboard

1.47K

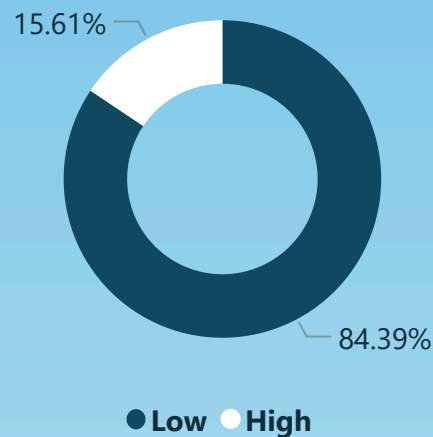
Total Employees

237

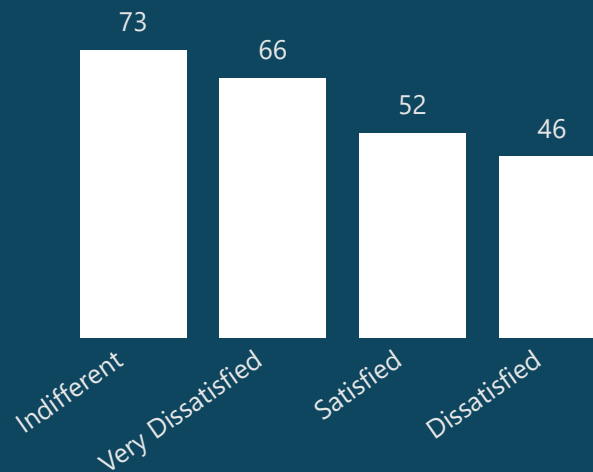
Total Attrition

Attrition Rate
16%

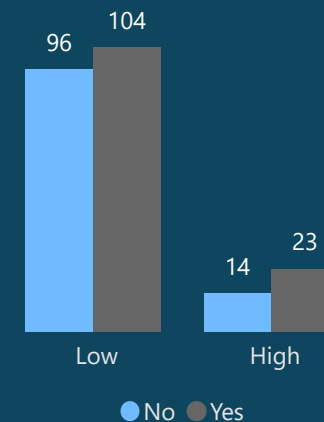
Attrition by Employees Performance



Attrition by Job Satisfaction



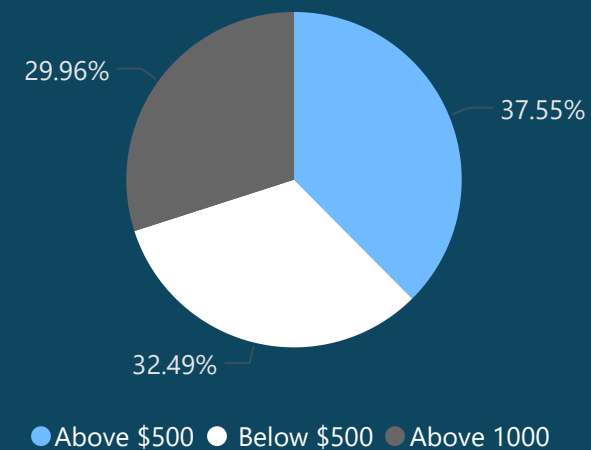
Attrition by Performance & Overtime



Attrition by Yrs with current Manager



Attrition by Employees Daily Rate





INDICINO Attrition Dashboard

Gender

☐ Female

☐ Male

Department

All

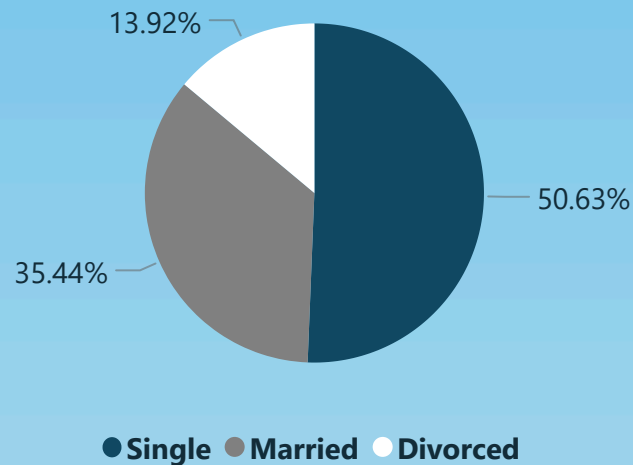
Education-Level

All

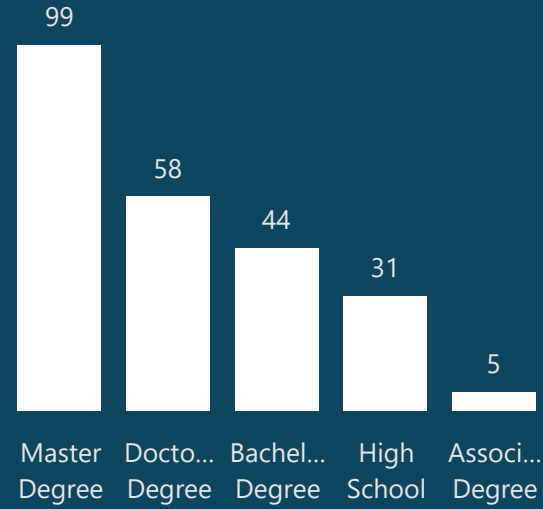
Age Group

All


Total Attrition by Marital Status



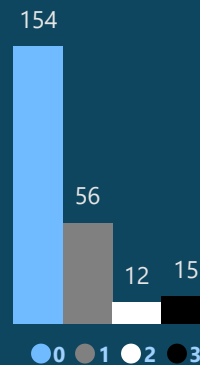
Total Attrition by Education-Level



Total Attrition by Business Travel



Total Attrition by Stock option Level



Job-Level Total Attrition

Job-Level	Total Attrition
Level 1	143
Level 2	52
Level 3	32
Level 4	5
Level 5	5