

property\_name

All

city

All

booking\_platform

All

room\_class

All

Month

All

WN

All

Revenue

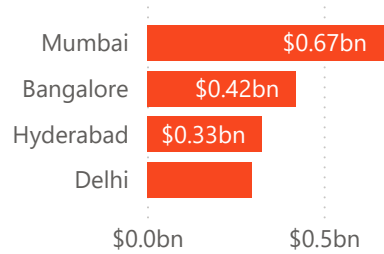
\$1.71bn

Occupancy

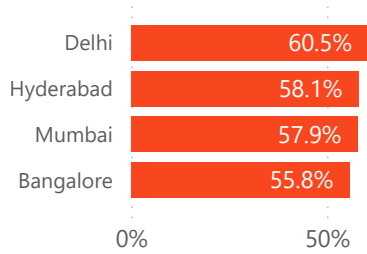
57.9%



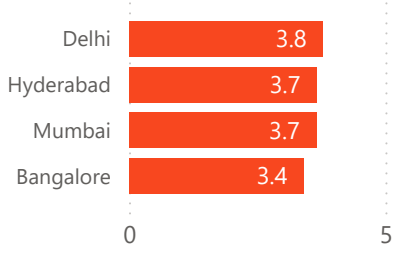
Revenue by city



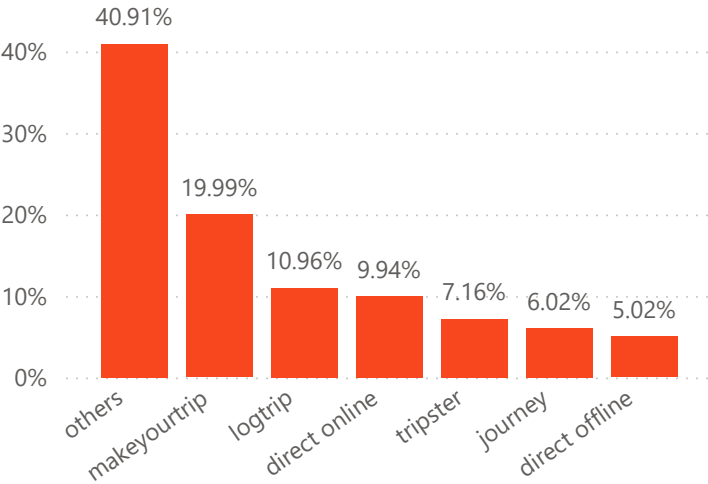
Occupancy % by city



AVG Rating by city

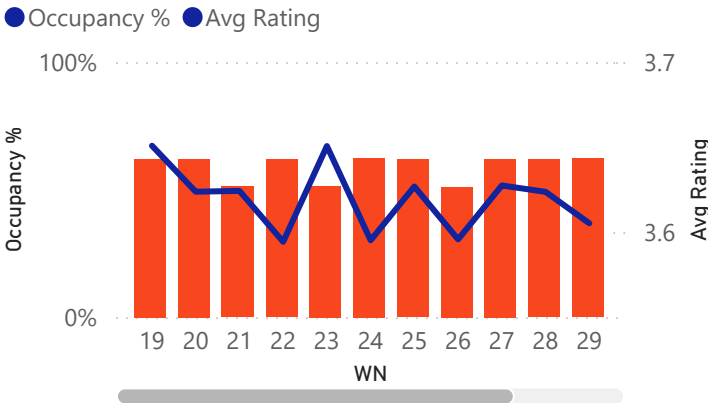


Booking % by platform by booking\_platform



property_id	First city	Revenue	Total Bookings	Occupancy %	Avg Rating	Cancellation %	DBRN	DSRN	DURN	RevPAR	ADR
16559	Mumbai	\$118,448,418	7338	65.9%	4.32	24.61%	80	121	56	10640	16,141.78
17563	Mumbai	\$101,511,080	6337	66.2%	4.29	24.38%	69	104	49	10609	16,018.79
17559	Mumbai	\$93,996,570	6142	66.1%	4.32	24.01%	67	101	47	10116	15,303.90
16563	Delhi	\$89,135,998	7147	66.4%	4.27	25.26%	78	117	54	8281	12,471.81
17560	Mumbai	\$87,996,216	6013	53.1%	3.04	25.06%	65	123	45	7776	14,634.33
19562	Bangalore	\$82,443,540	5812	65.8%	4.28	24.33%	63	96	45	9335	14,185.06
19560	Bangalore	\$81,876,345	5979	65.6%	4.28	26.38%	65	99	45	8989	13,693.99
17558	Mumbai	\$74,730,742	5036	53.7%	3.05	25.66%	55	102	38	7964	14,839.31
17561	Mumbai	\$73,918,312	5183	66.3%	4.30	24.52%	56	85	39	9452	14,261.68

Occupancy % and Avg Rating by WN



property\_name

All

booking\_platform

All

room\_class

All

Month

All

WN

All

Revenue

\$1.71bn

Occupancy %

57.9%

Realisation %

70.1%

ADR

12.70K

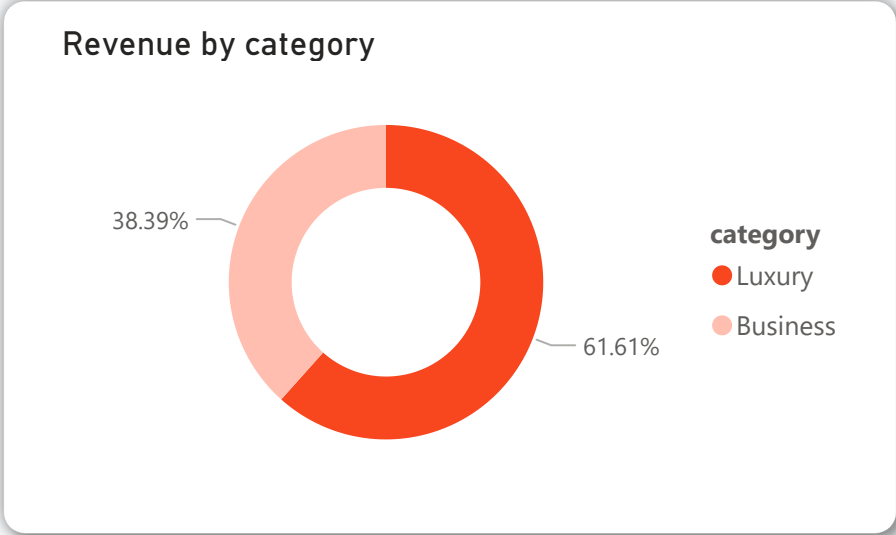
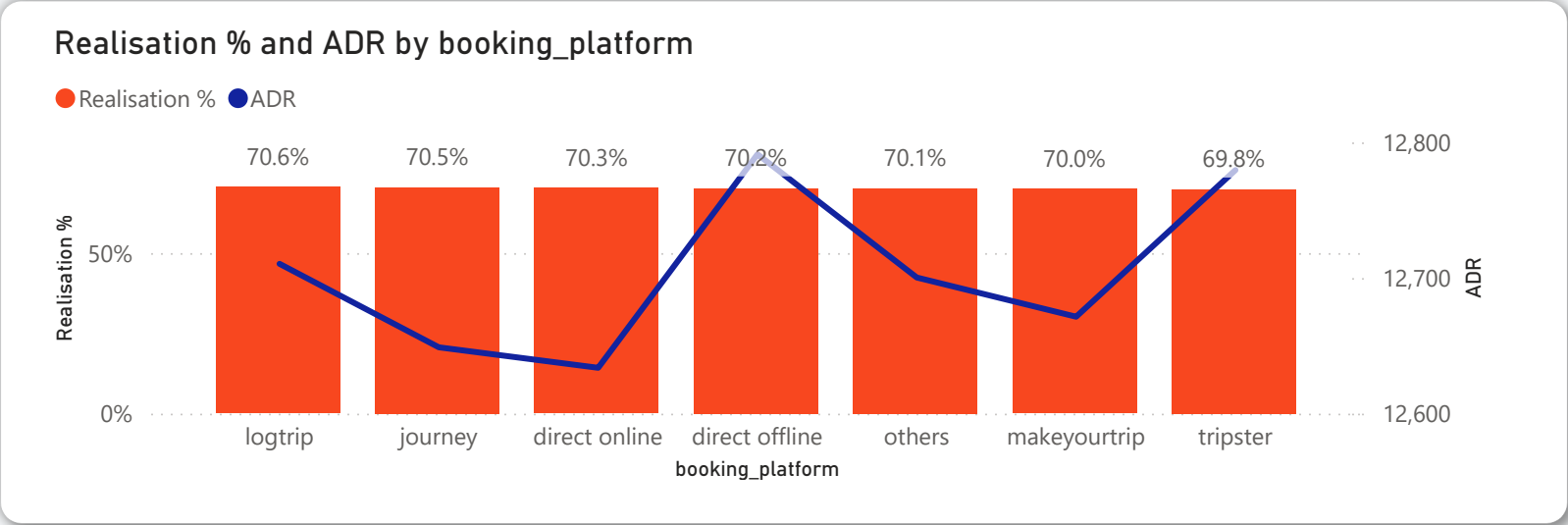
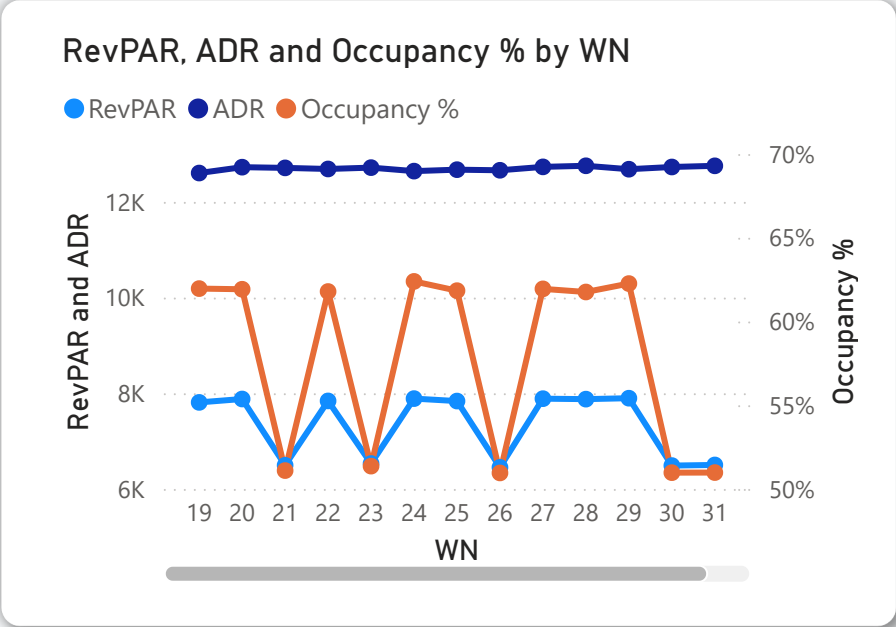
DSRN

2528

RevPAR

7347

day_type	RevPAR	Occupancy %	ADR	Realisation %
Weekday	7101	56.0%	12,683.18	70.0%
Weekend	7972	62.6%	12,725.49	70.6%
Total	7347	57.9%	12,696.12	70.1%



property\_name

All

booking\_platform

All

room\_class

All

Month

All

WN

All

property_id	First city	Revenue	Total Bookings	Occupancy %	Avg Rating	Cancellation %	DBRN	DSRN	DURN	RevPAR
16559	Mumbai	\$118,448,418	7338	65.9%	4.32	24.61%	80	121	56	10640
17563	Mumbai	\$101,511,080	6337	66.2%	4.29	24.38%	69	104	49	10609
17559	Mumbai	\$93,996,570	6142	66.1%	4.32	24.01%	67	101	47	10116
16563	Delhi	\$89,135,998	7147	66.4%	4.27	25.26%	78	117	54	8281
17560	Mumbai	\$87,996,216	6013	53.1%	3.04	25.06%	65	123	45	7776
19562	Bangalore	\$82,443,540	5812	65.8%	4.28	24.33%	63	96	45	9335
19560	Bangalore	\$81,876,345	5979	65.6%	4.28	26.38%	65	99	45	8989
17558	Mumbai	\$74,730,742	5036	53.7%	3.05	25.66%	55	102	38	7964
17561	Mumbai	\$73,918,312	5183	66.3%	4.30	24.52%	56	85	39	9452
19561	Bangalore	\$72,963,360	5736	53.3%	3.08	24.65%	62	117	44	6778
18562	Hyderabad	\$69,255,910	7333	65.9%	4.30	24.70%	80	121	56	6221

