

7

count of products

4K

AVG Sales

10M

Sum of SALES

19

Count of COUNTRY

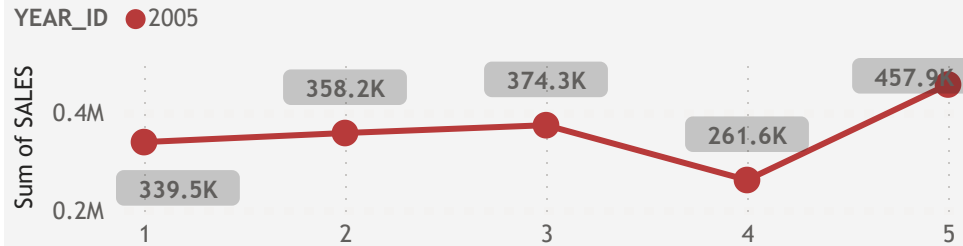
2

% for trains

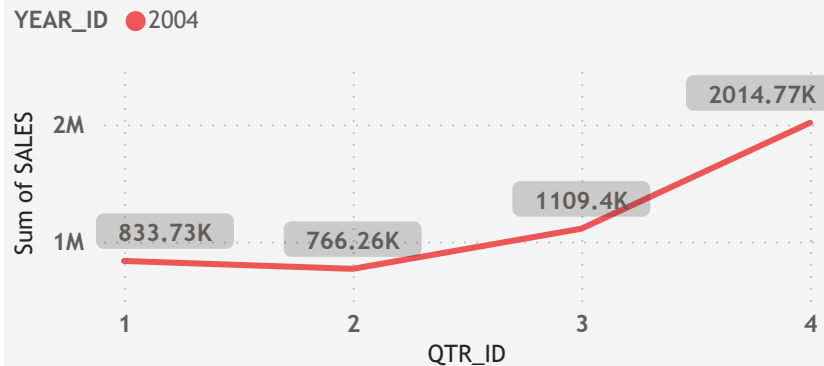
39

% for classic cars

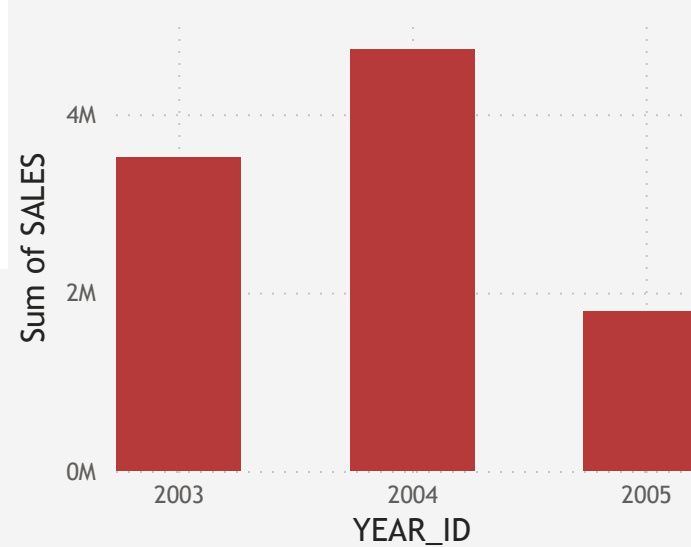
Sum of SALES by MONTH in 2005



SALES by QTR_ID 2004

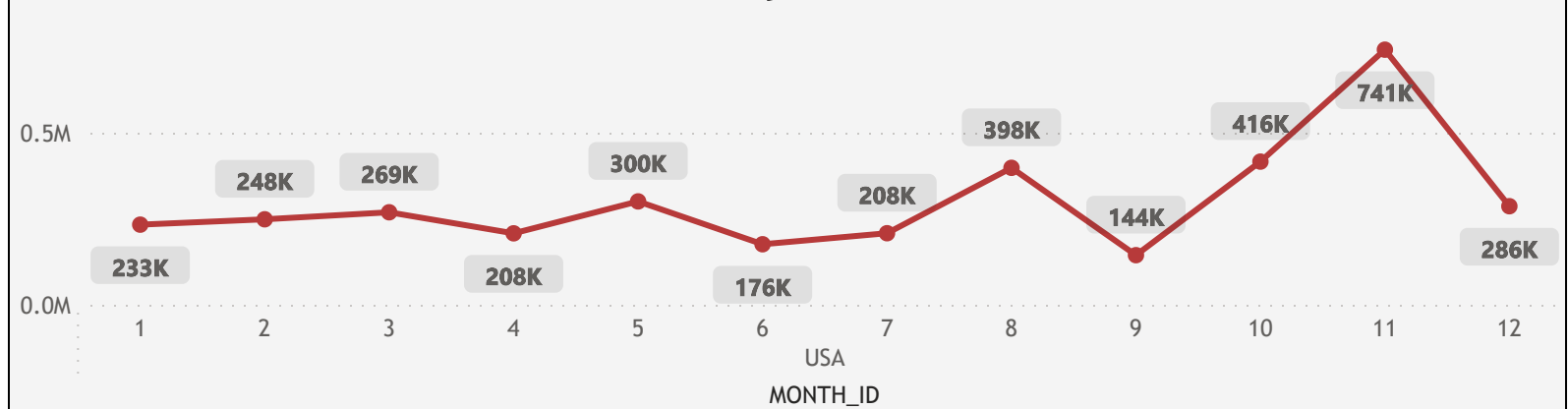


Sum of SALES by YEAR_ID

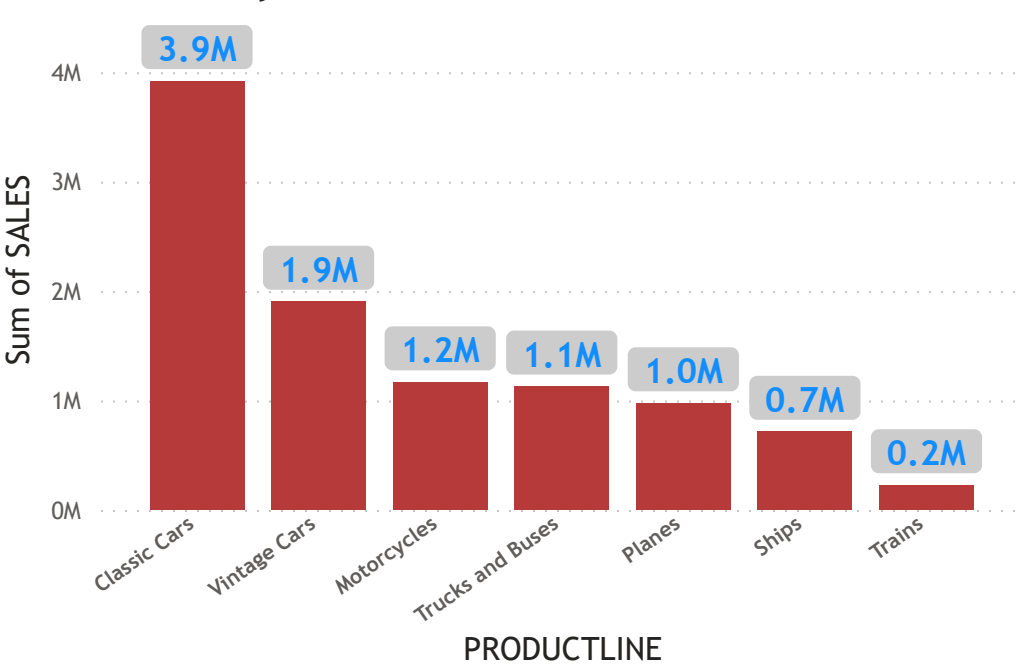


PreviousYearSales	Sum of SALES	Year	Month
316,577.42	339,543.42	2005	January
311,419.53	358,186.18	2005	February
205,733.73	374,262.76	2005	March
206,148.12	261,633.29	2005	April
273,438.39	457,861.06	2005	May
286,674.22		2005	June
327,144.09		2005	July
461,501.27		2005	August
320,750.91		2005	September
552,924.25		2005	October
1,089,048.01		2005	November
372,802.66		2005	December
4,724,162.60	1,791,486.71		

Sum of SALES by monthes In USA



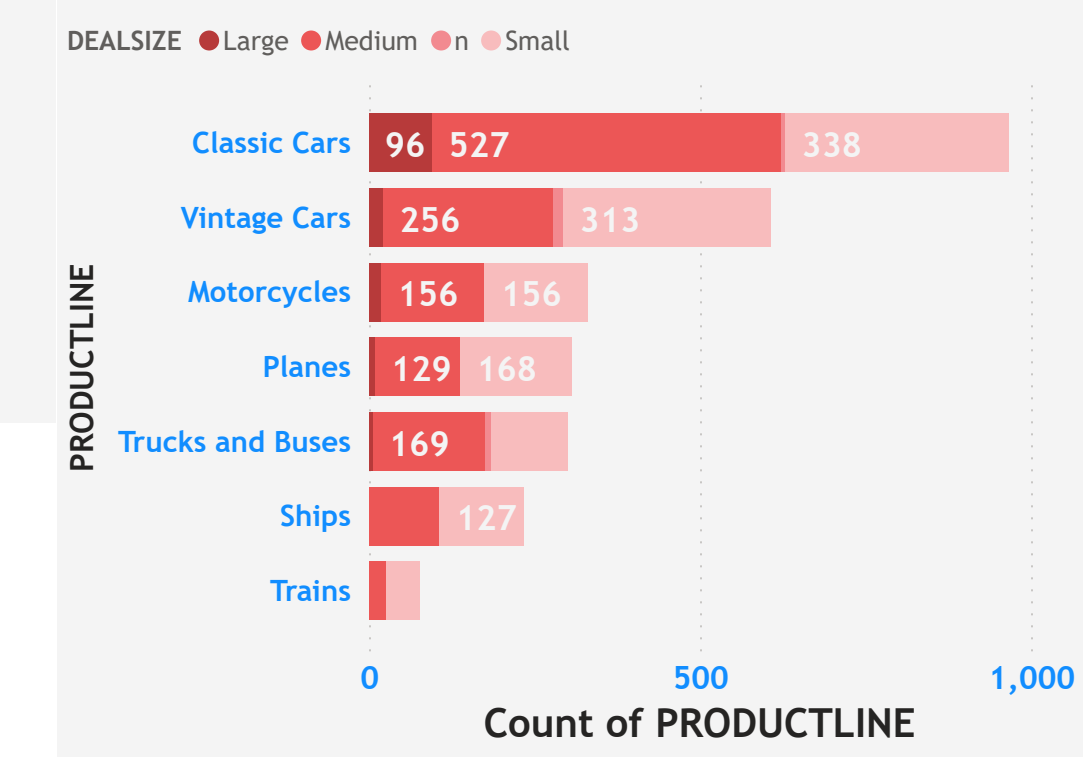
Sum of SALES by PRODUCTLINE



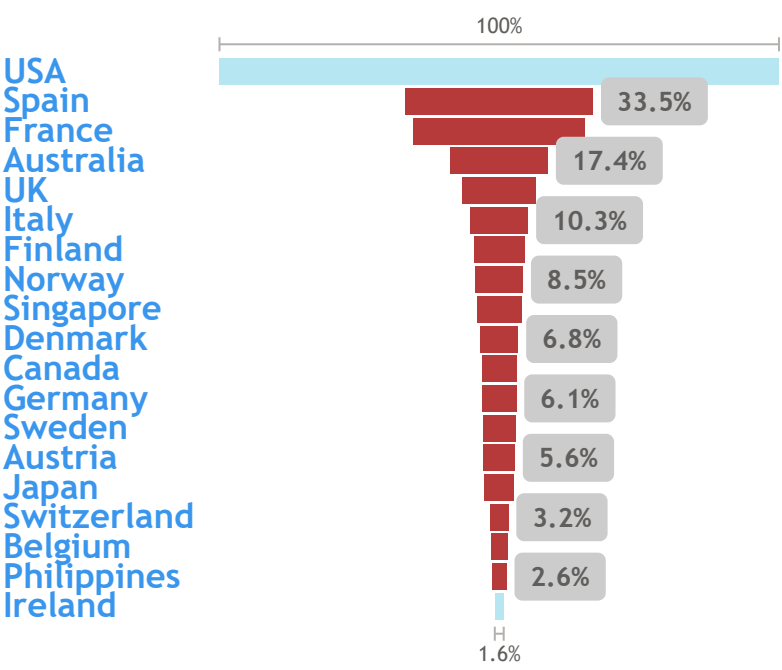
PRODUCTLINE

- Classic Cars
- Motorcycles
- Planes
- Ships
- Trains
- Trucks and Buses
- Vintage Cars

Count of PRODUCTLINE by PRODUCTLINE and DEALSIZE



Sum of SALES by COUNTRY



PRODUCTLINE	Australia	Austria	Belgium	Canada	Denmark	Finland
Classic Cars	193,085.54	101,459.47	20,136.96	61,623.22	157,182.48	
Vintage Cars	189,555.32	27,197.48	41,925.60	40,512.79	21,105.81	
Motorcycles	89,968.76	26,047.66		4,177.49		
Trucks and Buses	77,318.50	20,472.75		51,945.98	9,588.82	
Planes	74,853.87	17,860.44	5,624.79	25,510.07	7,586.45	
Ships	4,159.76	9,024.73	31,708.01	40,309.01	38,697.26	
Trains	1,681.35		9,017.26		11,476.33	
Total	630,623.10	202,062.53	108,412.62	224,078.56	245,637.15	3