



Overall



Vehicle Type



Revenue



Cancellation



Ratings

DATE

☐ 26 July 2024

☐ 27 July 2024

☐ 28 July 2024

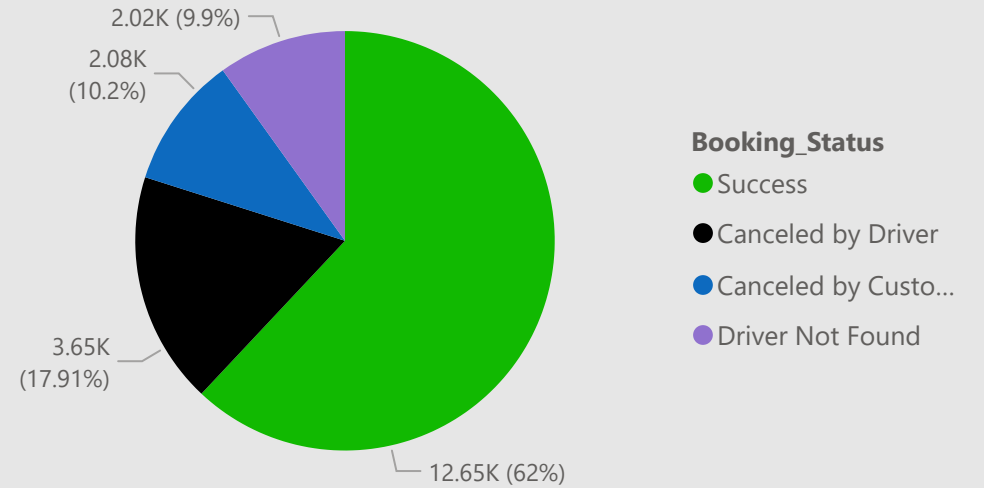
TOTAL BOOKINGS

20407

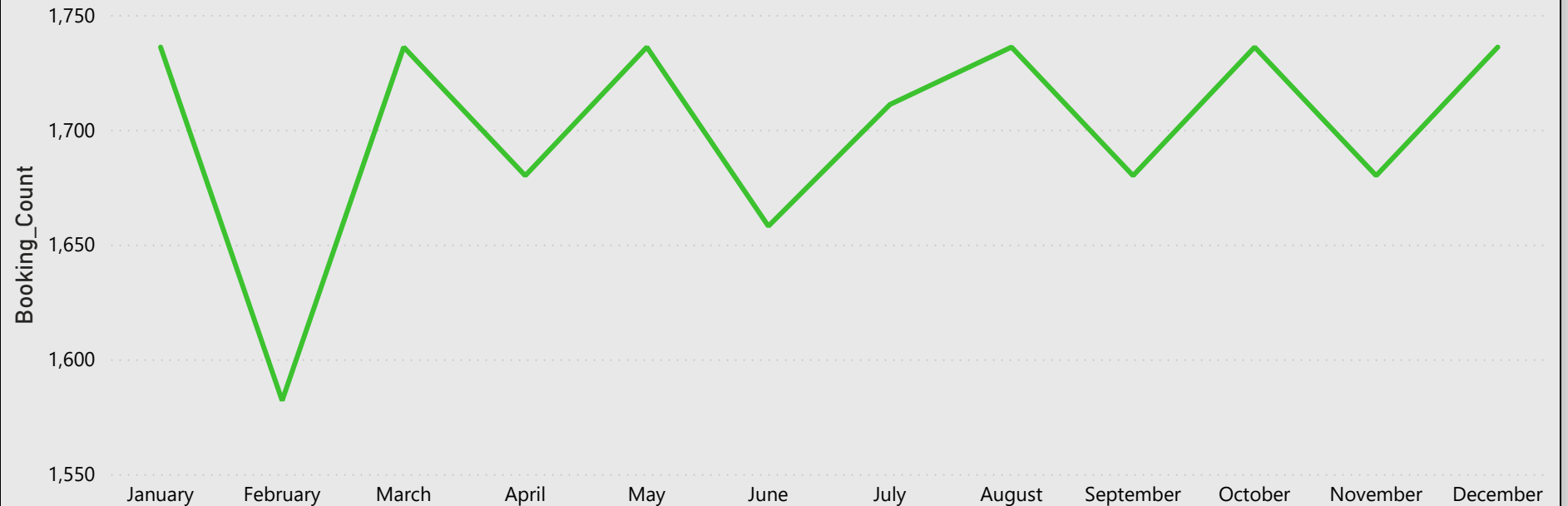
TOTAL BOOKING VALUE

7M

Ride Volume Over Time



Ride Volume Over Time





Overall



Vehicle Type



Revenue



Cancellation



Ratings

DATE

☐ 26 July 2024

Vehicle Type	Total Booking Value	Success Booking Value	Avg. Distance Travelled	Total Distance Travelled
 Prime Sedan	1665K	1057K	0.02K	45K
 Prime SUV	1577K	962K	0.03K	45K
 Prime Plus	1544K	935K	0.02K	41K
 Mini	1574K	974K	25.02	45K
 Auto	1586K	993K	10.00	18K
 Bike	1584K	985K	25.70	48K
 E-Bike	1618K	995K	25.16	47K



Overall



Vehicle Type



Revenue

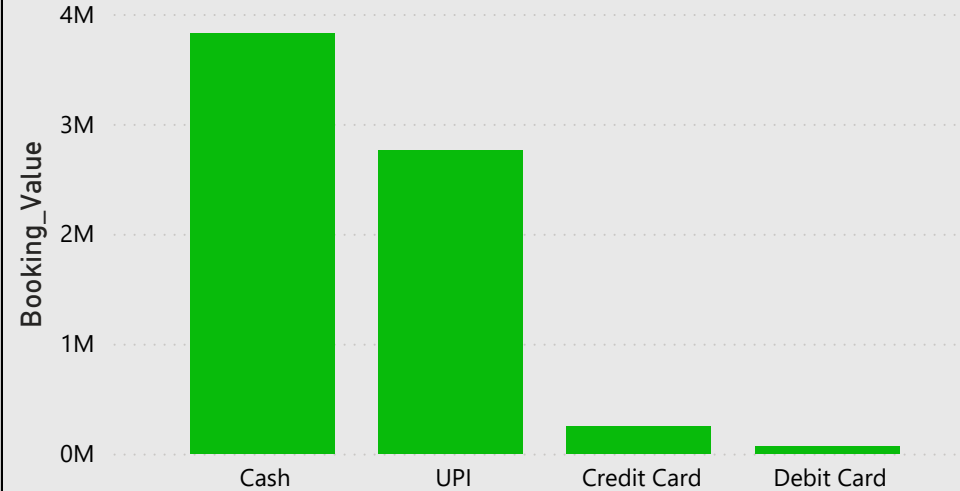


Cancellation



Ratings

Revenue by Payment_Method



DATE

☐ 26 July 2024

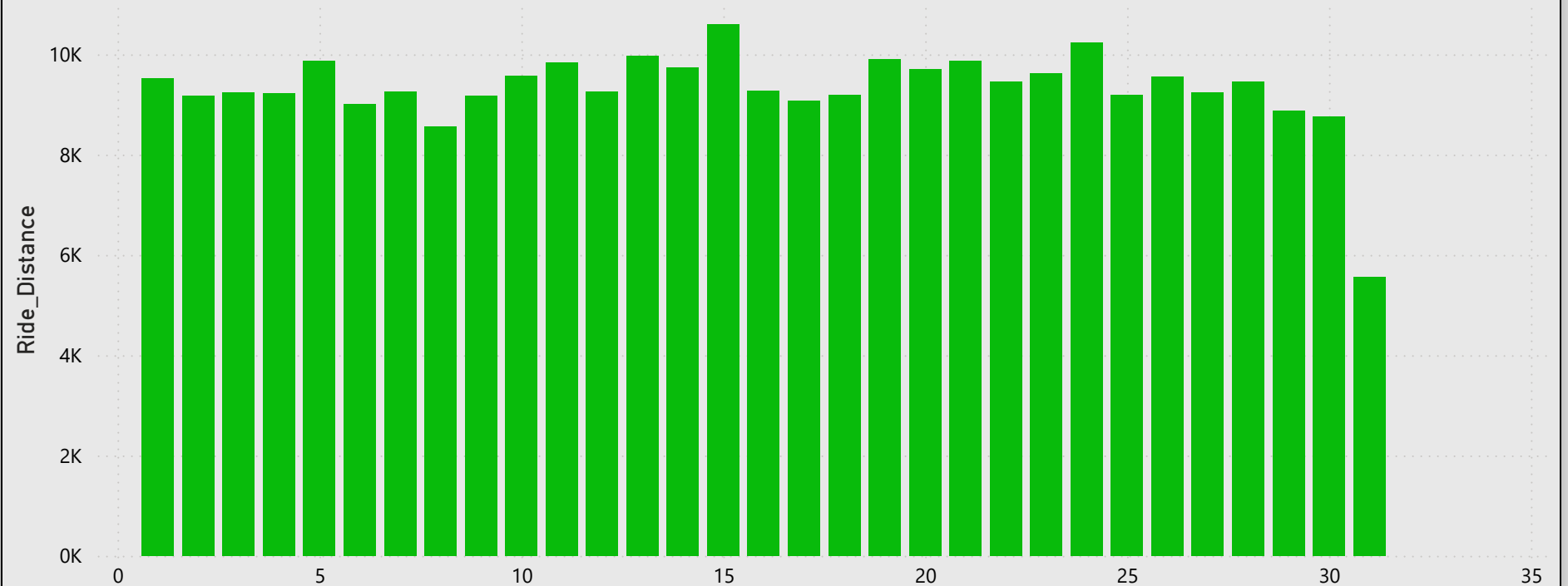
☐ 27 July 2024

☐ 28 July 2024

TOP 5 CUSTOMERS

Customer_ID	Sum of Booking_Value
CID185837	3313
CID307511	3242
CID353074	3269
CID319265	3128
Total	17010

Ride_Distance Distrubition by Day





Overall



Vehicle Type



Revenue



Cancellation



Ratings

DATE

- ☐ 26 July 2024
- ☐ 27 July 2024
- ☐ 28 July 2024
- ☐ 29 July 2024

TOTAL BOOKINGS

20407

TOTAL SUCCESSFUL BOOKINGS

12652

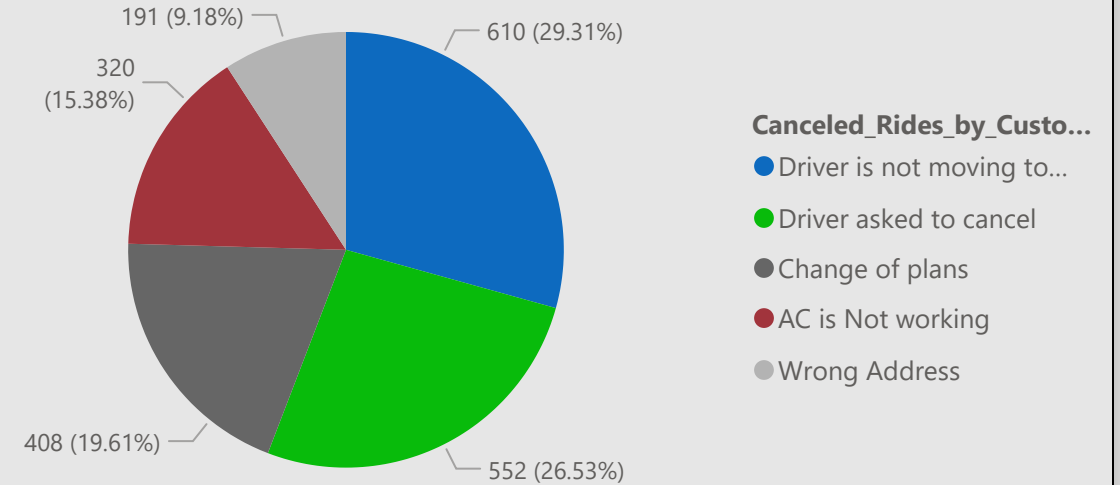
TOTAL CANCELLED BOOKINGS

7755

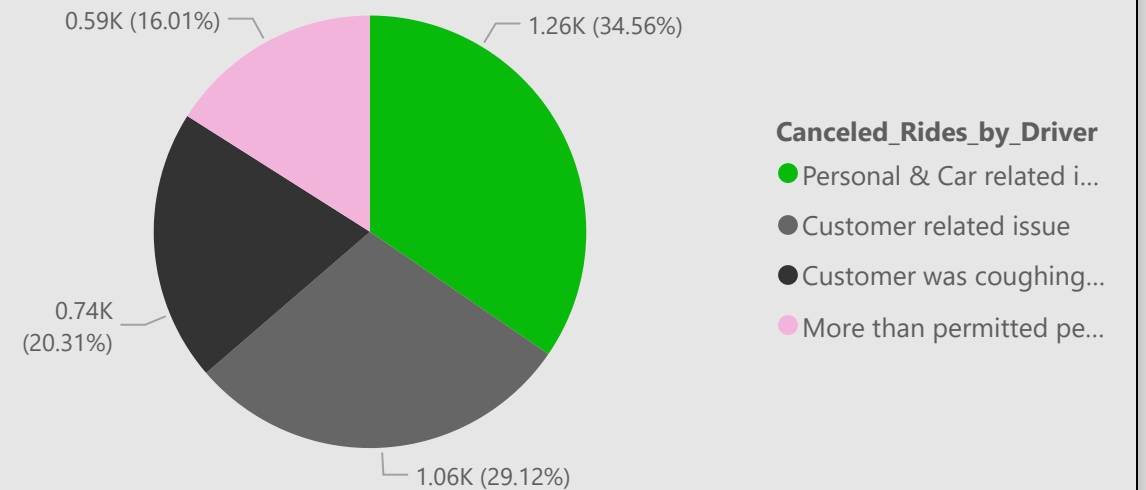
CANCELLATION RATE

7755

Cancelled Rides by customers



Cancelled Rides by Driver





Overall



Vehicle Type



Revenue



Cancellation



Ratings

DATE

☐ 26 July 2024

☐ 27 July 2024

DRIVER RATINGS

Prime Sedan	Prime SUV	Prime Plus	Mini	Auto	Bike	E-Bike
4.00	4.00	4.01	3.99	3.99	3.99	4.00

CUSTOMER

Prime Sedan	Prime SUV	Prime Plus	Mini	Auto	Bike	E-Bike
3.99	3.98	4.00	4.02	4.00	3.98	3.98