

Number of transactions

672,458

Total sales

Rp321,171,190,319

Net profit

Rp91,214,988,060

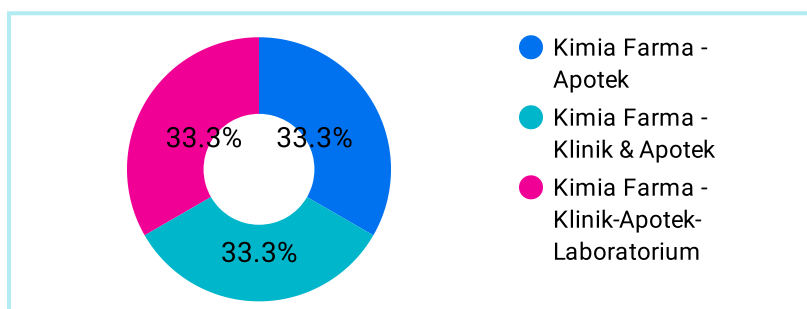
profit to sales Ratio

30%

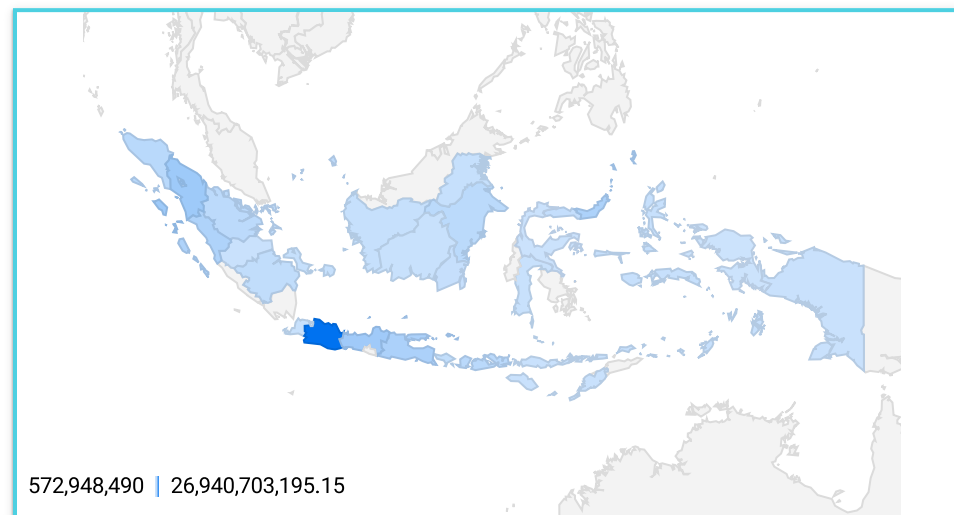
Top 5 branches with highest branch rating but low transaction rating

	provinsi	branch_name	ra... ① ▾	r... ② ▲
1.	DI Yogyakarta	Kimia Farma - K...	5	3
2.	Kepulauan Riau	Kimia Farma - K...	5	3
3.	Jawa Timur	Kimia Farma - K...	5	3
4.	Jambi	Kimia Farma - K...	5	3
5.	Bangka Belitung	Kimia Farma - K...	5	3

Kimia Farma's shares of branches types

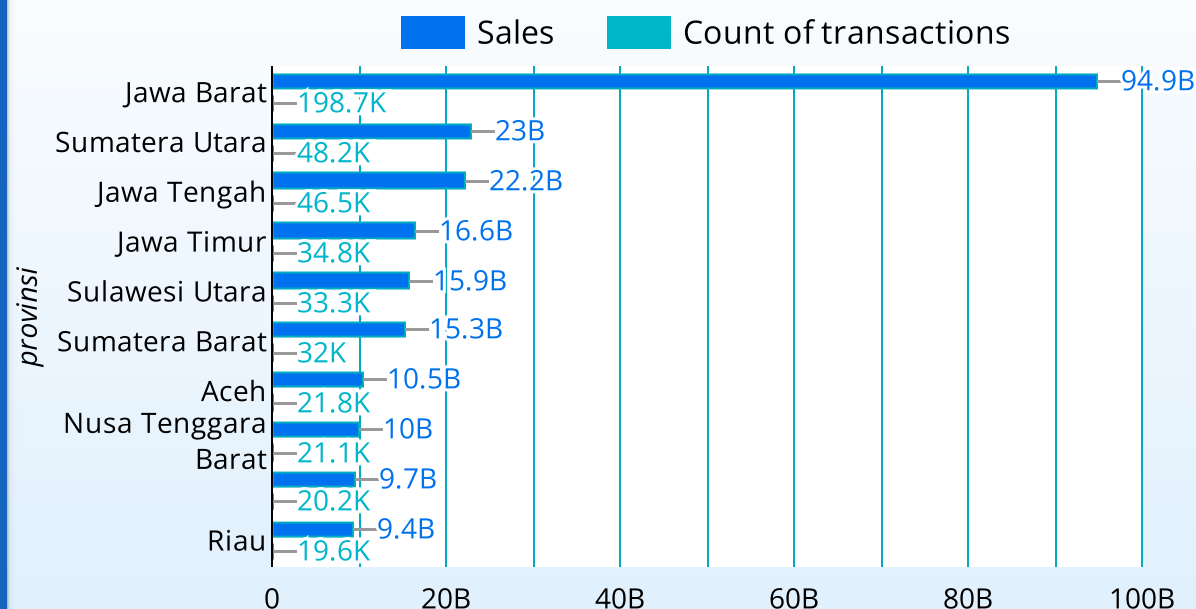


Geo map of profit generated by provinces



provinsi ▾

transactions and sales by provinces



Sales and profit 2020-2023

