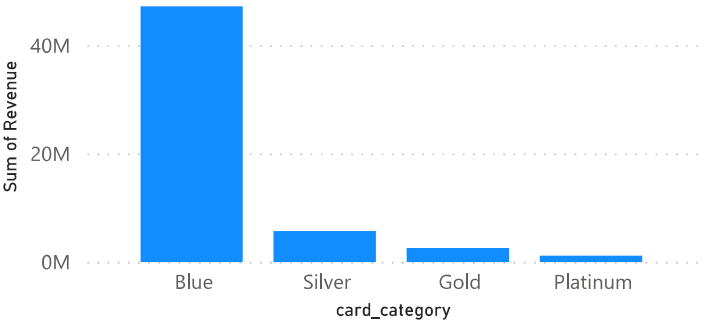


Sum of Revenue by card\_category



week_num2	Previous_Week_Revenue	current_Week_Revenue	WOW_revenue
53	933134	1201601	28.8%
52	1070439	933134	-12.8%
51	1026549	1070439	4.3%
50	980152	1026549	4.7%
49	1008777	980152	-2.8%
Total	933134	1201601	28.8%

# Credit Card Transaction Report



week\_start\_date

All

Revenue

57M

Total Interest

8.0M

Amount

46M

Count

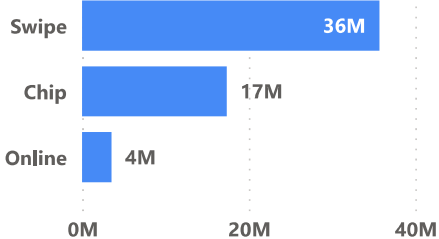
667K

Gold Silver Blue Platinum

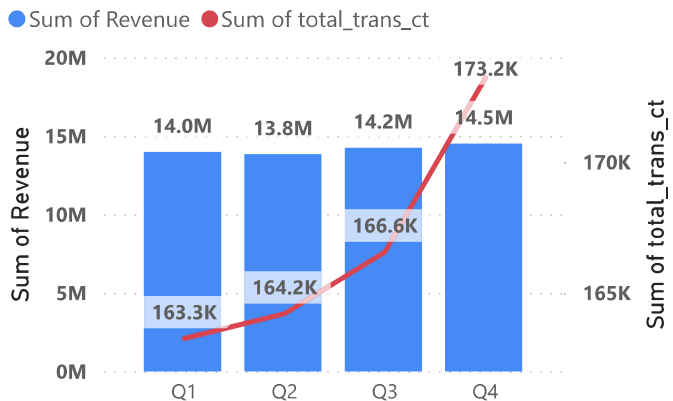
F M

card_category	Sum of Revenue	Sum of total_trans_amt	Sum of interest_earned
Blue	47188612	37840749	6614172.6
Silver	5659109	4647596	821923.0
Gold	2533682	2091362	384755.2
Platinum	1135608	953314	161629.1
Total	56517011	45533021	7982479.8

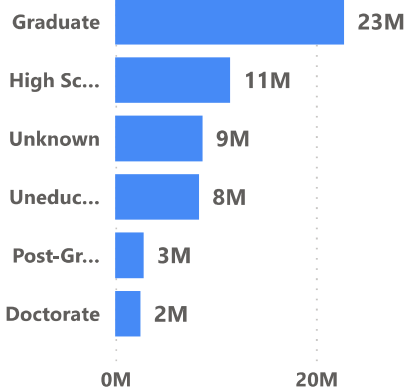
Revenue by Job



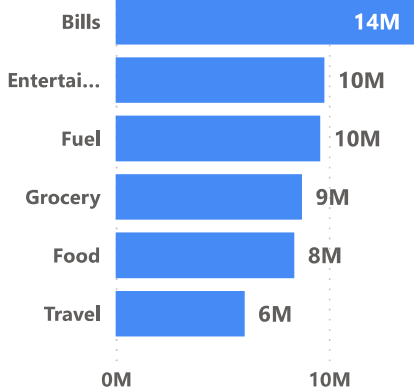
QTR Revenue And Total Transaction count



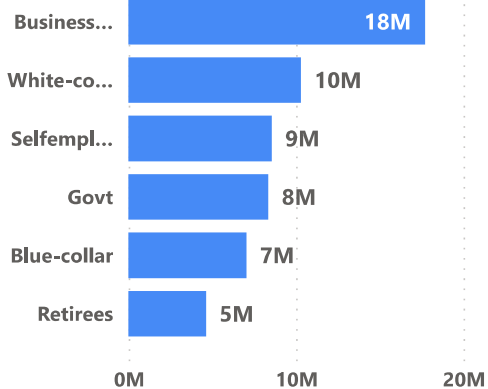
Revenue by Education



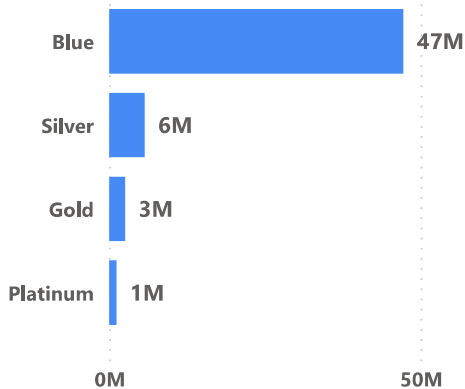
Revenue by exp\_type



Revenue by Job



Revenue by Card Category



# Credit Card Customer Report

Q4

Q3

Q2

Q1

week\_start\_date

All

Revenue

57M

Total Interest

8.0M

Income

588M

Count

3.19

Gold

Silver

Blue

Platinum

Swipe

Online

Chip

M

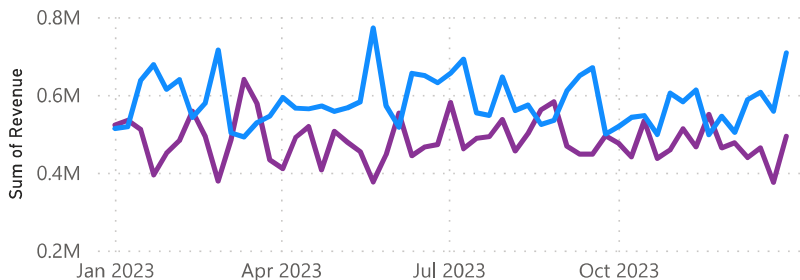
31M

F

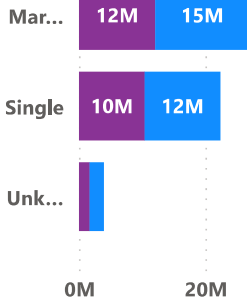
26M

customer_job	Sum of Revenue	Sum of interest_earned	Sum of income
Blue-collar	7040606	967751.4	73516911
Businessman	17697472	2584604.0	190350431
Govt	8335534	1182230.8	90834727
Retirees	4617448	641692.2	49619308
<b>Total</b>	<b>56517011</b>	<b>7982479.8</b>	<b>587599783</b>

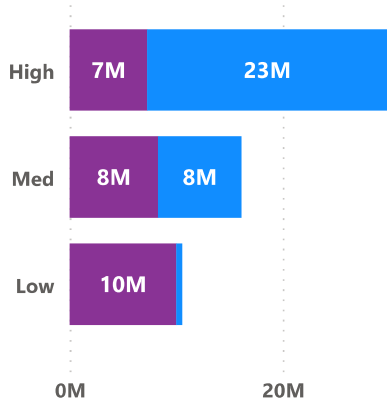
Revenue by Week



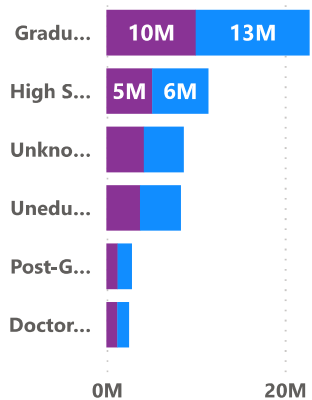
Revenue by Top 5 States



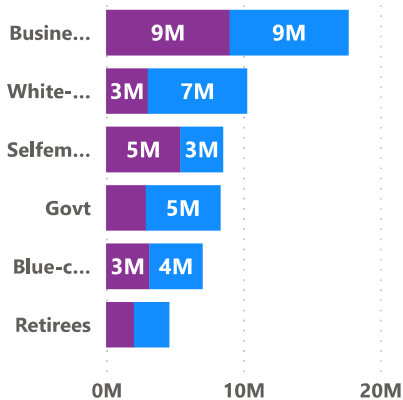
Revenue by Income



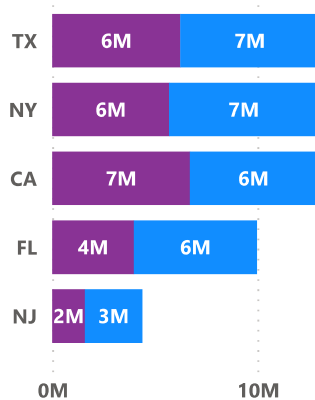
Revenue by Education



Revenue by Job



Revenue by Top 5 States



Revenue by Age Group

