

ECOMMERCE STORE SALES DASHBOARD

438K

Sum of Amount

5615

Sum of Quantity

37K

Sum of Profit

121K

Sum of AOV

State

All

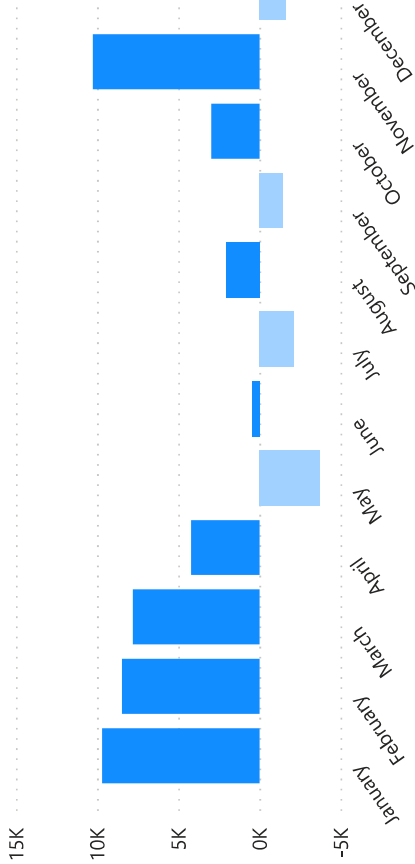
Qtr 1

Qtr 2

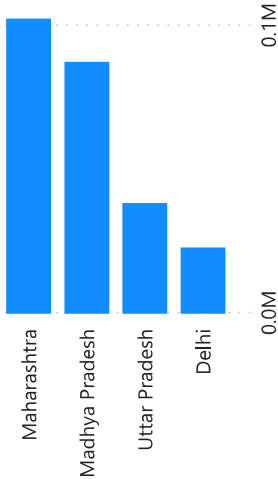
Qtr 3

Qtr 4

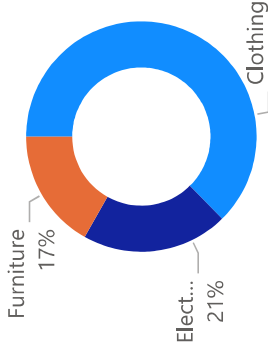
Profit by month




Sum of Amount by State



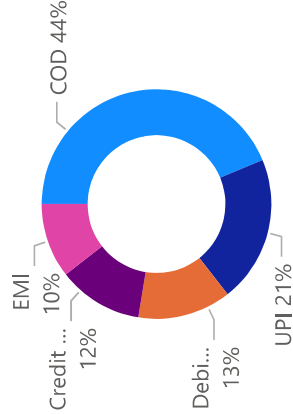
Sum of Quantity by Category



Sum of Amount by CustomerName



Sum of Quantity by PaymentMode



Sum of Profit by Sub-Category

