










Course : **Technology and Information Systems**
Course Code : **SECP 1513**
Activity : **PC Assembly**
Section : **15**
Lecturer Name : **Dr. Halinawati Binti Hirol**
Name : **Faiyaz Ahmed**

This sheet should be filled in your group.

You should fill in the step numbers and the activities for each step. Once you have completed the steps, put a  in the final column (for done). Once you have completed all the steps and put the check mark. Find a technician in the lab to check that you have completed all the steps correctly.

| Step number | Activity | Done  |
|-------------|--|--|
| | Disassembling the PC | |
| 1 | Remove the case |  |
| 2 | Remove all the cables that are connected to the motherboards |  |
| 3 | Unscrew and remove the power supply |  |
| 4 | Unscrew and remove the HDD (Hard Disk Drive) |  |
| 5 | Remove the RAM (Read only memory) |  |
| 6 | Remove the heatsink |  |
| 7 | Remove the motherboard |  |
| | | |
| | | |
| | | |

