

# Credit card transaction report

Total Revenue  
**56.52M**

Transaction  
**46M**

Total Interest  
**7.98M**

Transaction Count  
**667K**

Week\_Start\_Date

All

Q4

Q2

Q3

Q1

F

M

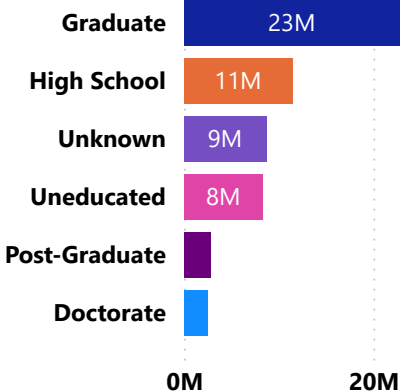
742.66M

742.51M

Card_Category	Sum of Revenue	Sum of Total_Trans_Amt	Sum of Interest_Earned
Blue	4,71,88,611.62	37840749	66,14,172.62
Gold	25,33,682.16	2091362	3,84,755.16
Platinum	11,35,608.05	953314	1,61,629.05
Silver	56,59,108.98	4647596	8,21,922.98
<b>Total</b>	<b>5,65,17,010.81</b>	<b>45533021</b>	<b>79,82,479.81</b>

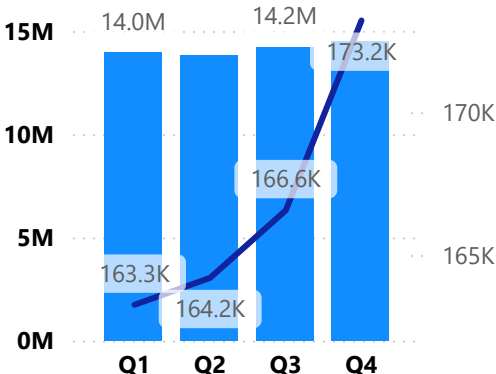
## Revenue by Education Level

Educa... Graduate High School

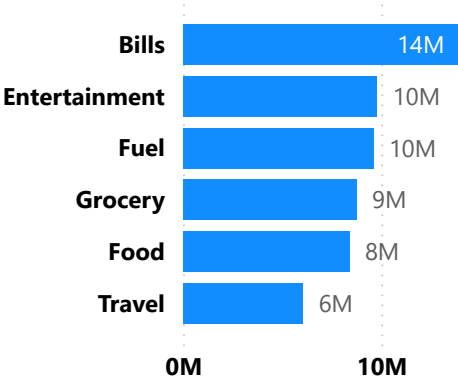


## Quarter Revenue and total transaction count

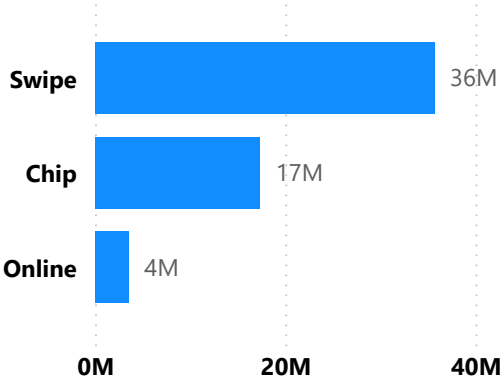
Sum of Revenue Sum of Total\_Trans\_Ct



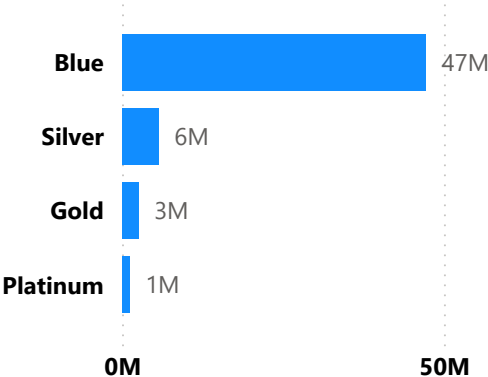
## Revenue by Expenditure Type



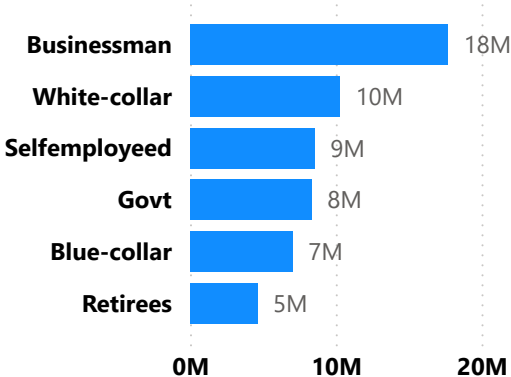
## Revenue by Mode of Transaction



## Revenue by Card Category



## Revenue by Customer Job





# Credit Card Customer Report

Total Revenue  
56.52M

Income  
588M

Total Interest  
7.98M

CSS  
3.19

Week\_Start\_Date

All

Q4

Q2

Q3

Q1

M

F

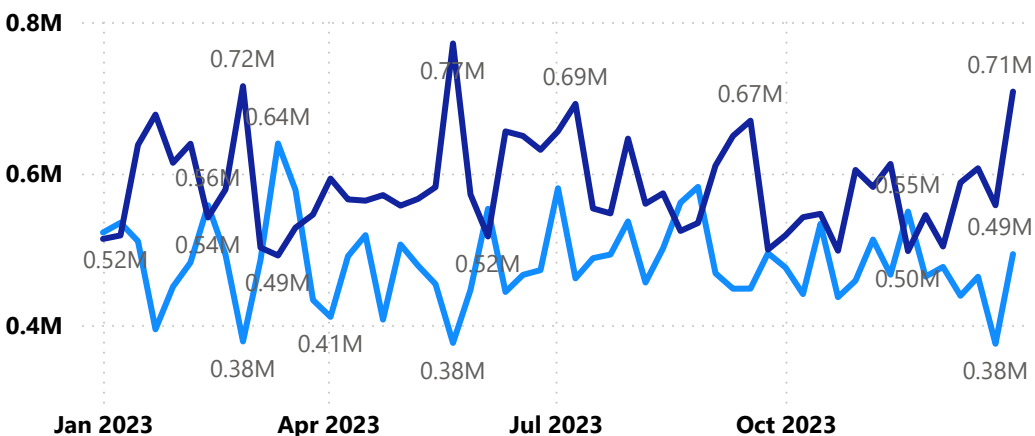
30.93M

25.59M

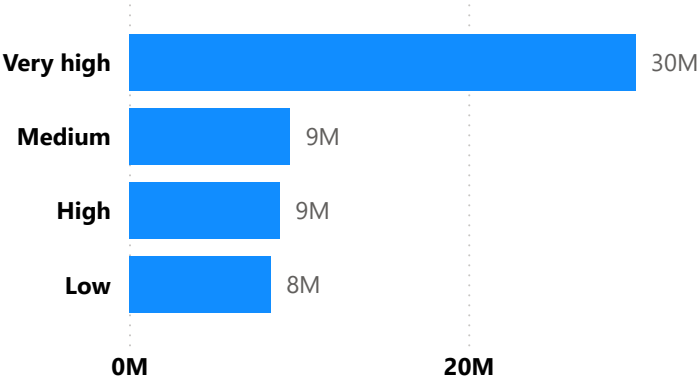
Customer_Job	Sum of Revenue	Sum of Total_Trans_Amt	Sum of Interest_Earned
Blue-collar	70,40,606.42	5602930	9,67,751.42
Businessman	1,76,97,472.01	14538883	25,84,604.01
Govt	83,35,533.84	6701573	11,82,230.84
Retirees	46,17,448.22	3689646	6,41,692.22
Selfemployeed	85,42,826.40	6640301	11,41,510.40
White-collar	1,02,83,123.92	8359688	14,64,690.92
Total	5,65,17,010.81	45533021	79,82,479.81

Revenue by week

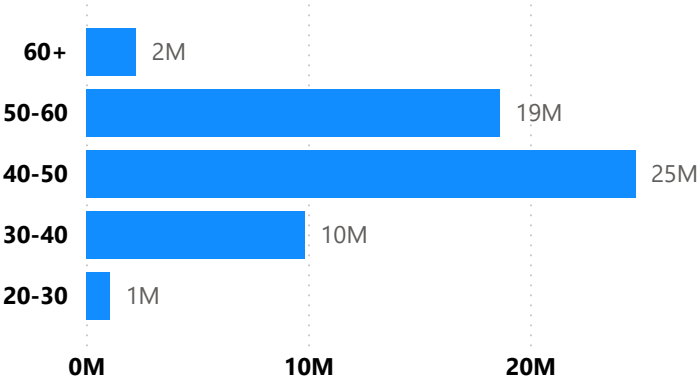
Gender ● F ● M



Revenue by Income Group



Revenue by Age Group



Revenue by Job Group

