

Filter





















region	All
market	All
division	All

Customer
Performance Report
All Values are in USD Dollar

Customer	2019	2020	2021	2021 vs 2020
Acclaimed Stores	1.4 M	2.9 M	10.9 M	378.1%
All-Out		0.2 M	0.8 M	495.7%
Amazon	12.2 M	37.5 M	82.1 M	218.9%
Argos (Sainsbury's)	0.4 M	0.7 M	2.3 M	306.0%
Atlas Stores	0.2 M	0.7 M	3.2 M	470.3%
AtliQ e Store	7.2 M	23.7 M	53.0 M	223.8%
AtliQ Exclusive	9.6 M	17.7 M	61.1 M	345.8%
BestBuy	0.9 M	1.8 M	6.3 M	356.1%
Boulanger	0.2 M	0.8 M	4.1 M	492.9%
Chip 7	0.6 M	1.3 M	5.5 M	416.1%
Chiptec		0.4 M	3.0 M	722.0%
Control	0.9 M	2.2 M	7.7 M	349.2%
Coolblue	0.5 M	1.2 M	4.2 M	360.0%
Costco	1.1 M	2.8 M	9.3 M	337.4%
Croma	1.7 M	2.5 M	7.5 M	305.1%
Currys (Dixons Carphone)	0.3 M	0.8 M	1.9 M	246.9%
Digimarket	0.8 M	1.7 M	4.1 M	241.1%
Ebay	2.6 M	6.3 M	15.2 M	242.2%
Electricalsara Stores	0.1 M	0.6 M	1.9 M	286.0%
Electricalsbea Stores		0.1 M	0.7 M	504.6%
Electricalslance Stores	0.1 M	0.7 M	2.3 M	313.3%
Electricalslytical	1.8 M	2.6 M	11.9 M	457.5%
Electricalsociety	2.3 M	3.5 M	12.4 M	358.8%
Electricalsquipo Stores	0.2 M	0.7 M	3.6 M	535.3%
Elite	0.4 M	0.8 M	4.1 M	495.5%
Elkj�p	0.5 M	1.3 M	5.2 M	391.9%
Epic Stores	0.4 M	0.9 M	4.2 M	446.1%
Euronics	0.4 M	0.9 M	3.9 M	444.7%
Expert	0.8 M	1.8 M	6.4 M	364.0%
Expression	1.7 M	3.0 M	9.8 M	328.2%
Ezone	1.5 M	2.0 M	7.9 M	391.6%
Flawless Stores	0.1 M	0.5 M	1.8 M	396.3%
Flipkart	2.9 M	8.3 M	19.3 M	231.0%
Fnac-Darty	0.5 M	0.8 M	2.9 M	349.8%
Forward Stores	0.6 M	1.5 M	4.1 M	272.0%
Girias	1.5 M	2.1 M	8.7 M	419.3%
Info Stores	0.1 M	0.5 M	1.8 M	384.1%
Insight	0.4 M	1.0 M	2.8 M	271.8%
Integration Stores		0.2 M	1.4 M	887.2%
Leader	4.7 M	6.0 M	18.8 M	314.8%
Logic Stores	0.2 M	0.9 M	4.8 M	515.2%
Lotus	1.5 M	2.1 M	8.1 M	382.6%
Neptune	1.0 M	3.4 M	16.1 M	471.5%
Nomad Stores	0.5 M	1.6 M	4.0 M	246.9%
Notebillig	0.2 M	0.4 M	1.1 M	287.4%
Nova		0.0 M	0.4 M	2664.9%
Novus	1.9 M	3.7 M	9.9 M	264.2%

AtliQ Hardware



Otto	0.3 M	0.4 M	1.2 M		298.6%
Premium Stores	0.5 M	1.1 M	3.9 M		353.1%
Propel	1.6 M	2.5 M	10.8 M		440.6%
Radio Popular	0.5 M	1.5 M	5.3 M		362.6%
Radio Shack	0.8 M	1.7 M	5.4 M		311.5%
Reliance Digital	1.6 M	2.6 M	9.7 M		377.9%
Relief	0.4 M	1.0 M	4.1 M		403.6%
Sage	4.8 M	6.4 M	20.7 M		321.5%
Saturn	0.2 M	0.4 M	1.2 M		310.5%
Sorefoz	0.6 M	1.1 M	4.7 M		433.6%
Sound	0.6 M	1.7 M	4.4 M		260.3%
Staples	1.2 M	2.9 M	8.8 M		307.0%
Surface Stores	0.1 M	0.5 M	2.1 M		398.8%
Synthetic	1.9 M	4.4 M	12.2 M		276.0%
Taobao	0.2 M	1.3 M	3.3 M		248.7%
UniEuro	0.6 M	1.6 M	7.3 M		457.0%
Vijay Sales	1.7 M	2.1 M	8.5 M		397.8%
Viveks	1.6 M	2.2 M	7.8 M		348.1%
walmart	1.3 M	2.6 M	9.7 M		370.4%
Zone	0.3 M	1.6 M	5.3 M		336.2%
Grand Total	87.5 M	196.7 M	598.9 M		304.5%