

Bangladesh University of Professionals (BUP)



Faculty of Science and Technology

Department of Information & Communication Technology (ICT)

Web Technologies: ICE 3209

Assignment

Submitted By

Farah Farjana (18511067)

Section: B

Batch: BICE- 2021

Submitted To

**Dr. Md. Shamim Al Mamun
Professor, IIT, JU**

index.html CODE :

```
<!DOCTYPE html>

<html>

<head>

    <title>ID Card Form</title>

    <link rel="stylesheet" href="style.css">

</head>

<body>

    <div class="container">

        <h1>ID Card Information</h1>

        <form action="action.php" method="post" enctype="multipart/form-data">

            <label for="name">Name:</label>

            <input type="text" id="name" name="name" required> <br>

            <label for="course">Course:</label>

            <input type="text" id="course" name="course" required> <br>

            <label for="phone">Phone:</label>

            <input type="text" id="phone" name="phone" required> <br>

            <label for="email">Email:</label>

            <input type="email" id="email" name="email" required><br>

            <label for="batch">Batch No:</label>

            <input type="text" id="batch" name="batch" required> <br>

            <label for="photo">Photo:</label>

            <input type="file" id="photo" name="photo" accept="image/*" required> <br>

            <input type="submit" value="Submit">

        </form> </div></body></html>
```

style.css CODE:

```
/* CSS styles for the form */  
  
body {  
    font-family: Arial, sans-serif;  
    background-color: #f5f5f5;  
    margin: 0;  
    padding: 0;}  
  
.container {  
    max-width: 600px;  
    margin: 0 auto;  
    text-align: center;  
    padding-top: 50px; }  
  
h1 { margin-bottom: 30px;}  
  
form {  
    max-width: 400px;  
    margin: 0 auto;  
    padding: 20px;  
    border: 1px solid #ccc;  
    border-radius: 5px;  
    background-color: #f9f9f9;}  
  
label { display: block;  
    margin-bottom: 10px;}  
  
input[type="text"],
```

```
input[type="email"],
input[type="file"] {
    width: 100%;
    padding: 10px;
    margin-bottom: 15px;
    border: 1px solid #ccc;
    border-radius: 5px;
    box-sizing: border-box;}
input[type="submit"] {
    width: 100%;
    padding: 10px;
    border: none;
    border-radius: 5px;
    background-color: #4CAF50;
    color: white;
    cursor: pointer;}
input[type="submit"]:hover {
    background-color: #45a049;}
```

action.php CODE:

```
<?php
if ($_SERVER["REQUEST_METHOD"] == "POST") {
    $name = $_POST["name"];
    $course = $_POST["course"];
    $phone = $_POST["phone"];
    $email = $_POST["email"];
    $batch = $_POST["batch"];
```

```

if (!file_exists('uploads')) {
    mkdir('uploads');}
$photo = $_FILES["photo"];
$photoPath = "uploads/" . $photo["name"];
move_uploaded_file($photo["tmp_name"], $photoPath);

echo "<!DOCTYPE html>";
echo "<html>";
echo "<head>";
echo "<title>ID Card</title>";
echo "<link rel='stylesheet' type='text/css' href='id_card_style.css'>";
echo "</head>";
echo "<body>";
echo "<div id='id-card'>";
echo "<img src='$photoPath' alt='Photo'>";
echo "<div class='info'>";
echo "<p><strong>Name:</strong> $name</p>";
echo "<p><strong>Course:</strong> $course</p>";
echo "<p><strong>Phone:</strong> $phone</p>";
echo "<p><strong>Email:</strong> $email</p>";
echo "<p><strong>Batch No:</strong> $batch</p>";
echo "</div>";
echo "</div>";
echo "</body>";
echo "</html>";}?>

```

id_card_style.css CODE :

```
body {  
    font-family: Arial, sans-serif;  
    background-color: #f5f5f5;  
    display: flex;  
    justify-content: center;  
    align-items: center;  
    height: 100vh;  
    margin: 0;}  
  
#id-card {  
    max-width: 400px;  
    padding: 20px;  
    border: 1px solid #ccc;  
    border-radius: 10px;  
    background-color: #fff;  
    box-shadow: 0 4px 8px rgba(0, 0, 0, 0.1);  
    display: flex; }  
  
#id-card img {  
    width: 150px;  
    height: 200px;  
    border: 1px solid #000;  
    border-radius: 5px;  
    margin-right: 20px;}  
  
#id-card .info {  
    display: flex;  
    flex-direction: column;  
    justify-content: center; }
```

```
#id-card .info p {  
    margin: 0;  
    line-height: 1.5;}
```

OUTPUT:

First give input for all the information

ID Card Information

Name:

Course:

Phone:

Email:

Batch No:

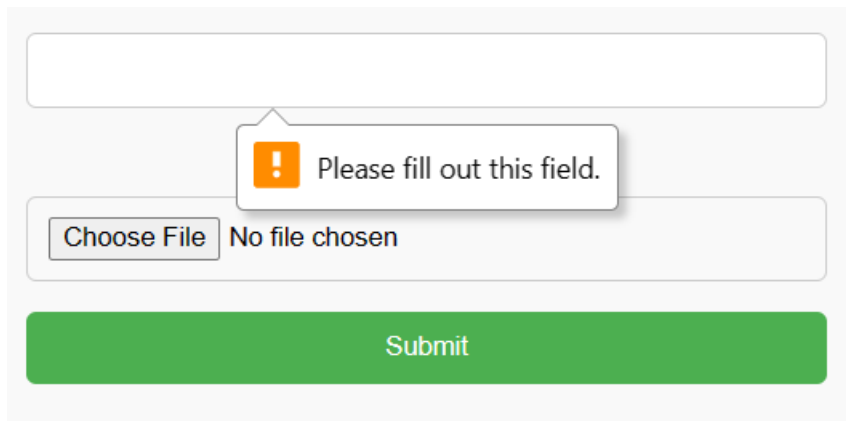
Photo:

Choose File

No file chosen

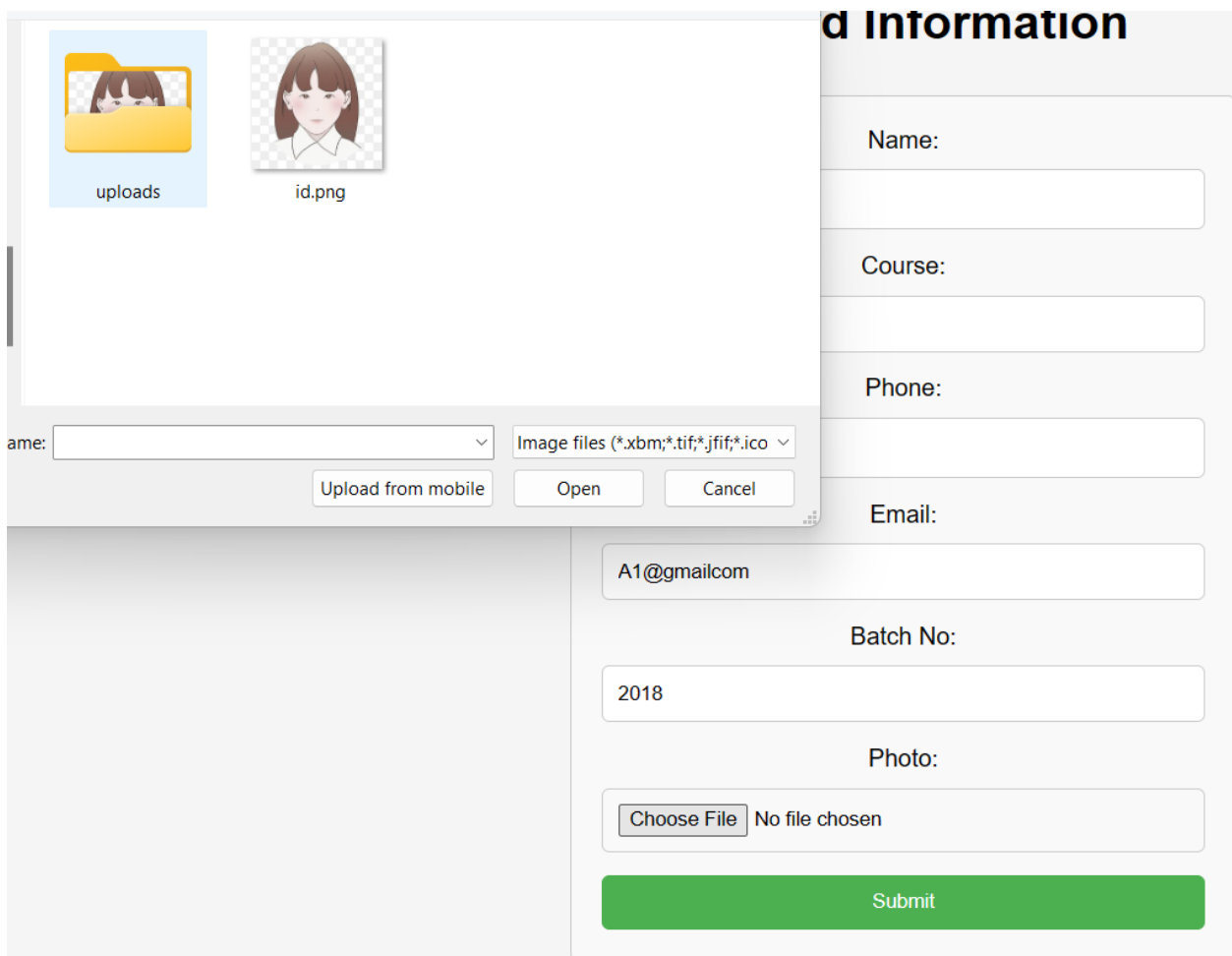
Submit

All the options must be filled up.



A form with a text input field at the top. Below it is a message box with an orange exclamation mark icon and the text "Please fill out this field." Below the message box is a file selection area with a "Choose File" button and the text "No file chosen". At the bottom is a green "Submit" button.

Adding image from folder



A form titled "Personal Information" with fields for Name, Course, Phone, Email, Batch No, and Photo. The Photo field has a "Choose File" button and the text "No file chosen". A file selection dialog is open over the form, showing a folder named "uploads" and a file named "id.png". The dialog has a "Name:" field, a file type dropdown set to "Image files (*.xbm;*.tif;*.jif;*.ico)", and buttons for "Upload from mobile", "Open", and "Cancel".


It will change the status from “no file chosen” to the image file name “id.png”

Photo:

Choose File id.png

Submit

After submission the id card will be formed where the information is on the right o=side of the image by using div tag.



Name: Farah
Course: Web Technologies
Phone: 1111111111
Email: A1@gmailcom
Batch No: 2018