



# HealthStat

Elective Hip  
Replacement Surgical  
Inpatient Stays:  
New York State

Home

LOS Comp

Cost  
Comparison

Hospitals  
Profile

Key-inf

Hospitals

Discharges

LOS

Cost

Rout Couse

health\_service\_area

- Select all
- Capital/Adiron
- Central NY

627

Total Surgeons

2.65

Avg LOS Days

151

Total Hospitals

26K

Total Discharges

Key influencers Top segments

What influences Avg LOS Days to

Increase

When...

...the average of Avg LOS Days increases by

patient\_disposition is Skilled Nursing Home

1.29

health\_service\_area is New York City

1.68

apr\_risk\_of\_mortality is Major

2.48

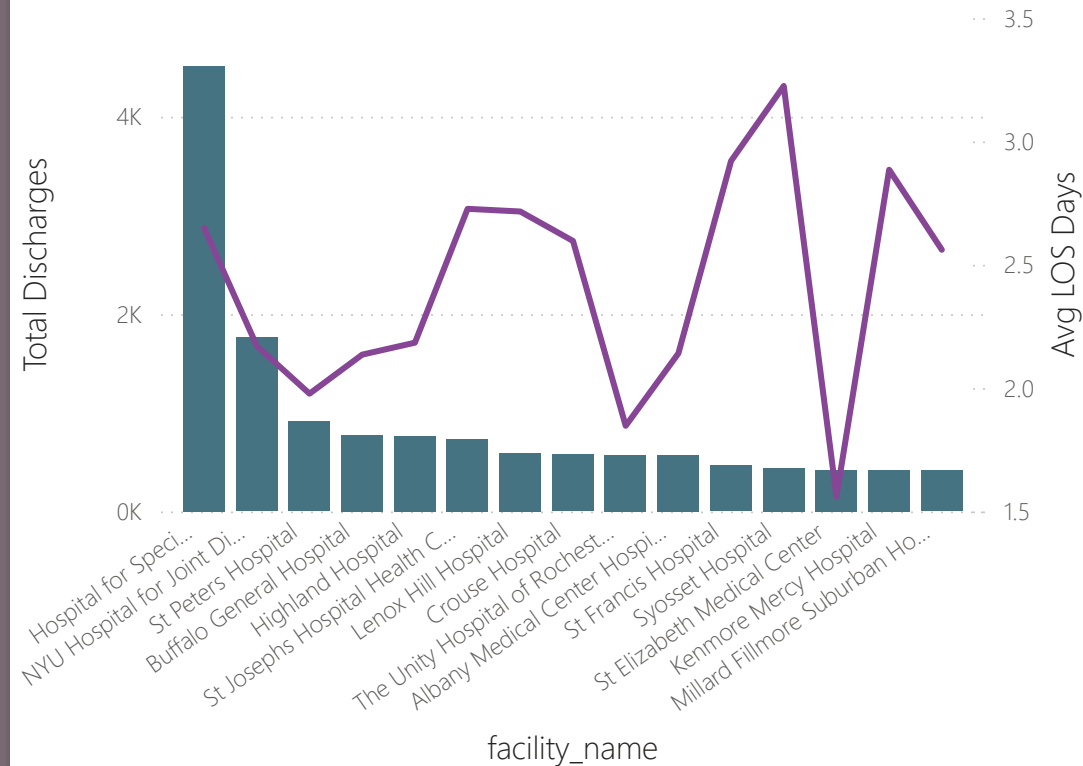
apr\_risk\_of\_mortality is Extreme

6.09

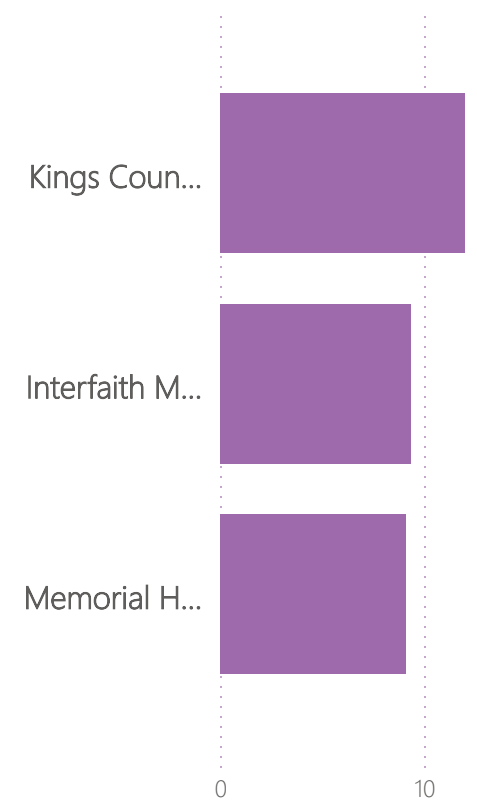
Sort by: Impact Count

Avg LOS Days and Total Discharge by Top 15 Hospital

Total Discharges Avg LOS Days



Top 3 Highest Avg LOS Days



health\_service\_area

- Select all
- Capital/Adiron
- Central NY

2.65

Avg LOS Days

\$21K

Avg Cost Per Discharge

151

Total Hospitals

26K

Total Discharges

Key influencers Top segments

What influences Avg Cost Per Discharge to

Decrease

When...

...the average of Avg Cost Per Discharge decreases by

health\_service\_area is Capital/Adiron

\$9.33K

health\_service\_area is Southern Tier

\$8.58K

health\_service\_area is Central NY

\$7.83K

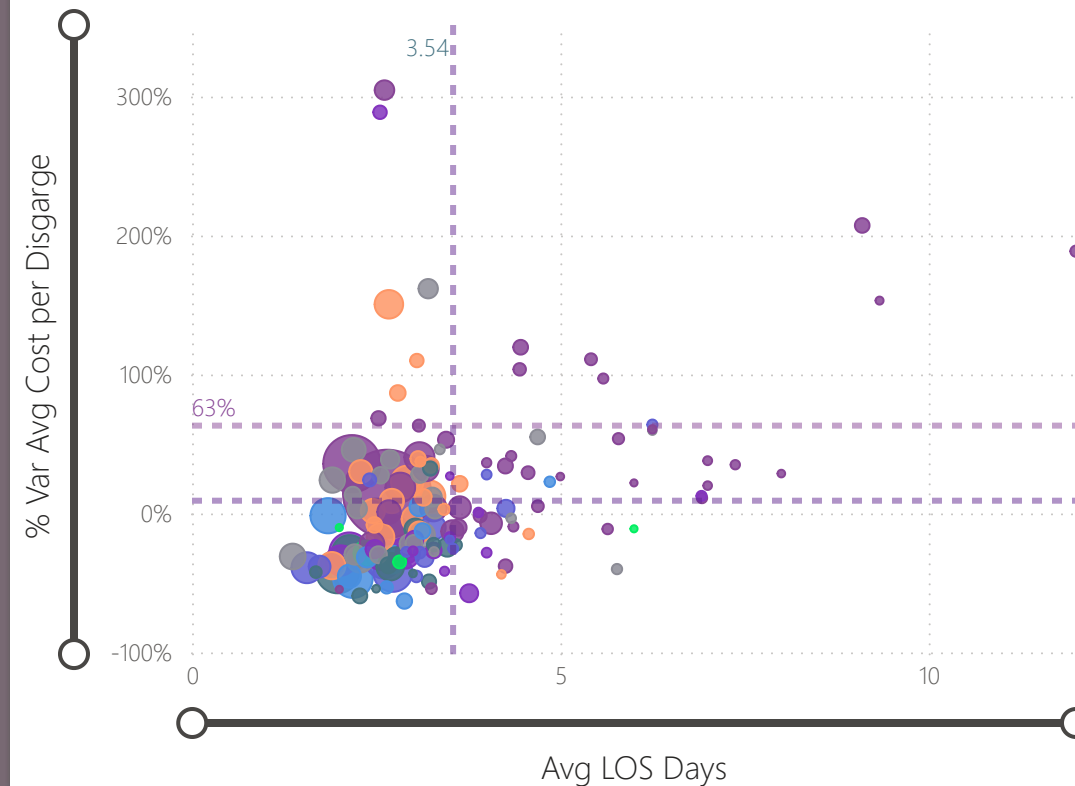
health\_service\_area is Finger Lakes

\$7.78K

Sort by: Impact Count

Avg LOS Vs Avg Cost per Discharge by Hospital

health\_service\_area Capital/... Central ... Finger La... Hudson ... Long Isla...



Top 3 Highest Avg Cost Per Discharge

Memorial H...

Kings Coun...

Interfaith M...

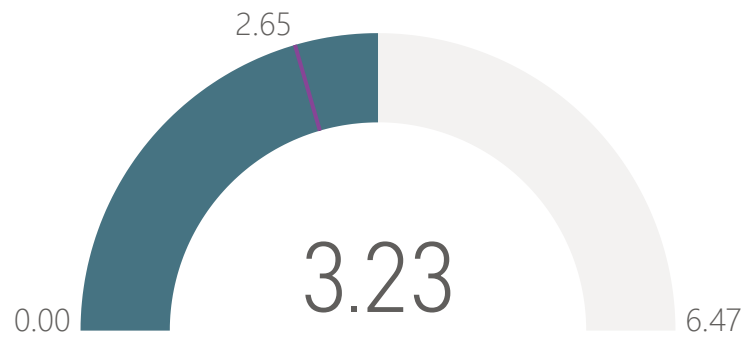
\$0K \$50K

facility\_name

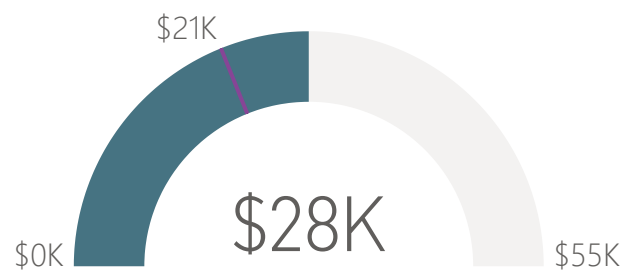
- ☒ Adirondack Medical Center-Saranac Lake Site
- ☐ Albany Medical Center Hospital

# Adirondack Medical Center-Saranac Lake Site

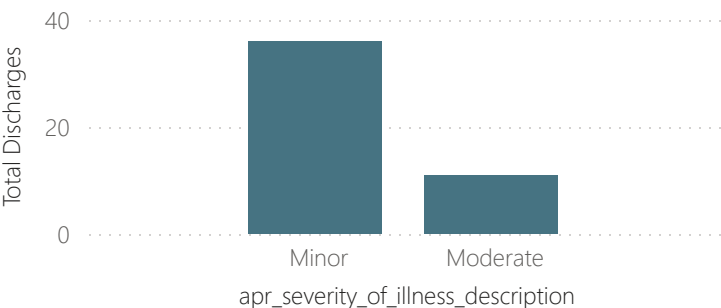
Avg LOS Days and Avg LOS Days All



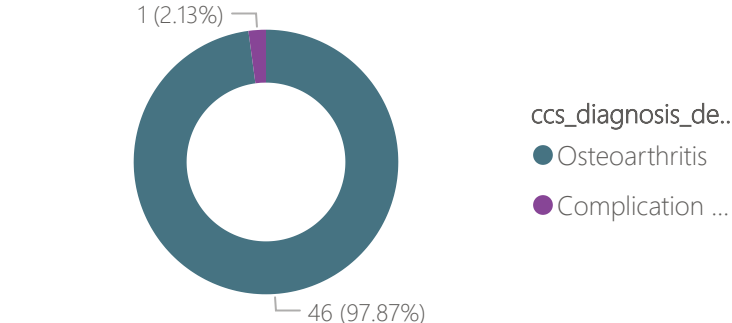
Avg Cost Per Discharge and Avg Cost Per Discharge All



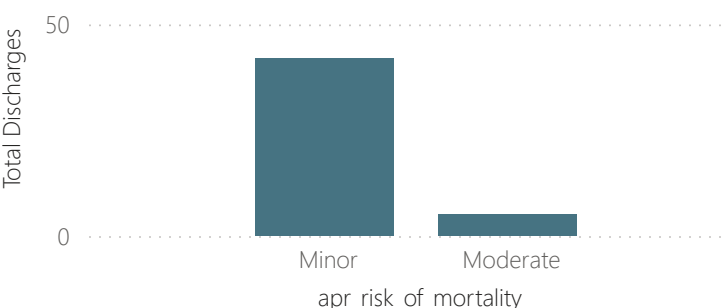
Total Discharges by apr\_severity\_of\_illness\_description



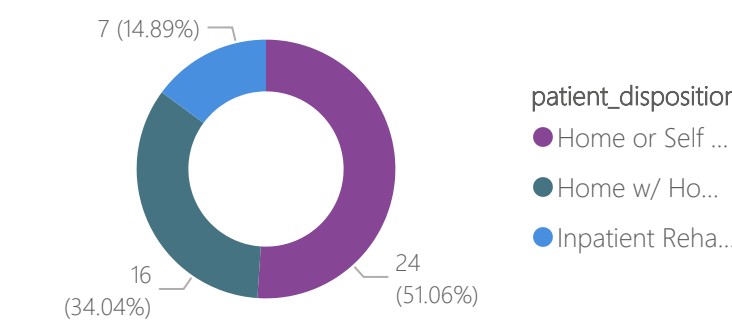
Total Discharges by ccs\_diagnosis\_description



Total Discharges by apr\_risk\_of\_mortality



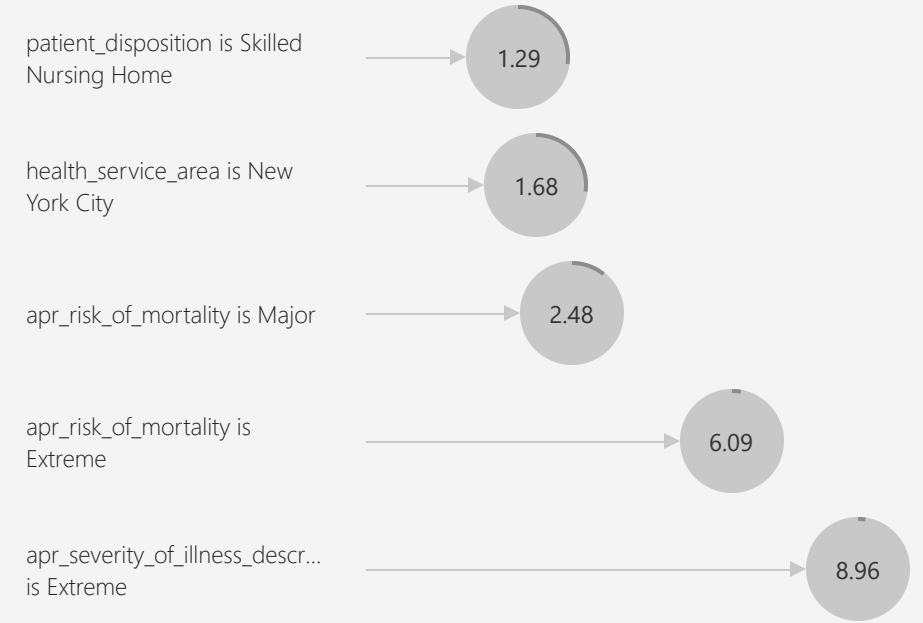
Total Discharges by patient\_disposition





What influences Avg LOS Days to  ?

When... ...the average of Avg LOS Days increases by

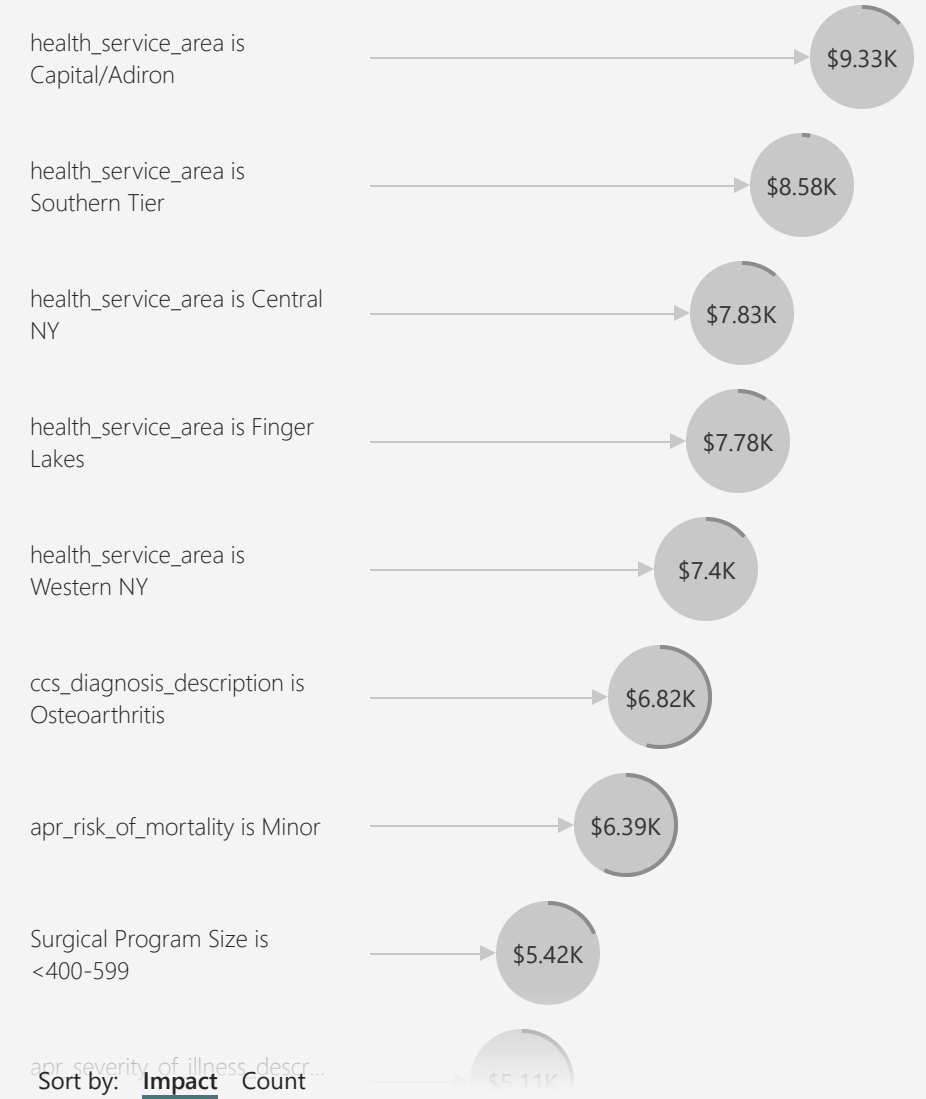


Sort by: Impact Count



What influences Avg Cost Per Discharge to  ?

When... ...the average of Avg Cost Per Discharge decreases by



Sort by: Impact Count