

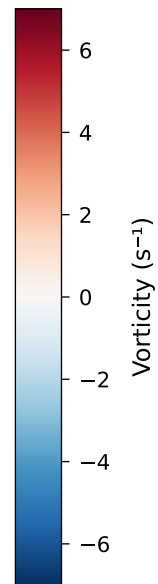







Ground Truth

 $\Delta t = 0.10$  s $\Delta t = 2.20$  s $\Delta t = 4.40$  s


Prediction

 $\Delta t = 0.10$  s $\Delta t = 2.20$  s $\Delta t = 4.40$  s

MSE: 8.03e-03



MSE: 3.56e-03



MSE: 1.92e-03

