

Smart Discount Analyzer – A Sentiment-Driven Recommendation Dashboard

Positive Review




Negative Review



Suggest_Discount: Yes, No(2)



Positive_Length



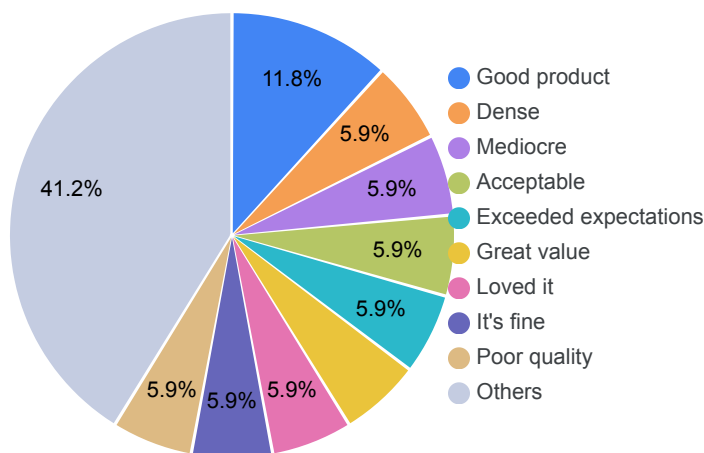
Negative_Length



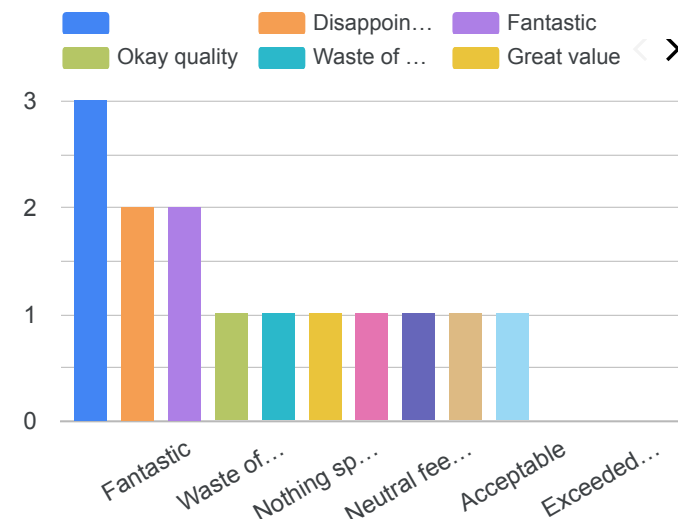
Total Reviews

Total Reviews	
1. Total Negative Reviews	1
2. Discount Suggested Count	1
3. Avg Positive Length	1
4. Avg Negative Length	1
Grand total	
4	
1 - 4 / 4	

Negative vs Positive Sentiment



Most Frequent Negative Reviews



Tables with Length Analysis

	Positive Review	Negative_Len...	Positive_L...
1.	Good product	<div></div>	<div></div>
2.	Exceeded expect...	<div></div>	<div></div>
3.	Would not recom...	<div></div>	<div></div>
4.	Excellent quality	<div></div>	<div></div>
5.	Highly recommend	<div></div>	<div></div>
6.	Stopped working	<div></div>	<div></div>
7.	Best purchase	<div></div>	<div></div>
8.	Poor quality	<div></div>	<div></div>
1 - 16 / 16			

	Positive Review	Positive_Length
1.	Good product	24
2.	Exceeded expectations	21
3.	Would not recommend	19
4.	Excellent quality	17
5.	Highly recommend	16
6.	Stopped working	15
7.	Best purchase	13
8.	Poor quality	12
1 - 16 / 16		

Discounts Suggested

Positive Review

Acceptable

% of Reviews Suggesting Discount

Positive Review

16

100.0%



16

Negative Review

13

52.2%



2