

RENZONE Hello, fikran!

RETURN TRANSACTION

Item Details

| Loan ID | Member ID | Accessories Details | PT Details |
|----------------|-----------|----------------------|------------|
| BRW12072023001 | MEM001 | | 999-999 |
| BRW12072023002 | MEM006 | HDMI Extension Cable | 221-886 |
| BRW12072023003 | MEM007 | HDMI Extension Cable | 221-886 |
| BRW12072023004 | MEM006 | HDMI Audio Extractor | 384-444 |
| BRW12072023005 | MEM003 | | |
| BRW12072023006 | MEM014 | HDMI Audio Extractor | 343-080 |
| BRW12072023007 | MEM003 | | 885-999 |
| BRW12072023008 | MEM003 | | |
| BRW12072023009 | MEM006 | Game | |

Back

Item Details

Loan ID:

Return Date: 2023-08-04

Return Status: On Time

Fine Pay:

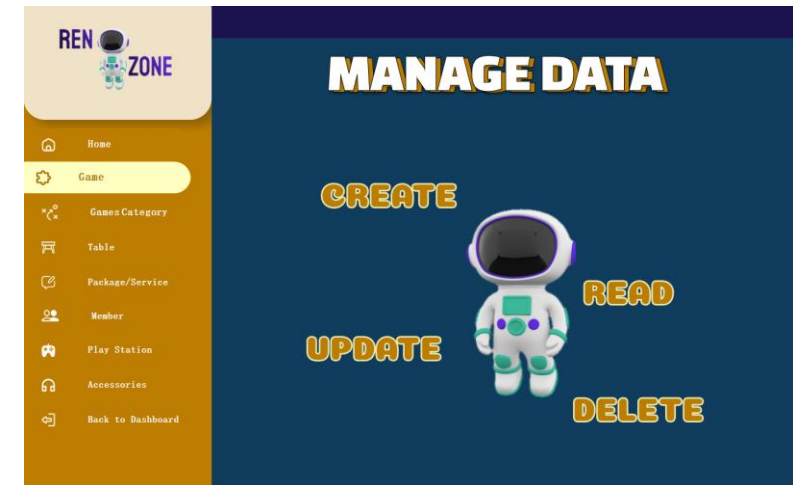
Pay Amount:

Change:

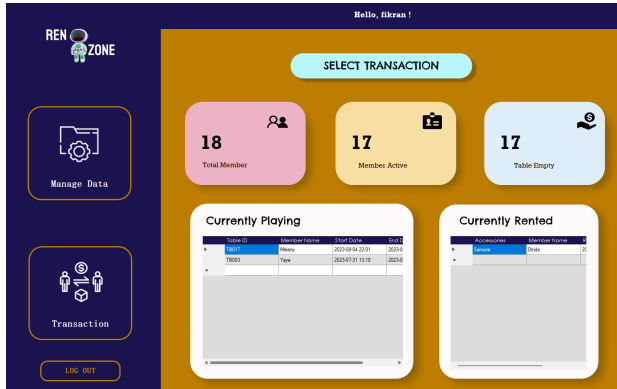
Cancel Save

Table of Content

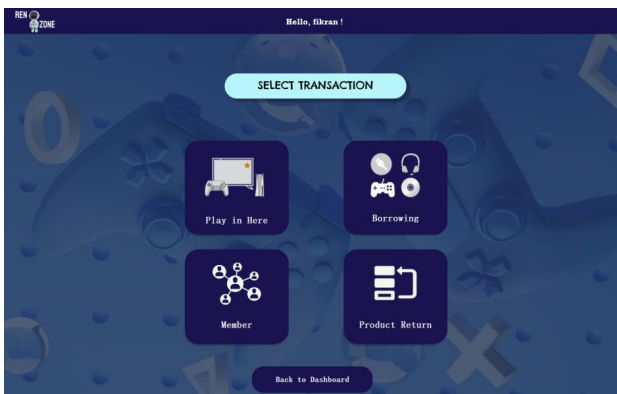
1. Know about your app (Pg. 2)
2. Login Menu (Pg. 2)
3. Owner Dashboard (Pg. 2)
4. Employee Dashboard (Pg. 2)
5. Manage Data (Pg. 2)
6. Transaction (Pg. 2)



1- Know about your app

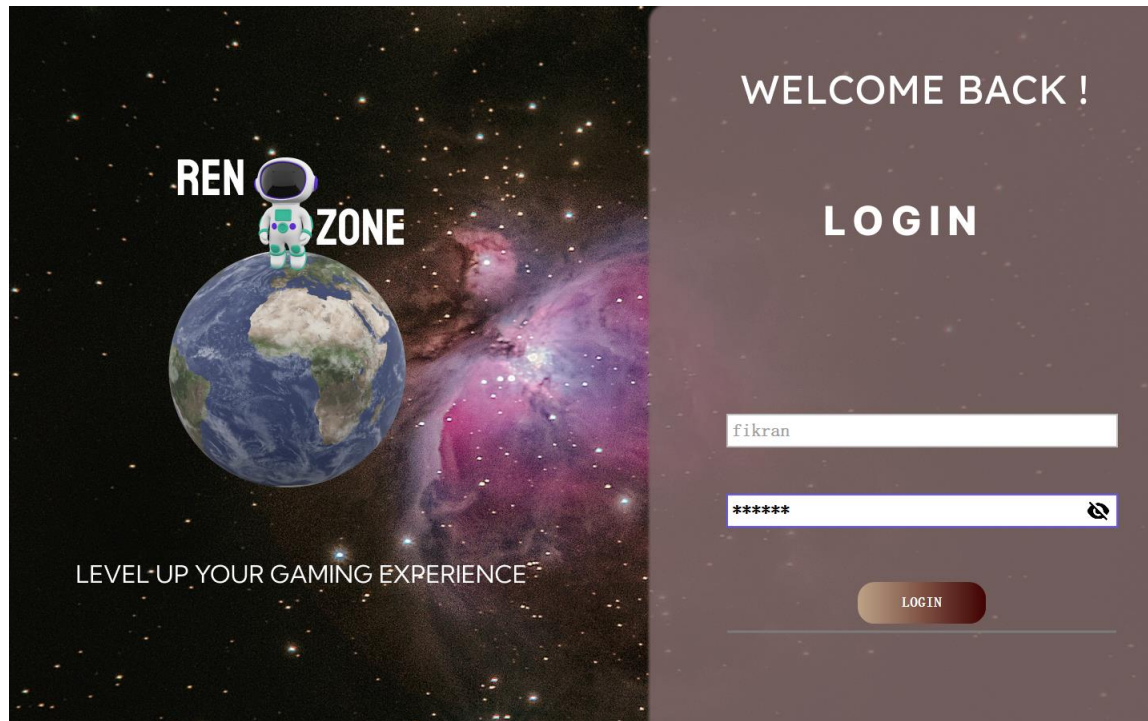


Aplikasi Renzone merupakan aplikasi Rental PS yang dirancang untuk membantu penyedia jasa menyewakan konsol dan aksesorisnya, mengelola aset, member, karyawan, transaksi, dan mencatat laporan dengan sistem berbasis aplikasi yang lebih efektif.



Aplikasi ini bertujuan untuk juga membuat manajemen operasional menjadi lebih efisien dengan pengolahan data kegiatan operasional yang berbasis aplikasi dan terintegrasi dengan database

2- Login Menu



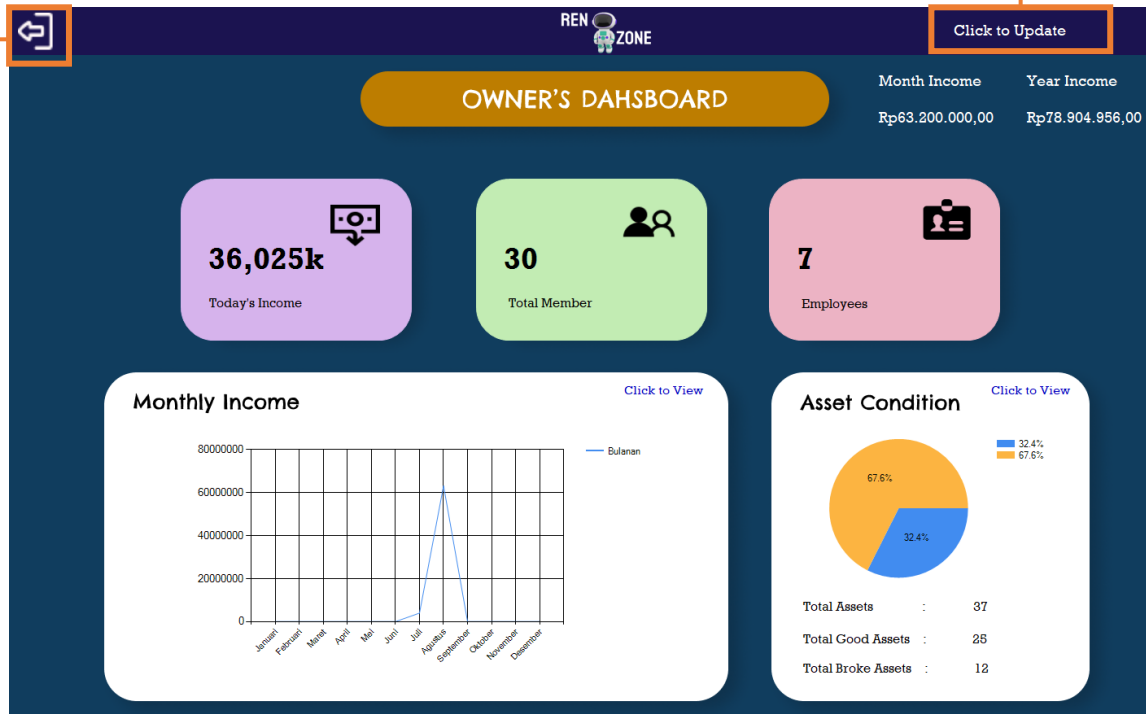
Tampilan awal *running* aplikasi akan muncul halaman *Login*

- ✓ Mengisi *username* dan *password*
- ✓ Icon untuk mengecek password



3- Owner Role - Dashboard

Tampilan setelah masuk sebagai
'Owner'



- ✓ Klik *icon* untuk *logout*, kembali ke *Login Page*

- ✓ Masuk ke laman update akun *Owner*
- ✓ Tiga panel teratas menampilkan informasi Pendapatan hari ini, total Member yang terdaftar, dan total karyawan
- ✓ Panel sebelah kanan menampilkan jumlah pendapatan setiap bulannya
- ✓ Dashboard sebelah kanan menampilkan jumlah asset yang dimiliki dan jumlah asset berdasarkan kondisinya

UPDATE OWNER

Username:

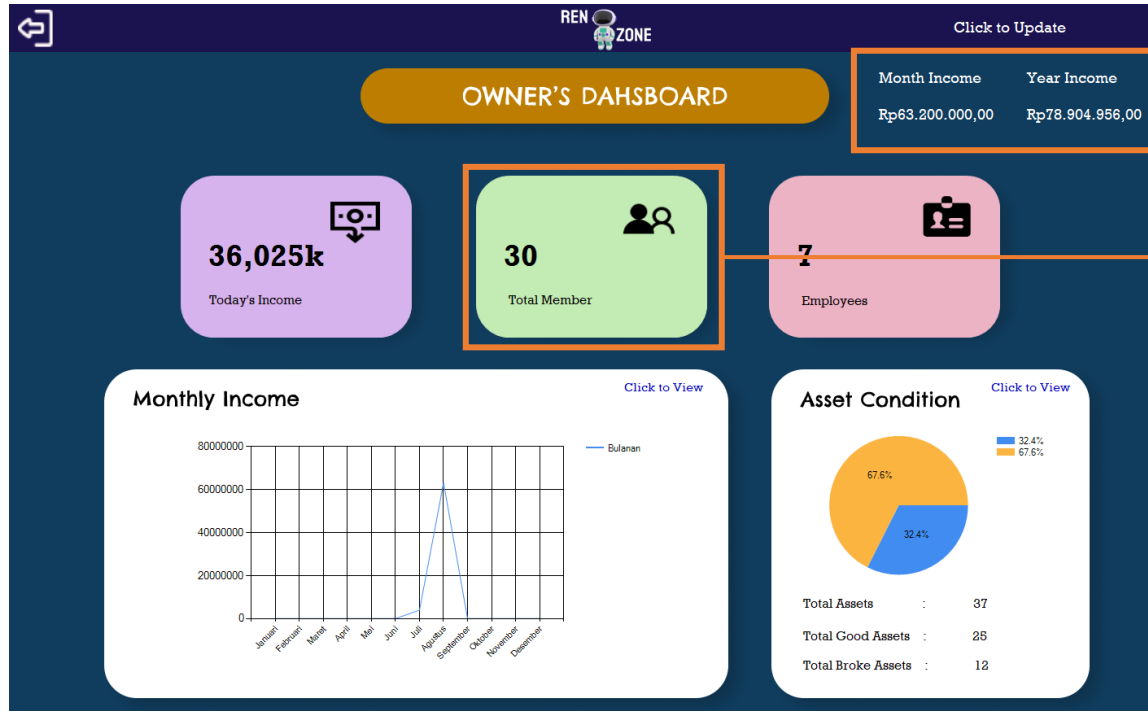
Old Password:

New Password:

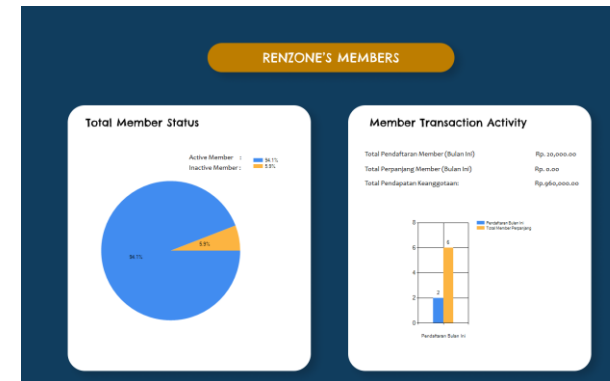
Type Again:

Buttons: Cancel, OK

3- Owner Role - Dashboard



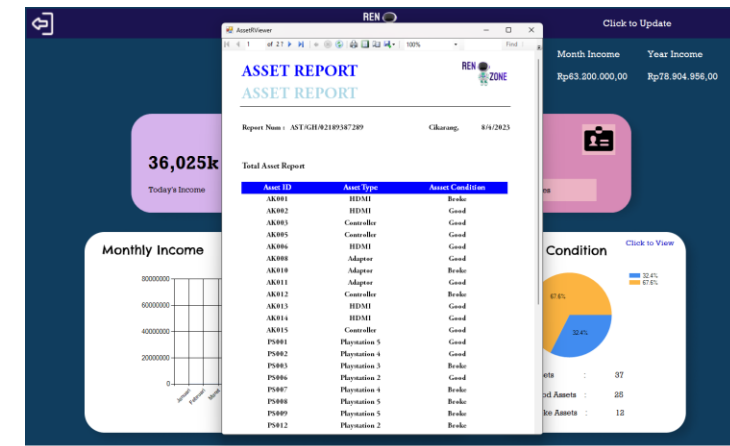
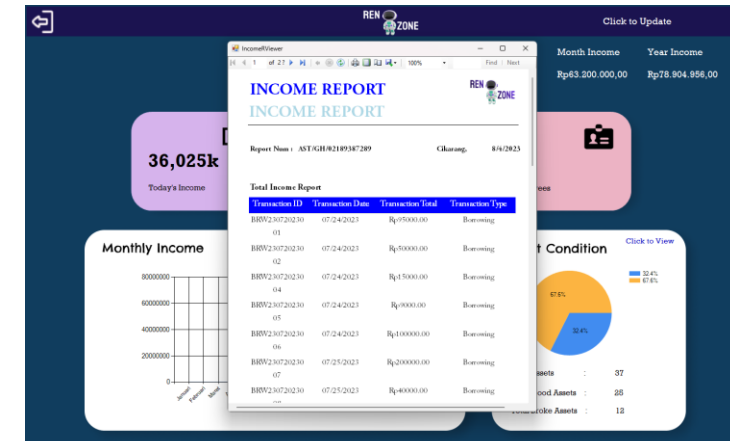
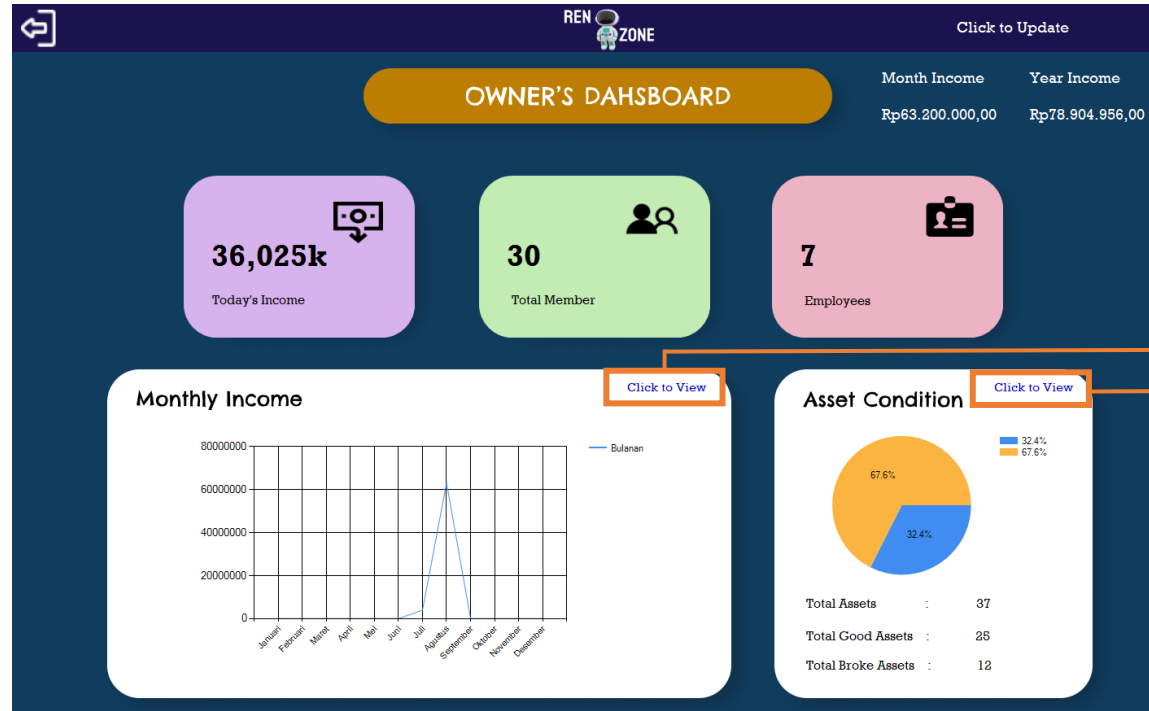
Menampilkan total pendapatan bulan terkini dan total pendapatan selama setahun belakangan



Scrolling ke dashboard yang isinya berkaitan dengan status member dan aktivitas transaksi member bulan ini

3- Owner Role - Dashboard

✓ Klik untuk menampilkan laporan pendapatan dari 4 transaksi



✓ Klik untuk menampilkan laporan kondisi keseluruhan asset yang dimiliki

3- Owner Role – CRUD Employee

- ✓ Scrolling ke bagian *Manage Data Employee*
- ✓ Mengisi semua *textfield* yang kosong dengan data yang diperlukan



The **EMPLOYEE** management interface includes a form for adding or editing an employee and a table of existing employees.

Employee Form Fields:

- Employee ID: KRY014
- Name: Nisa
- Address: Babakan
- Phone Number: 0813426456245

Employee Table:

| Employee ID | Employee Name | Address | Phone Number | Username | Profile Picture | Update | Delete |
|-------------|---------------|--------------|---------------|----------|-----------------|--------|--------|
| KRY001 | Renzona | Bekasi | 081213456 | renzone | | | |
| KRY002 | Aurel | Bekasi | 08123456789 | aurel | | | |
| KRY003 | Khanunissa | Babakan | 08190812772 | nisa | | | |
| KRY005 | Adinda | Lembah Hijau | 081252346299 | Rizka | | | |
| KRY010 | Ninda | Bekasi | 0807345678456 | ninda | | | |
| KRY011 | Fahhan | Tambun | 0801273543254 | fahhan | | | |
| KRY013 | Sato | Satu | 0345634950845 | aurel | | | |

The login form includes the following fields:

- Username: nisis
- Password: *****
- Type Again: *****

3- Owner Role – CRUD Employee

The screenshot shows the 'EMPLOYEE' management interface. At the top, there's a title bar 'EMPLOYEE'. Below it, a form allows adding or editing an employee with fields for Employee ID, Name, Address, and Phone Number. To the right is a profile picture placeholder with a trash icon and a pencil icon. At the bottom, a table lists existing employees with columns for ID, Name, Address, Phone Number, Username, and Profile Picture. The table has a search bar and icons for edit and delete.

| Employee ID | Employee Name | Address | Phone Number | Username | Profile Picture |
|-------------|---------------|--------------|---------------|----------|-----------------|
| KRY001 | Renzone | bekasi | 081213455 | renzone | |
| KRY002 | Aurel | Bekasi | 08123456789 | aurel | |
| KRY003 | Khairunnisa | Babelan | 08190812772 | nisa | |
| KRY005 | Adzidi | Lembah Hijau | 081252346299 | Fikran | |
| KRY010 | Ninda | Bekasi | 0887345678456 | ninda | |
| KRY011 | Fahhan | Tanbun | 0881273543254 | fahhan | |
| KRY013 | Satrio | Satu | 0345834958845 | aurel | |

✓ Klik icon 'trash' untuk *delete* data, akan muncul *Confirmation Message*

✓ Klik icon 'pencil' untuk *update* data, data yang bisa di-*update* akan tampil di *textfield*

This screenshot shows the form for updating an employee's details. It includes fields for Employee ID, Name, Address, and Phone Number. At the bottom, there are buttons for 'Cancel', 'Save', and 'Change Acc'.

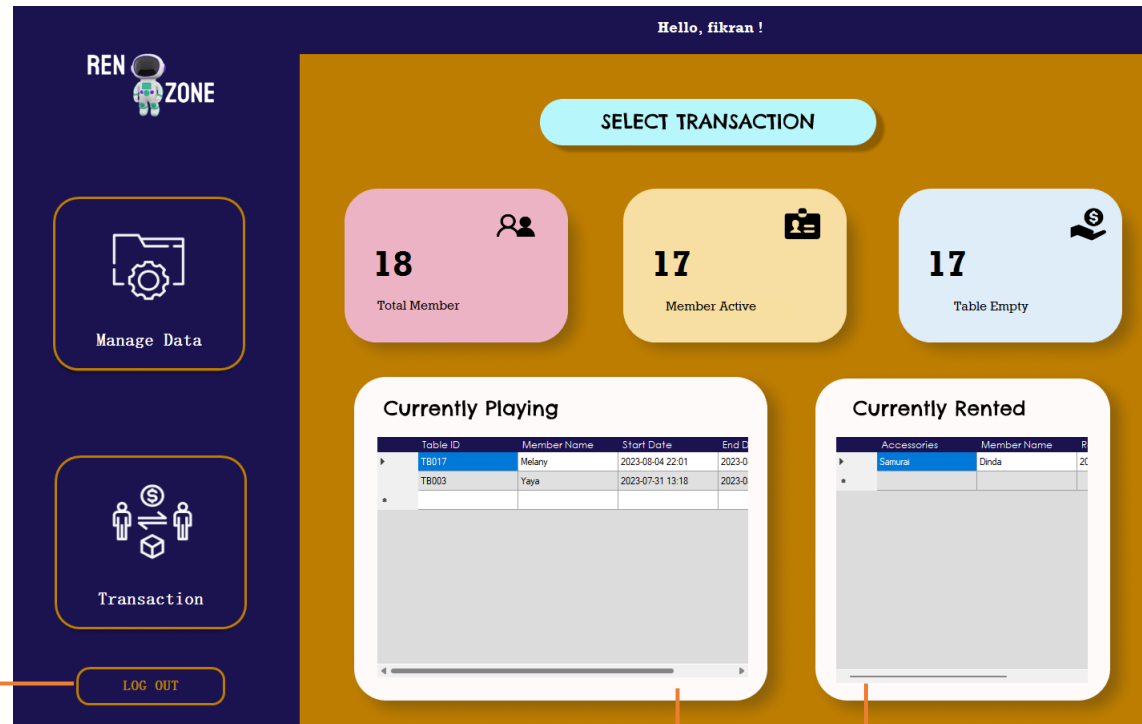
✓ Klik 'Change Acc' untuk *update* akun *employee*, kemudian klik 'Save' untuk *menyimpan* perubahan

This screenshot shows the form for updating an employee's account. It includes fields for Username, Old Password, Password, and Type Again. At the bottom, there are buttons for 'Prev' and 'Save'.

4- Employee Role - Dashboard

Tampilan setelah masuk sebagai
'Employee'

- ✓ Button 'Manage Data' untuk masuk ke menu CRUD
- ✓ Button 'Transaction' untuk masuk ke menu Transaksi
- ✓ Button untuk logout, kembali ke Login Page



- ✓ Tabel yang menampilkan data meja yang di rental saat ini

- ✓ Tiga panel teratas menampilkan informasi jumlah member terdaftar, jumlah member yang berstatus aktif, serta total meja yang belum di sewa

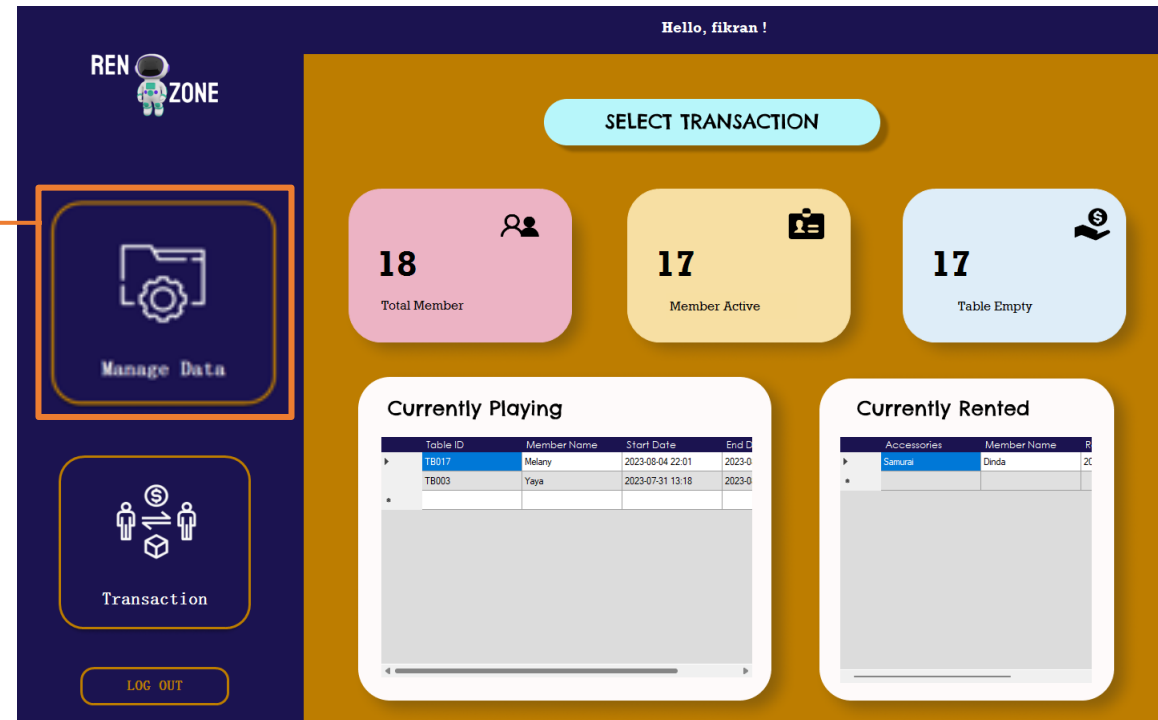
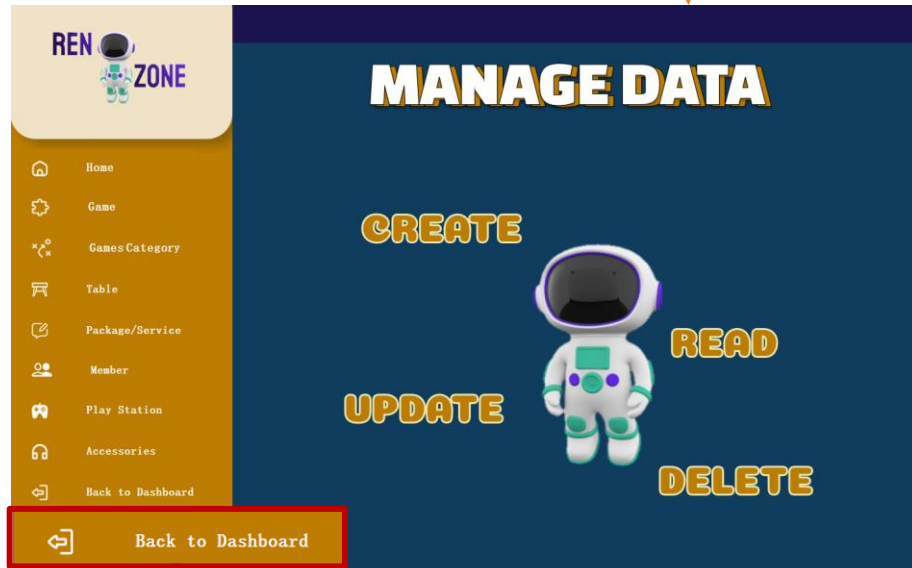
- ✓ Tabel yang menampilkan data aksesoris yang di sewa (bawa pulang) saat ini

5- Employee Role - CRUD

Tampilan setelah masuk sebagai
'Employee'



Klik button 'Manage Data' untuk masuk ke menu CRUD, di bawah ini tampilan 'Home' dari menu 'Manage Data'



Klik button 'Back to Dashboard' untuk kembali ke dashboard page

5- Employee Role – CRUD Game

Tampilan halaman CRUD
Game

The screenshot displays the 'Game' management interface. On the left is a sidebar with navigation links: Home, Game, Games Category, Table, Package/Service, Member, Play Station, Accessories, and Back to Dashboard. The main area contains a form for adding or editing a game. The form fields include: ID Game (GM014), Name (PES Seri III), Description (Football game), Release Date (2015-03-03), Add Categories (Sports, Soccer), and PS Type (Playstation 4). There are 'Cancel' and 'Save' buttons at the bottom of the form. To the right of the form is a 'GAME' button and an 'AddCategory' dialog box showing a list of game categories with checkboxes. Below the form is a table listing games with columns: Game ID, Game Name, Description, Release Date, PS Type, Categories, Update, and Delete. The table contains 7 rows of data. A search bar is located above the table. Arrows point from the instructions to specific elements: 'Cancel' button, search bar, 'Update' icon (pencil), and 'Delete' icon (trash).

| Game ID | Game Name | Description | Release Date | PS Type | Categories | Update | Delete |
|---------|--------------------|----------------------------|--------------|---------------|--------------------------|--------|--------|
| GM001 | FIFA 022 | Football games | 2023-07-29 | Playstation 2 | Action, Sport | | |
| GM002 | PES | Football Game | 2023-07-02 | Playstation 3 | Action, Sport | | |
| GM003 | God of War | Clash game | 2019-07-17 | Playstation 4 | Action, Horror | | |
| GM004 | Grand Theft Auto V | Fictionally City in Los... | 2010-04-01 | Playstation 5 | Action, Adventure, Op... | | |
| GM005 | Clash Royale | Clash Game | 2023-07-22 | Playstation 3 | Adventure, Role Playing | | |
| GM006 | Kratos | Action | 2023-07-22 | Playstation 3 | Adventure | | |
| GM007 | God of War | Clash game | 2019-07-17 | Playstation 4 | Action, Horror | | |

- ✓ Klik menu 'Game' di side bar
- ✓ Untuk *Create*, isi semua textfield yang kosong, kemudian klik *button 'Save'*
- ✓ Untuk *Update*, klik icon 'pencil' pada data yang ingin di-update, lakukan perubahan yang diinginkan, klik 'Save'
- ✓ Untuk *Delete*, klik icon 'trash' pada data yang ingin dihapus, akan muncul *Confirmation Delete*, klik OK
- ✓ Ketik kata yang ingin di cari di kolom ini

✓ Klik *button 'Cancel'* untuk membatalkan, *textfield* akan kembali kosong

5- Employee Role – CRUD Game Category

Tampilan halaman CRUD
Game Category

| Category ID | Category Name | Update | Delete |
|-------------|---------------|--------|--------|
| T001 | Action | | |
| T002 | Adventure | | |
| T003 | Horror | | |
| T004 | Open World | | |
| T005 | Role Playing | | |
| T006 | Sports | | |
| T007 | Soccer | | |

- ✓ Klik menu '*Game Category*' di side bar
- ✓ Untuk *Create*, isi semua textfield yang kosong, kemudian klik button '*Save*'
- ✓ Untuk *Update*, klik icon '*pencil*' pada data yang ingin di-*update*, lakukan perubahan yang diinginkan, klik '*Save*'
- ✓ Untuk *Delete*, klik icon '*trash*' pada data yang ingin dihapus, akan muncul *Confirmation Delete*, klik *OK*
- ✓ Ketik kata yang ingin di cari di kolom ini

✓ Klik button '*Cancel*' untuk membatalkan, textfield akan kembali kosong

5- Employee Role – CRUD Table

Tampilan halaman CRUD
Table

The screenshot displays the 'Table' management interface in the RENZONE application. On the left is a sidebar with navigation links: Home, Game, Games Category, Table, Package/Service, Member, PlayStation, Accessories, and Back to Dashboard. The main area contains a form for adding or updating table data, a 'TABLE' button, and a table of existing data.

Form Fields:

- ID Table: TB002
- ID PS: 555-999
- Name of TV: Sharp
- Description: Front area

Buttons: Cancel, Save

TABLE Button: AddIDPS

Serial Number PS Dialog: 555-999, 777-888, Cancel, OK

Table Data:

| Table ID | PS ID | Television | Description | Update | Delete |
|----------|-------|------------|-------------|--------|--------|
| TB002 | PS003 | Sharp | | | |
| TB003 | PS009 | Sony | | | |
| TB004 | PS007 | LG | | | |
| TB005 | PS006 | Samsung | desk | | |
| TB006 | PS014 | LG | nothing | | |
| TB007 | PS015 | samsung | down | | |
| TB008 | PS008 | Samsung | front area | | |

✓ Klik button 'Cancel' untuk membatalkan, textfield akan kembali kosong

✓ Klik menu 'Table' di side bar

✓ Untuk *Create*, isi semua textfield yang kosong, kemudian klik button 'Save'

✓ Untuk *Update*, klik icon 'pencil' pada data yang ingin di-update, lakukan perubahan yang diinginkan, klik 'Save'

✓ Untuk *Delete*, klik icon 'trash' pada data yang ingin dihapus, akan muncul *Confirmation Delete*, klik OK

✓ Ketik kata yang ingin di cari di kolom ini

5- Employee Role – CRUD Service

Tampilan halaman CRUD
Package/Service

The screenshot displays the 'PACKAGE/SERVICE' management interface. On the left is a sidebar with navigation links: Home, Game, Games Category, Table, Package/Service (highlighted), Member, PlayStation, Accessories, and Back to Dashboard. The main area contains a form for creating or editing a package and a table of existing packages.

Form Fields:

- Package ID: PC013
- Package Name: Weekend Warrior
- Package Type: All
- Description: offers extended rental periods
- Duration: 2 (Hours)
- Cost: Rp. 4000
- PS Type: Playstation 3

Buttons: Cancel, Save

Table:

| Package ID | Package Name | Description | Duration | Cost | Package Type | PS Type | Update | Delete |
|------------|---------------|-----------------------|----------|------------|--------------|---------------|--------|--------|
| PC001 | Silver | More Affordable | 2 | Rp. 5,000 | Member | Playstation 2 | | |
| PC002 | Gold | Exclusive game a... | 3 | Rp. 6,000 | All | Playstation 4 | | |
| PC007 | Superior | featuring premium... | 2 | Rp. 9,000 | All | Playstation 5 | | |
| PC011 | Platinum 2 | available for ever... | 5 | Rp. 12,000 | Member | Playstation 3 | | |
| PC012 | Jum'at Berkah | for every Jum'at | 2 | Rp. 3,000 | All | Playstation 2 | | |
| PC013 | Weekend Wa... | offers extended re... | 2 | Rp. 4,000 | All | Playstation 3 | | |

✓ Klik button 'Cancel' untuk membatalkan, *textfield* akan kembali kosong

✓ Klik menu 'Package/Service' di *side bar*

✓ Untuk *Create*, isi semua *textfield* yang kosong, kemudian klik button 'Save'

✓ Untuk *Update*, klik icon 'pencil' pada data yang ingin di-update, lakukan perubahan yang diinginkan, klik 'Save'

✓ Untuk *Delete*, klik icon 'trash' pada data yang ingin dihapus, akan muncul *Confirmation Delete*, klik OK

✓ Ketik kata yang ingin di cari di kolom ini

5- Employee Role – CRUD Play Station

Tampilan halaman CRUD
Play Station

The screenshot displays the 'PLAY STATION' management interface. On the left is a sidebar with navigation links: Home, Game, Games Category, Table, Package/Service, Member, Play Station, Accessories, and Back to Dashboard. The main area contains a form for creating or updating a play station, a table of existing play stations, and a modal for selecting games.

Form Fields:

- ID PS: PS014
- Serial Num.: 345-998
- Description: 2019 edition
- PS Type: Playstation 3
- Rental Price: Rp. 75000
- Game Name: 3
- Condition: Good

Buttons: Cancel, Save

Modal: Games

- ✓ PES II
- ✓ Clash Royal
- ✓ Kratos

Table:

| PS ID | Serial Number | Description | Rental Price | PS Type | PS Condition | Game Total | Update | Delete |
|-------|---------------|--------------|--------------|---------------|--------------|------------|--------|--------|
| PS002 | 423556 | 2019 edition | Rp. 100.000 | Playstation 4 | Good | 3 | | |
| PS003 | 396123 | 2017 edition | Rp. 75.000 | Playstation 3 | Broke | 2 | | |
| PS006 | 296337 | 2014 edition | Rp. 50.000 | Playstation 2 | Good | 2 | | |
| PS007 | 477193 | 2023 edition | Rp. 100.000 | Playstation 4 | Broke | 2 | | |
| PS008 | 523390 | 2022 edition | Rp. 125.000 | Playstation 5 | Broke | 2 | | |
| PS009 | 524123 | 2021 edition | Rp. 125.000 | Playstation 5 | Broke | 2 | | |

- ✓ Klik menu 'Play Station' di side bar
- ✓ Untuk *Create*, isi semua textfield yang kosong, kemudian klik button 'Save'
- ✓ Untuk *Update*, klik icon 'pencil' pada data yang ingin di-update, lakukan perubahan yang diinginkan, klik 'Save'
- ✓ Untuk *Delete*, klik icon 'trash' pada data yang ingin dihapus, akan muncul *Confirmation Delete*, klik OK
- ✓ Ketik kata yang ingin di cari di kolom ini

✓ Klik button 'Cancel' untuk membatalkan, textfield akan kembali kosong

5- Employee Role- CRUD Accessories

Tampilan halaman CRUD
Accessories

ACCESSORIES

ID Accessories: AK013
Name: HDMI Audio Extractor
Rental Price: Rp. 20000
Type: HDMI
Condition: Good

Cancel Save

| Accessories ID | Name | Rental Price | Type | Condition | Update | Delete |
|----------------|--------------------------|--------------|------------|-----------|--------|--------|
| AK000 | HDMI Cable | Rp. 10.000 | HDMI | Broke | | |
| AK000 | HDMI Extender Cable | Rp. 20.000 | HDMI | Good | | |
| AK000 | Controller Silicone Case | Rp. 30.000 | Controller | Good | | |
| AK000 | Controller Grips | Rp. 12.000 | Controller | Good | | |
| AK000 | HDMI Cable Series B | Rp. 18.000 | HDMI | Good | | |
| AK000 | Universal Adaptor Kit | Rp. 20.000 | Adaptor | Good | | |
| AK011 | Cable Adaptor V2.0 | Rp. 20.000 | Adaptor | Broke | | |

- ✓ Klik menu 'Accessories' di *side bar*
- ✓ Untuk *Create*, isi semua textfield yang kosong, kemudian klik *button 'Save'*
- ✓ Untuk *Update*, klik *icon 'pencil'* pada data yang ingin di-*update*, lakukan perubahan yang diinginkan, klik 'Save'
- ✓ Untuk *Delete*, klik *icon 'trash'* pada data yang ingin dihapus, akan muncul *Confirmation Delete*, klik OK
- ✓ Ketik kata yang ingin di cari di kolom ini

- ✓ Klik *button 'Cancel'* untuk membatalkan, *textfield* akan kembali kosong

5- Employee Role – CRUD Member

Tampilan halaman CRUD
Member

REN ZONE

MEMBER

Member ID: #B0041
Name: Aulia
Address: Babelan
Phone Num.: 0812353663663
Status: Active
Regist. Date: 2023-08-05

Cancel Transaction

| Member ID | Member Name | Address | Phone Number | Regist. Date | Status | Update |
|-----------|-------------|-----------|---------------|--------------|----------|--------|
| #B0001 | Taya | Lampung | 081236477732 | 2023-07-11 | Active | |
| #B0003 | Ninda | Bekasi | 081293749923 | 2023-07-30 | Active | |
| #B0006 | Melany | Jakarta | 081621653577 | 2023-02-17 | Inactive | |
| #B0007 | Fadila | VGH | 081723156238 | 2023-02-17 | Inactive | |
| #B0010 | Tata | Tangerang | 081267327468 | 2023-02-17 | Inactive | |
| #B0014 | Riza | Tegal | 087812658854 | 2023-04-19 | Inactive | |
| #B0016 | Sentrisun | Kabupaten | 0867621952146 | 2023-07-19 | Active | |

- ✓ Klik menu '*Member*' di *side bar*
- ✓ Untuk *Create*, isi semua *textfield* yang kosong, kemudian klik *button* '*Transaction*' untuk masuk ke Transaksi Member
- ✓ Ketik kata yang ingin di cari di kolom ini

- ✓ Klik *button* '*Cancel*' untuk membatalkan, *textfield* akan kembali kosong

5- Employee Role

Tampilan halaman CRUD

Member

Member ID: MB0001
Name: Yaya Murnidayati
Address: Lampung Tengah
Phone Num.: 081236477732
Status: Active
Regist. Date: 2023-07-11

Cancel Save

| Member ID | Member Name | Address | Phone Number | Regist. Date | Status | Update | Delete |
|-----------|-------------|-----------|--------------|--------------|----------|--------|--------|
| MB0001 | Yaya | Lampung | 081236477732 | 2023-07-11 | Active | | |
| MB0003 | Ninda | Bekasi | 081293749923 | 2023-07-30 | Active | | |
| MB0006 | Melany | Jakarta | 081621653577 | 2023-02-17 | Inactive | | |
| MB0007 | Fadila | VGH | 081723156238 | 2023-02-17 | Inactive | | |
| MB0010 | Tata | Tangerang | 081267327468 | 2023-02-17 | Inactive | | |
| MB0014 | Diva | Tegal | 087819658854 | 2023-04-10 | Inactive | | |



Untuk *Delete*, klik icon 'trash' pada data yang ingin dihapus, akan muncul *Confirmation Delete*, klik *OK*



Untuk *Update* data member **Active**, klik icon 'pencil' pada data yang ingin di-update, lakukan perubahan yang diinginkan, klik 'Save'

Phone Num.: 081236477732
Status: Active
Regist. Date: 2023-07-11

Cancel Transaction

| Member ID | Member Name | Address | Phone Number | Regist. Date | Status | Update | Delete |
|-----------|-------------|---------|--------------|--------------|----------|--------|--------|
| MB0001 | Yaya | Lampung | 081236477732 | 2023-07-11 | Active | | |
| MB0003 | Ninda | Bekasi | 081293749923 | 2023-07-30 | Active | | |
| MB0006 | Melany | Jakarta | 081621653577 | 2023-02-17 | Inactive | | |
| MB0007 | Fadila | VGH | 081723156238 | 2023-02-17 | Inactive | | |

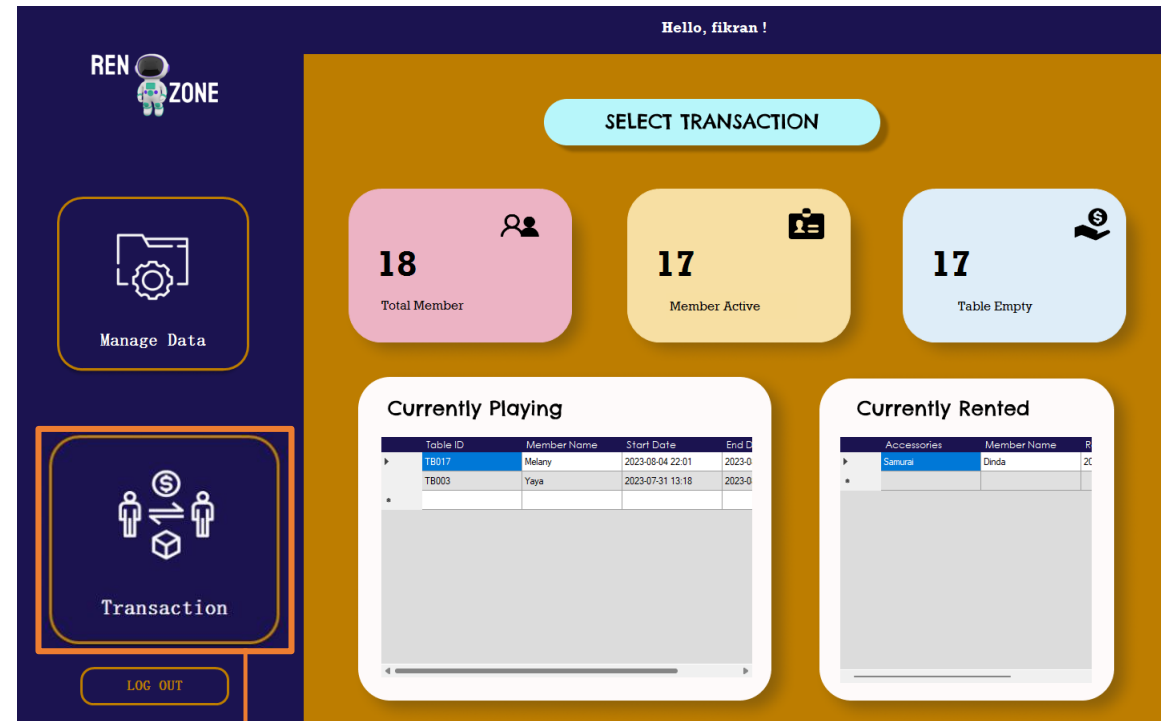
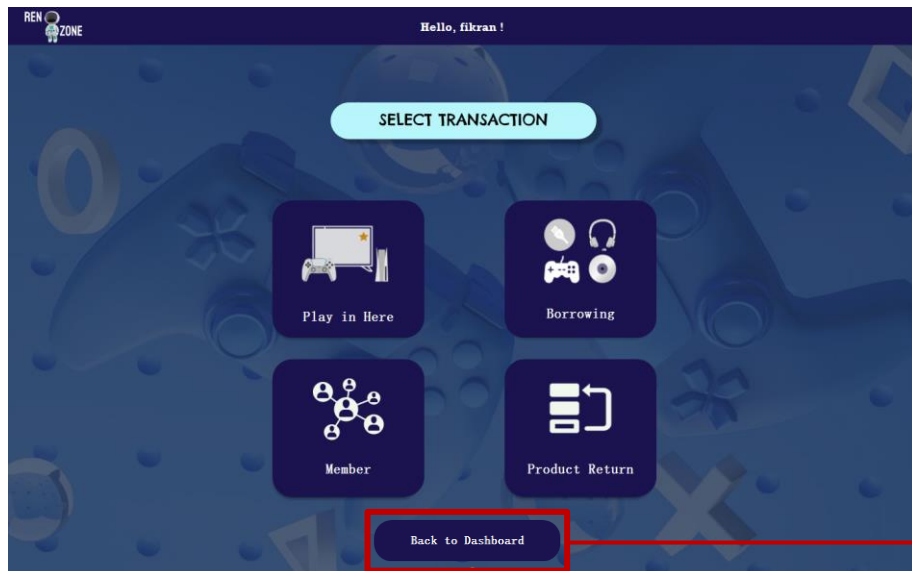


Untuk *Update* data member **Inactive**, klik icon 'pencil' pada data yang ingin di-update, ubah status menjadi **Active**, kemudian klik button 'Transaction' untuk masuk ke Transaksi Member untuk melakukan pembayaran perpanjangan member

5- Employee Role – Transaction Menu

Tampilan setelah masuk sebagai
'Employee'

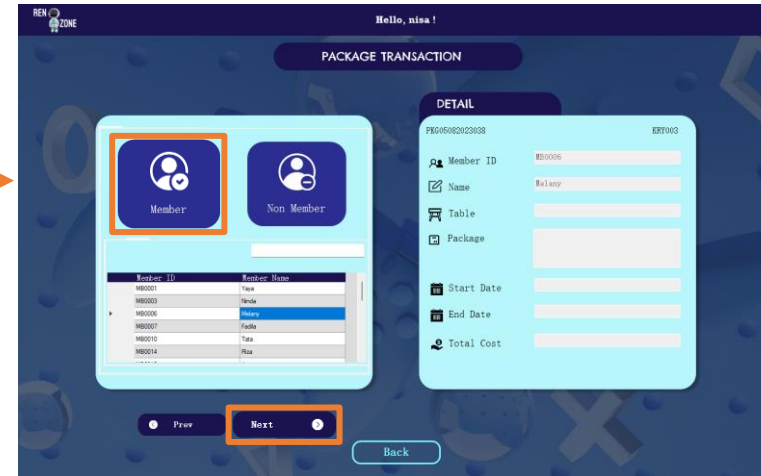
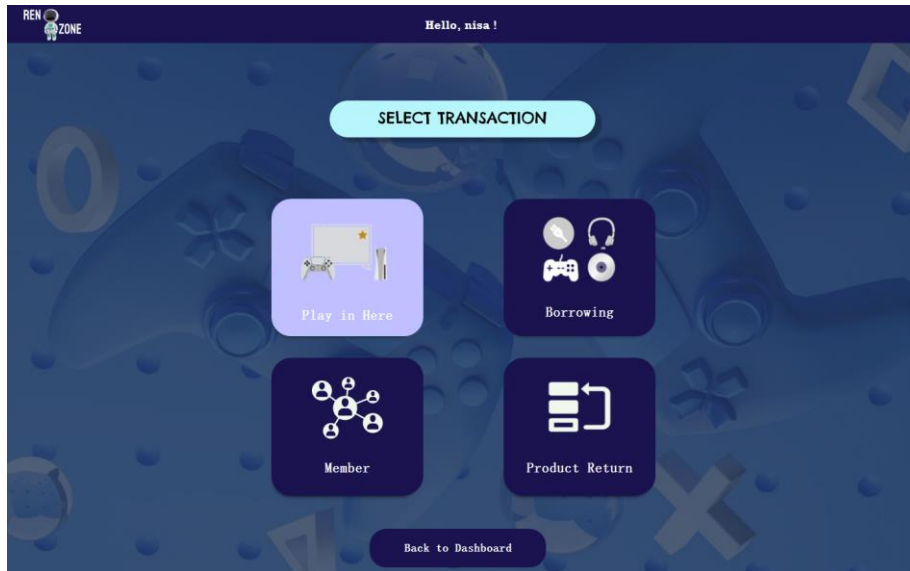
- ✓ Klik button 'Transaction' untuk masuk ke menu Transaksi, di bawah ini tampilan utama dari menu 'Transaction'



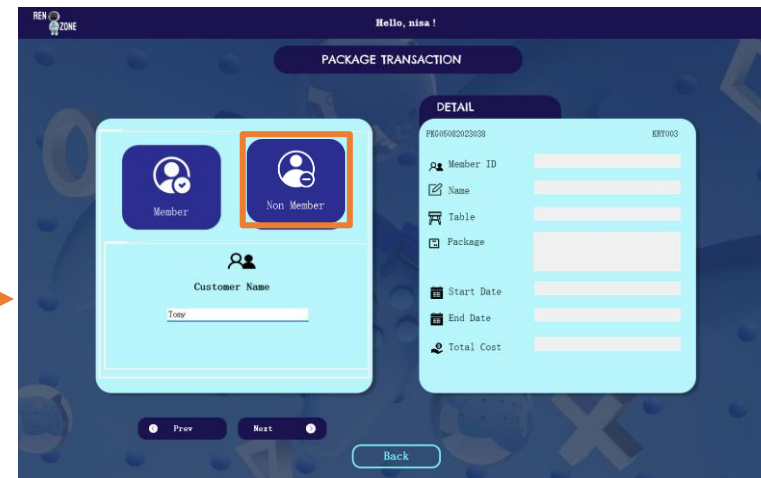
- ✓ Klik button 'Back to Dashboard' untuk kembali ke Employee Dashboard

5- Employee Role – Package Trans

Tampilan setelah masuk menu Transaksi



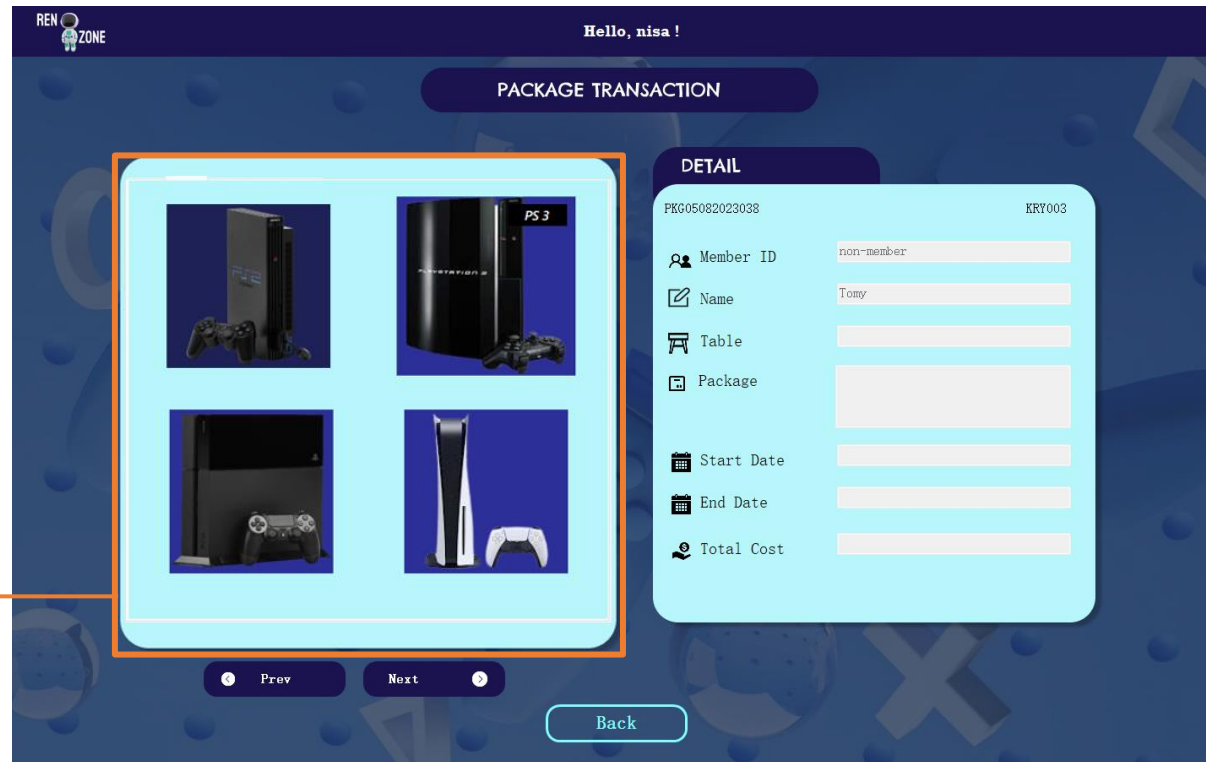
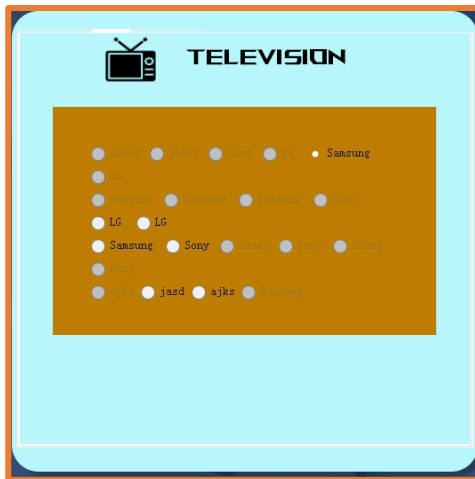
✓ Klik button 'Member' untuk memilih nama member **Active** klik 'Next'



✓ Klik button 'Non Member' untuk meng-input nama pelanggan yang bukan member **Active**, klik 'Next'

5- Employee Role – Package Trans

- ✓ Klik *button* dari jenis PS yang ingin di rental, kemudian klik 'Next'
- ✓ Pilih meja berdasarkan jenis tv, klik 'Next'



- ✓ Klik kolom 'Add' berwarna hijau untuk menambah kuantitas dari jenis package yang tersedia, dan kolom 'Reduce' berwarna merah untuk mengurangi, klik 'Next'



5- Employee Role – Package Trans

Hello, nisa !

PACKAGE TRANSACTION

PAYMENT

Pay amount

Change

DETAIL

PKG05082023038 KRY003

Member ID

Name

Table

Package

Start Date

End Date

Total Cost

Prev Next Back

✓ Isi nominal pembayaran berdasarkan *Total Cost*, klik 'Save'

✓ Muncul struk seperti di samping

✓ Klik *button 'Back'* untuk kembali ke tampilan utama menu Transaksi

Struk_Paket_View

REN ZONE

Jl. Kanaya Blok. B No. 13, Bahagia, Babelan, Bekasi

8/5/2023
12:00:00 AM

PKG31072023037

CASH RECEIPT

| Description | Price |
|----------------|-------------|
| -VR Experience | Rp.15000.00 |

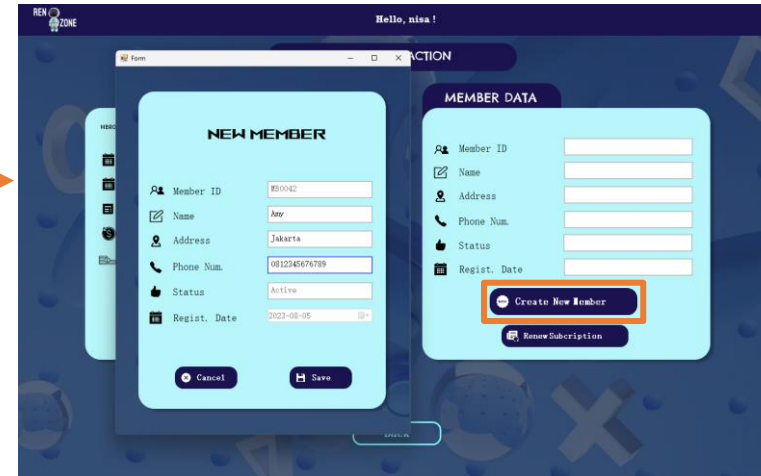
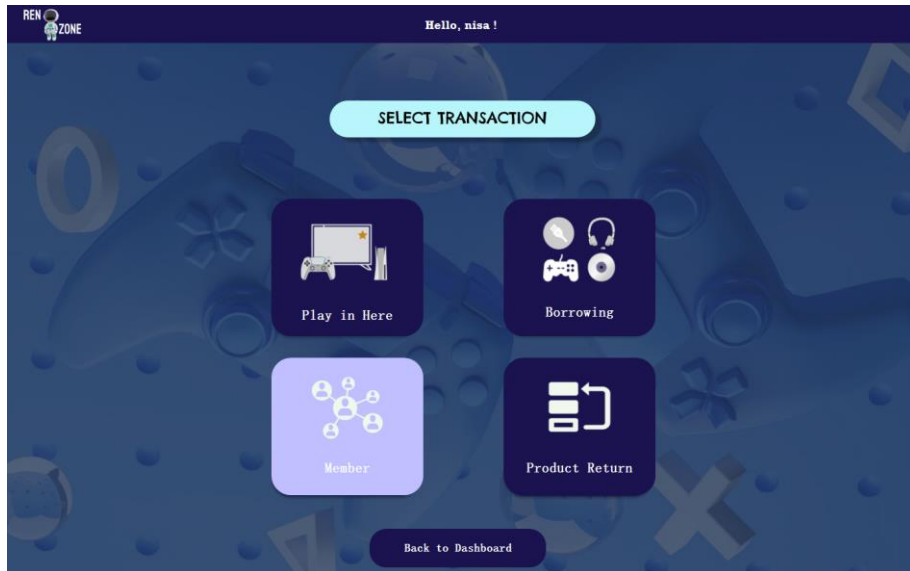
| | |
|--------|---------|
| TOTAL | Rp48000 |
| Cash | Rp50000 |
| Change | Rp2000 |

2023-08-04 22:01 UNTIL 2023-08-01 07:44

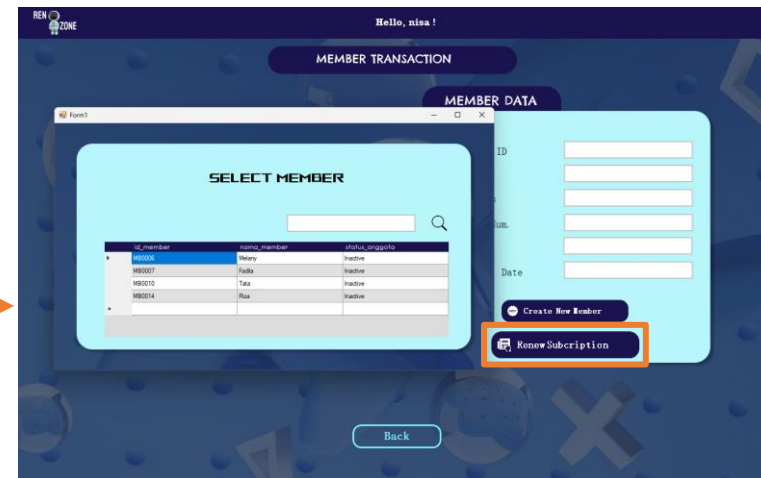
THANK you !!!

5- Employee Role – Member Trans

Tampilan setelah masuk menu Transaksi



- ✓ Klik *button 'Create New Member'*
- ✓ Isi data calon *member* pada *field* kosong di *pop up* yang tampil



- ✓ Klik *button 'Renew Subscription'*
- ✓ Pilih *member Inactive* yang tampil di *pop up* untuk di perpanjang

5- Employee Role – Member Trans

RENZONE Hello, nisa !

MEMBER TRANSACTION

MBR05082023081 KRY003

Start Date: 2023-08-05

End Date: 2023-09-05

Total Cost: Rp. 10000

Total Payment: Rp. 20000

Change: Rp. 10000

Cancel Save

MEMBER DATA

Member ID: MB0007

Name: Fadila

Address: VGH

Phone Num.: 081723156238

Status: Active

Regist. Date: Feb 17 2023 12:00AM

Back



Isi nominal pembayaran berdasarkan *Total Cost*, klik 'Save'



Muncul struk seperti di samping



Klik *button 'Back'* untuk kembali ke tampilan utama menu Transaksi

RENZONE

Jl. Kanaya Blok. B No. 13, Bahagia, Babelan, Bekasi

8/5/2023 12:00:00 AM

MBR31072023077 KRY005

CASH RECEIPT

| Member Subscription | Price |
|---------------------|------------|
| MB0010 | Rp10000.00 |
| ***** | |
| TOTAL | Rp10000.00 |
| Cash | Rp20000.00 |
| Change | Rp10000.00 |

07/31/2023 UNTIL 08/31/2023

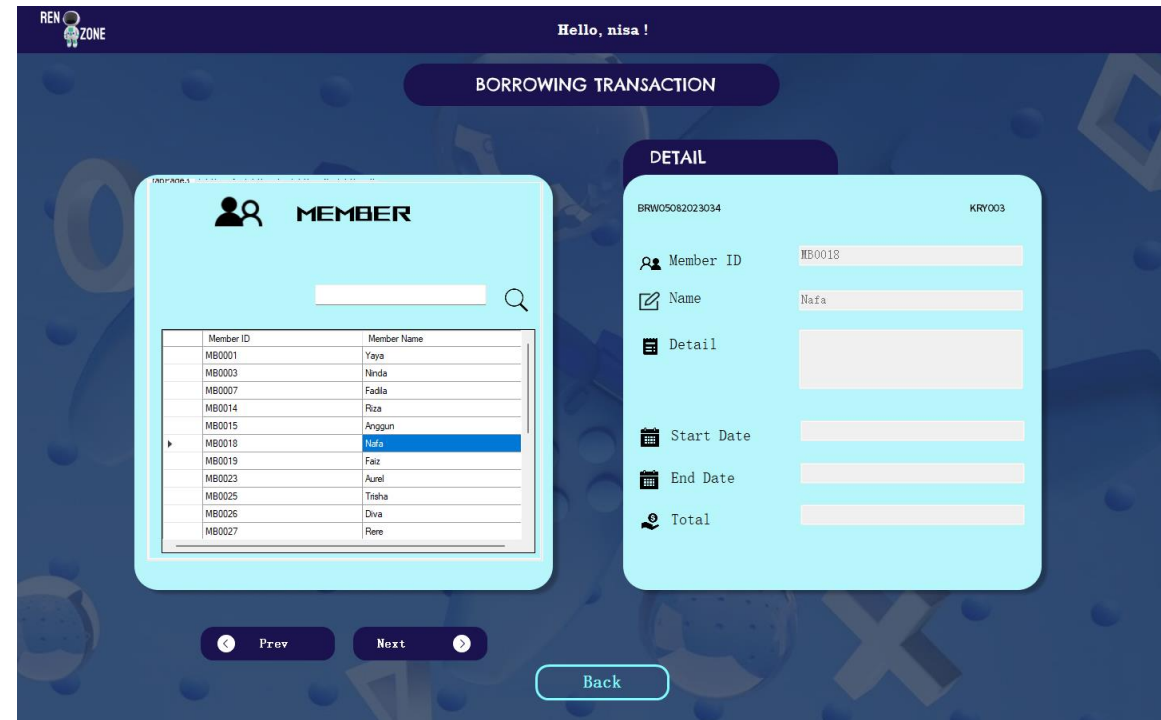
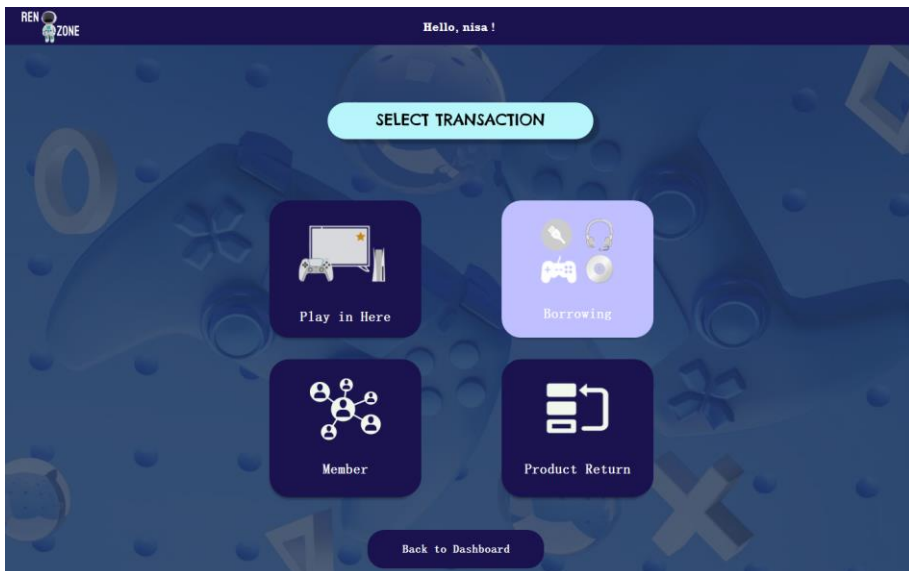
THANK you !!!

5- Employee Role – Borrowing Trans

Tampilan setelah masuk ke menu
'Transaction'



Klik button 'Borrowing' untuk masuk ke menu Transaksi Peminjaman aksesoris yang di bawa pulang oleh member **Active**, di bawah ini tampilan utama dari menu 'Borrowing Transaction'



5- Employee Role – Borrowing Trans

- ✓ Pilih nama Member **Active**, klik 'Next'

REN ZONE Hello, nisa!

BORROWING TRANSACTION

MEMBER

| Member ID | Member Name |
|-----------|-------------|
| MB0001 | Yaya |
| MB0003 | Nanda |
| MB0007 | Fadila |
| MB0014 | Riza |
| MB0015 | Anggun |
| MB0018 | Nafa |
| MB0019 | Rani |
| MB0023 | Azzul |
| MB0025 | Tasha |
| MB0026 | Diva |
| MB0027 | Rani |

DETAIL

BRW05082023034 KRY003

Member ID MB0018

Name Nafa

Detail

Start Date

End Date

Total

Prev Next Back

REN ZONE Hello, nisa!

BORROWING TRANSACTION

PS

DETAIL

BRW05082023034 KRY003

Member ID MB0018

Name Nafa

Detail

Start Date

End Date

Total

Prev Next Back

REN ZONE Hello, nisa!

BORROWING TRANSACTION

ACCESSORIES

DETAIL

BRW05082023034 KRY003

Member ID MB0018

Name Nafa

Detail

Start Date

End Date

Total

Prev Next Back

- ✓ Pilih jenis ps, klik 'Next'

- ✓ Pilih detail ps, , klik 'Next'

DETAILS

- ✓ Pilih jenis aksesoris, klik 'Next'

- ✓ Pilih detail aksesoris, klik 'Next'

DETAILS

5- Employee Role – Borrowing Trans

REN ZONE Hello, nisa !

BORROWING TRANSACTION

DETAIL

BRW05082023033 KRY003

Member ID MB0018

Name Nafa

Detail 289-997, Controller Silicone Case

Start Date 2023-08-07

End Date 2023-08-09

Total Rp. 310000

Loan Duration 48 Jam

KTP Photo MB0018_ktp Add

Pay Amount Rp. 350000

Change Rp. 40000

Add More Save

Prev Next Back



Isi nominal pembayaran berdasarkan *Total*, klik 'Save'



Muncul struk seperti di samping



Klik *button 'Add More'* untuk menambah aksesoris/ps yang dipinjam



Klik *button 'Back'* untuk kembali ke tampilan utama menu Transaksi

Peminjaman_View

REN ZONE

Jl. Kanaya Blok. B No. 13, Bahagia, Babelan, Bekasi

8/5/2023 12:00:00 AM

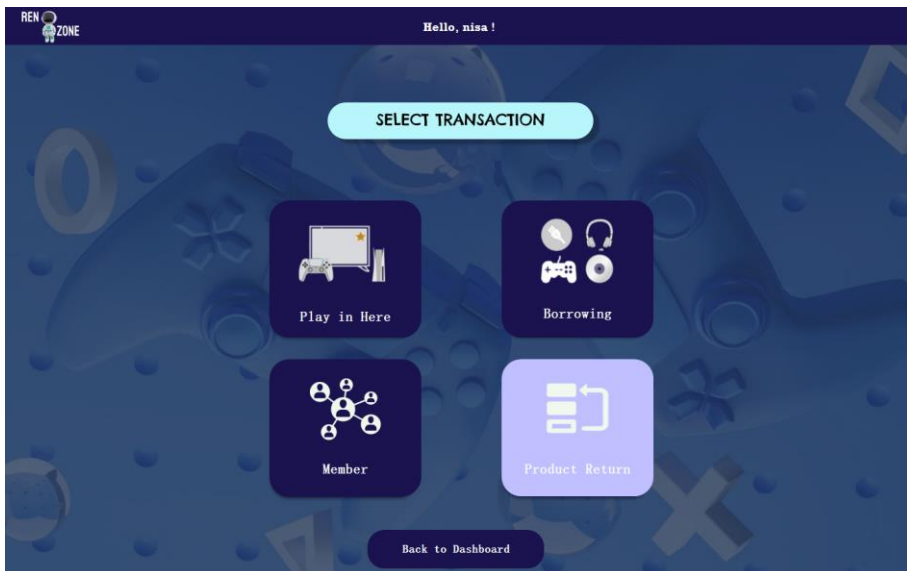
BRW05082023033 KRY003

CASH RECEIPT

| Asset Name | Asset Price |
|---------------------------|----------------|
| -Controller Silicone Case | Rp.30000.00 |
| -289-997 | Rp.125000.00 |
| ***** | |
| TOTAL | Rp310000.00 |
| Cash | Rp350000.00 |
| Change | Rp40000.00 |
| ***** | |
| 08/07/2023 | UNTIL 8/9/2023 |
| THANK YOU !!! | |

5- Employee Role – Return Trans

- ✓ Klik button 'Product Return' untuk masuk ke menu Transaksi Pengembalian aksesoris yang di bawa pulang, di bawah ini tampilan utama dari menu 'Return Transaction'



Tampilan setelah masuk ke menu
'Transaction'

The screenshot shows the 'RETURN TRANSACTION' form in the RENZONE application. The form is titled 'RETURN TRANSACTION' and has a 'Hello, nisa!' greeting. It contains several input fields and a table.

Item Details Table:

| Loan ID | Member ID | Accessories Details | PS Details |
|----------------|-----------|----------------------|------------|
| BRW23072023006 | MB0013 | | 355-253 |
| BRW23072023009 | MB0006 | HDMI Extender Cable | |
| BRW28072023021 | MB0007 | HDMI Extender Cable | 221-886 |
| BRW28072023023 | MB0006 | HDMI Audio Extractor | 394-444 |
| BRW28072023024 | MB0013 | | |
| BRW28072023026 | MB0018 | HDMI Audio Extractor | 343-990 |
| BRW30072023030 | MB0003 | | 555-999 |
| BRW31072023031 | MB0003 | | |
| BRW31072023032 | MB0035 | Samurai | |

Form Fields:

- Loan ID: BRW28072023023
- Return Date: 2023-08-05
- Return Status: On Time
- Item Details: HDMI Audio Extractor (Good/Broke)
- Fine Pay: Rp. 20000
- Pay Amount: Rp. 50000
- Change: Rp. 30000

Buttons: Cancel, Save, Back

5- Employee Role – Return Trans

REN ZONE Hello, nisa!

RETURN TRANSACTION

Item Details

| Loan ID | Member ID | Accessories Details | PS Details |
|----------------|-----------|----------------------|------------|
| BRW23072023006 | MB0013 | | 355-253 |
| BRW23072023009 | MB0006 | HDMI Extender Cable | |
| BRW28072023021 | MB0007 | HDMI Extender Cable | 221-886 |
| BRW28072023023 | MB0006 | HDMI Audio Extractor | 394-444 |
| BRW28072023024 | MB0013 | | |
| BRW28072023026 | MB0018 | HDMI Audio Extractor | 343-990 |
| BRW30072023030 | MB0003 | | 555-999 |
| BRW31072023031 | MB0003 | | |
| BRW31072023032 | MB0035 | Samurai | |

RTN05082023024 KRY003

Loan ID BRW28072023023

Return Date 2023-08-05

Return Status On Time

Item Details

HDMI Audio Extractor ☒ Good ☐ Broke

394-444 ☐ Good ☒ Broke

Fine Pay Rp. 20000

Pay Amount Rp. 50000

Change Rp. 30000

Cancel Save

Back



Isi nominal pembayaran denda berdasarkan *Fine Pay*, klik 'Save'



Muncul struk seperti di samping



Klik *button 'Back'* untuk kembali ke tampilan utama menu Transaksi

Pengembalian_View

REN ZONE

Jl. Kanaya Blok. B No. 13, Bahagia, Babelan, Bekasi

8/5/2023 12:00:00 AM

RTN05082023024 KRY003

CASH RECEIPT

| Asset Name | Condition |
|-----------------------|-----------|
| -HDMI Audio Extractor | -Good |
| -394-444 | -Broke |

TOTAL Rp20000.00

Cash Rp50000.00

Change Rp30000.00

THANK YOU !!!

5- Employee Role – Return Trans

RETURN TRANSACTION

Item Details

| Loan ID | Member ID | Accessories Details | PS Details |
|----------------|-----------|----------------------|------------|
| BRW23072023006 | MB0013 | | 355-253 |
| BRW23072023009 | MB0006 | HDMI Extender Cable | |
| BRW28072023021 | MB0007 | HDMI Extender Cable | 221-886 |
| BRW28072023023 | MB0006 | HDMI Audio Extractor | 394-444 |
| BRW28072023024 | MB0013 | | |
| BRW28072023026 | MB0018 | HDMI Audio Extractor | 343-990 |
| BRW30072023030 | MB0003 | | 555-999 |
| BRW31072023031 | MB0003 | | |
| BRW31072023032 | MB0035 | Samurai | |

Item Details

HDMI Audio Extractor ☒ Good ☐ Broke

394-444 ☐ Good ☒ Broke

Fine Pay Rp. 20000

Pay Amount Rp. 50000

Change Rp. 30000

Cancel Save

Back

✓ Isi nominal pembayaran denda berdasarkan *Fine Pay*, klik 'Save'

✓ Muncul struk seperti di samping

✓ Klik *button 'Back'* untuk kembali ke tampilan utama menu Transaksi

Pengembalian_View

REN ZONE

Jl. Kanaya Blok. B No. 13, Bahagia, Babelan, Bekasi

8/5/2023 12:00:00 AM

RTN05082023024 KRY003

CASH RECEIPT

| Asset Name | Condition |
|-----------------------|-----------|
| -HDMI Audio Extractor | -Good |
| -394-444 | -Broke |

TOTAL Rp20000.00

Cash Rp50000.00

Change Rp30000.00

THANK YOU !!!

THANK YOU !!