



# SALES DASHBOARD

SUPERMARKET SHOP

SALE TYPE

Direct Sales

PAYMENT MODE

All



YEAR

☐ 2021

☐ 2022

TOTAL SALES

20K



TOTAL PROFIT

3K



PROFIT %

20%



TOP PRODUCT

18 Ft

3K



TOP CATEGORY

7K



MONTH

☐ Jan

☐ Feb

☐ Mar

☐ Apr

☐ May

☐ Jun

☐ Jul

☐ Aug

☐ Sep

☐ Oct

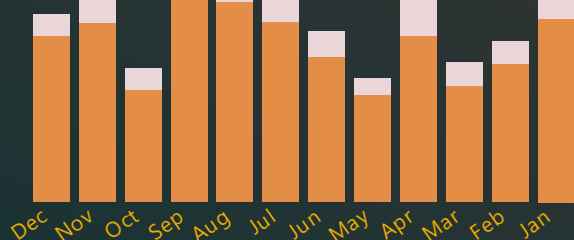


MONTHLY

Sum of Total Selling Value Profit

20K

0K



PRODUCT

Product42

Product17

Product32

Product41

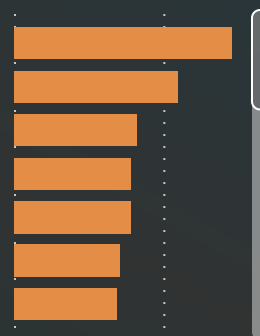
Product31

Product22

Product03

0K

2K

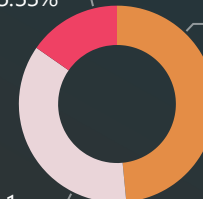


SALES TYPE

15.33%

36.1...

S... Direct Sales



DAILY

Total Selling Value

5K

0K

0

5

10

15

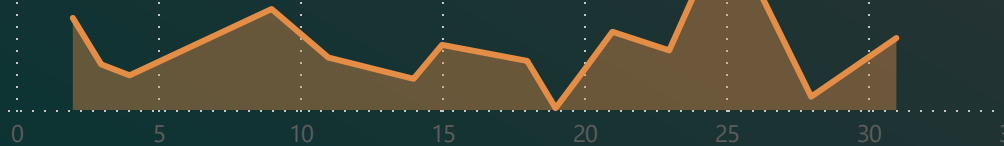
20

25

30

35

Day



PAYMENT MODE

48....

P...

Cash

Online



CATEGORY

Category05

Category02

Category04

Category03

Category01

