

SUPERMARKET SALES

Month ▾

- ☐ January
- ☐ February
- ☐ March

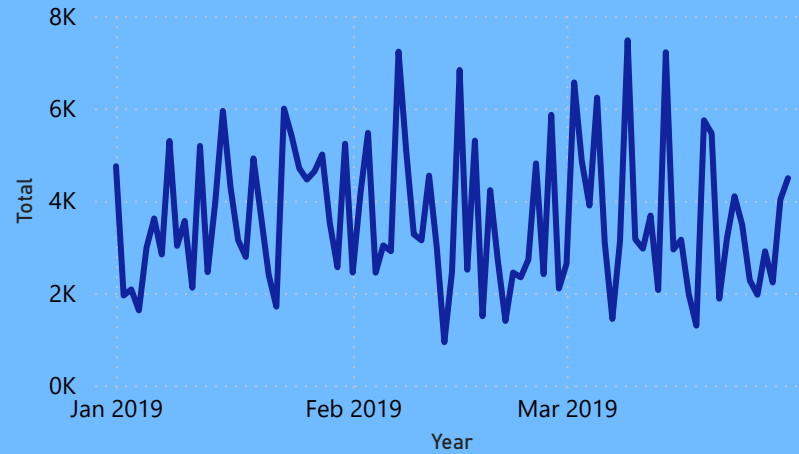
Day ▾

1

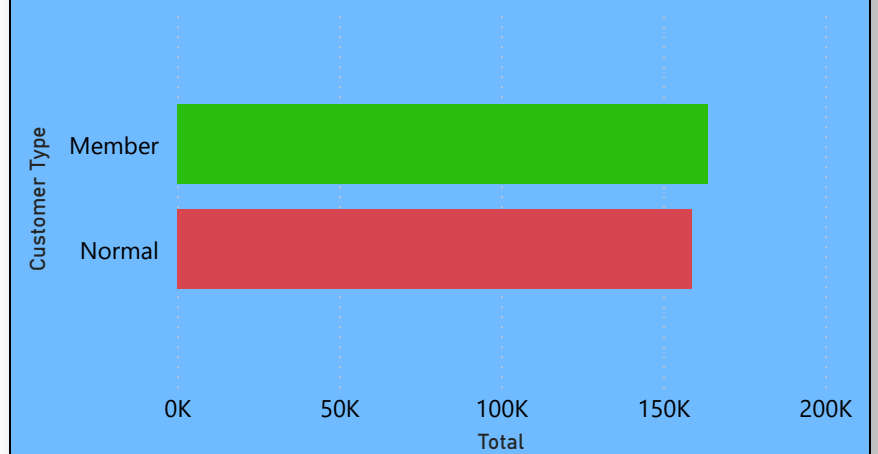
31



Revenue by Day



By Customer Type

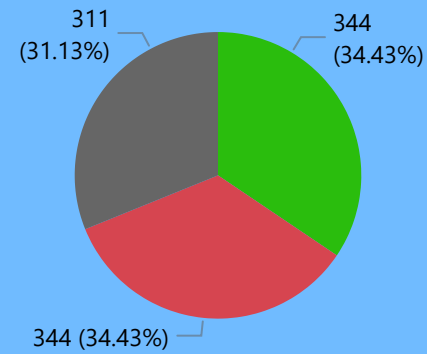


Product line ▾

- ☐ Electronic accessories
- ☐ Fashion accessories
- ☐ Food and beverages
- ☐ Health and beauty
- ☐ Home and lifestyle
- ☐ Sports and travel

Payment Method

Payment ● Cash ● Ewallet ● Credit card



Total Amount

322.42K

Amount

City

