

Retail Transaction Dashboard

payment_method▼

category▼

Select date range▼

Revenue
\$8.69B

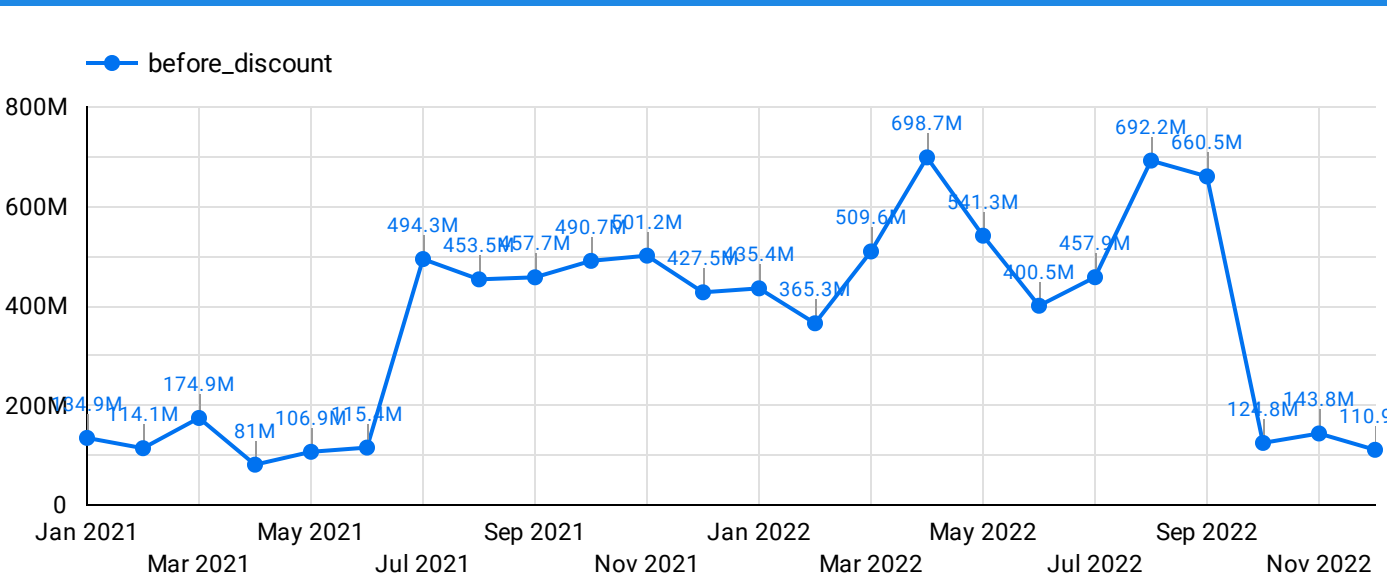
Customer
4.0K

Profit
\$2.03B

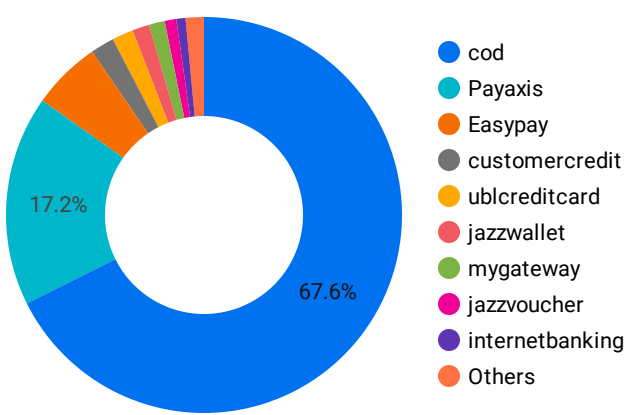
Discount
\$33.83M

Quantity
13.6K

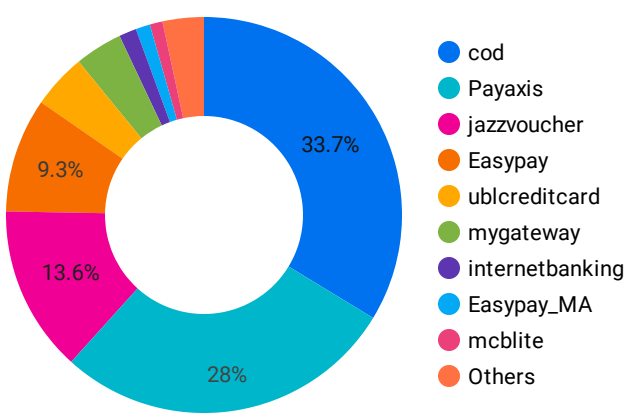
Sales Trend



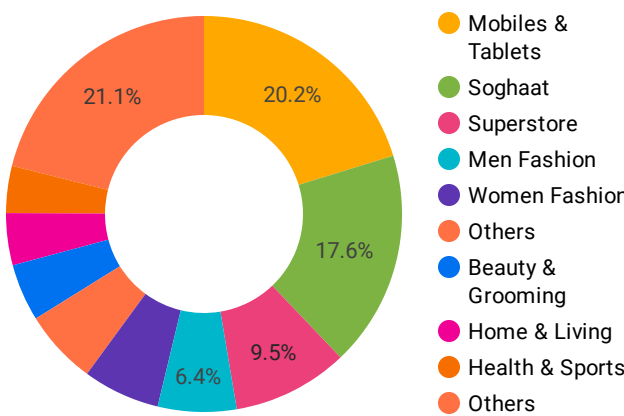
Transaction Per Payment



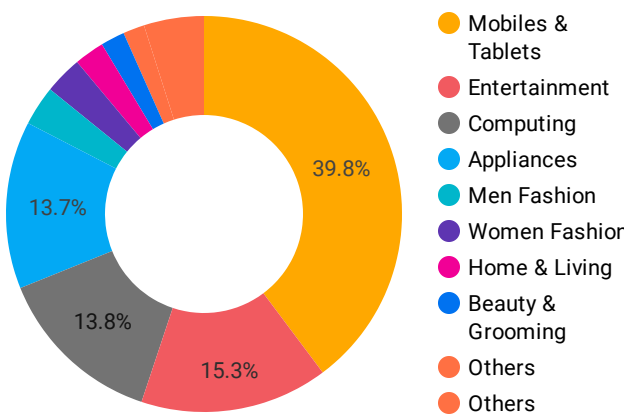
Value Per Payment



Transaction Per Category



Value Per Category



Discount Amount per Category and Product

All												
Mobiles & Tablets						Computing			Entertainment			
IDROID_BALRX7-Gold	sam...	iphone_7...	Apple iP...	Huawei...	iphone-7-32...		MACBOOK...	Apple iP...	samsun...	Samsu...	Sa	
				Lenovo Z...	iPho...	Appl...						
		iphone_7-128GB-w...		Apple iPh...		Apple i...	Apple M...	leno...	MA...	GMZV_P...		Char
		infini...	samsung_g...	iPhone S...	Ap...	cc_sa...						
			Apple iPho...	App...	Hu...	S...	Samsun...		MACBO...	HP...	Apple...	AYS_...
		MACBO...					lenov...					

Product Summary

	sku_name	Revenue ▼	qty_ordered	discount_amount	profit
1.	IDROID_BALRX7-Gold	1,037,504,000	2,000	0	132,240,000
2.	samsungGALAXY S-7 ...	188,106,238	41	440,800	21,687,360
3.	MACBOOK PRO 15-IN...	177,190,000	13	0	63,788,400
4.	iphone_7-128GB-wof...	130,456,732	23	58,000	16,720,356
5.	Apple iPhone 6S Plus ...	129,997,720	26	0	24,619,608
6.

1 - 100 / 3202

Customer Summary

	customer_id	Revenue ▼	qty_ordered	discount_amount	profit
1.	C206125L	520,122,250	1,010	0	66,519,620
2.	C460487L	518,752,000	1,000	0	66,120,000
3.	C378684L	122,152,408	33	0	31,572,474
4.	C492850L	114,752,710	47	440,800	29,353,162
5.	C374672L	109,412,998	71	0	26,888,858
6.

1 - 100 / 3998