

Dental Pharma KPI Dashboard

Project Analysis - 2017 / 2018

of countries over Cost threshold

22

of countries over Delay threshold

18

of countries over Deliverable threshold

11

View Cost Data

View Delay Data

View Deliverable Data

Excess Cost of Projects by Country

Cost Threshold (%)

15

Region

- ☒ Asia Pacific
- ☒ Central/Eastern Europ..
- ☒ North and Latin Ameri..
- ☒ Western Europe

Country

All

Quarter of Start Date

- ☒ Q1
- ☒ Q2
- ☒ Q3
- ☒ Q4

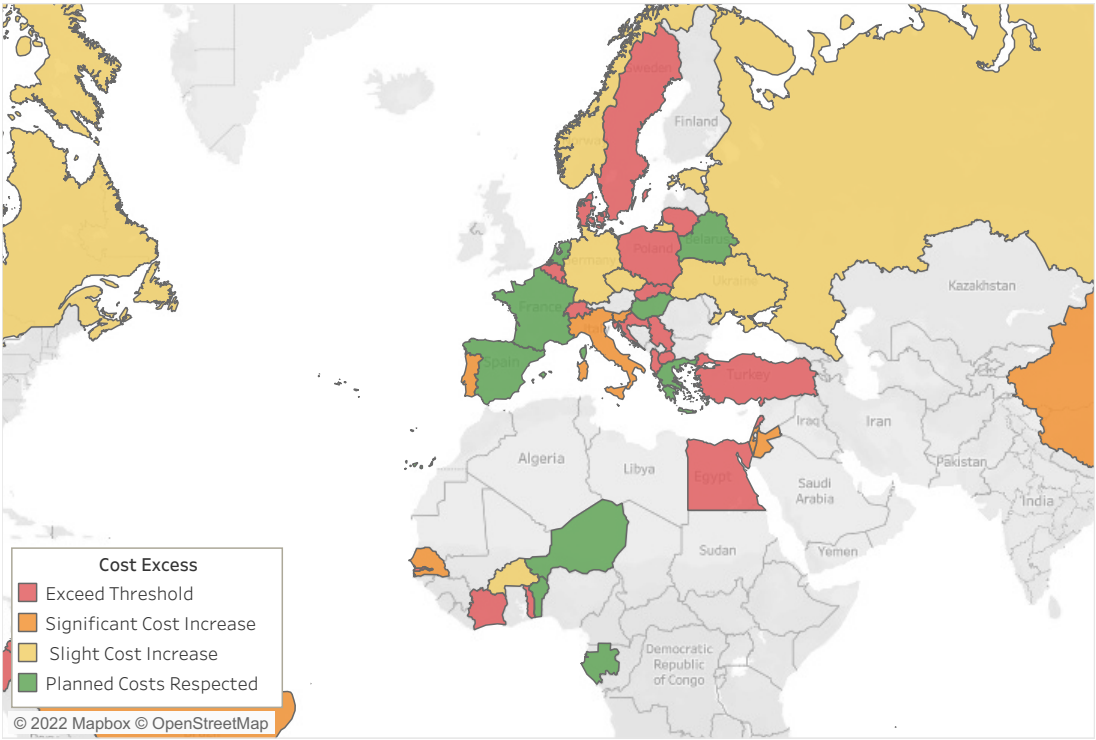
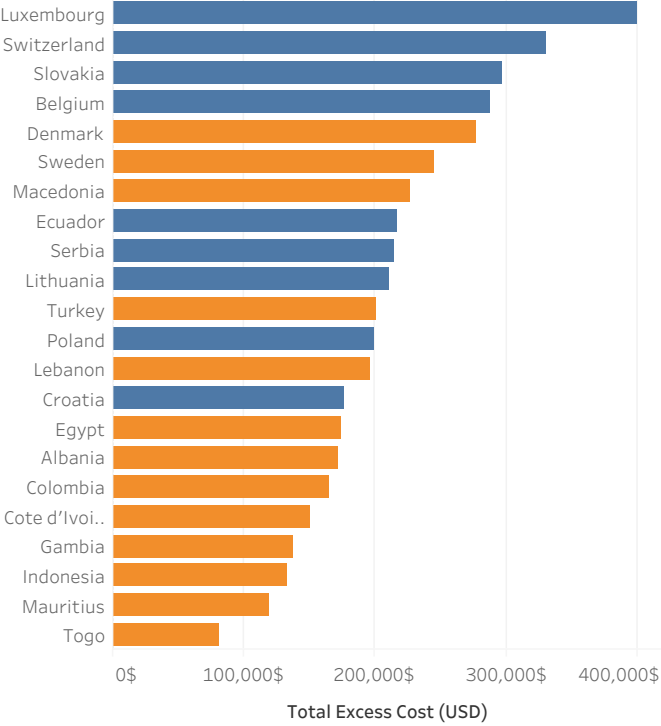
Project Type

- ☒ IT - CRM Implementati..
- ☒ Marketing - Launch of ..

Status

- ☒ Affiliate
- ☒ Distributor

Countries over Cost Threshold



Dental Pharma KPI Dashboard

Project Analysis - 2017 / 2018

of countries over Cost threshold

22

View Cost Data

of countries over Delay threshold

18

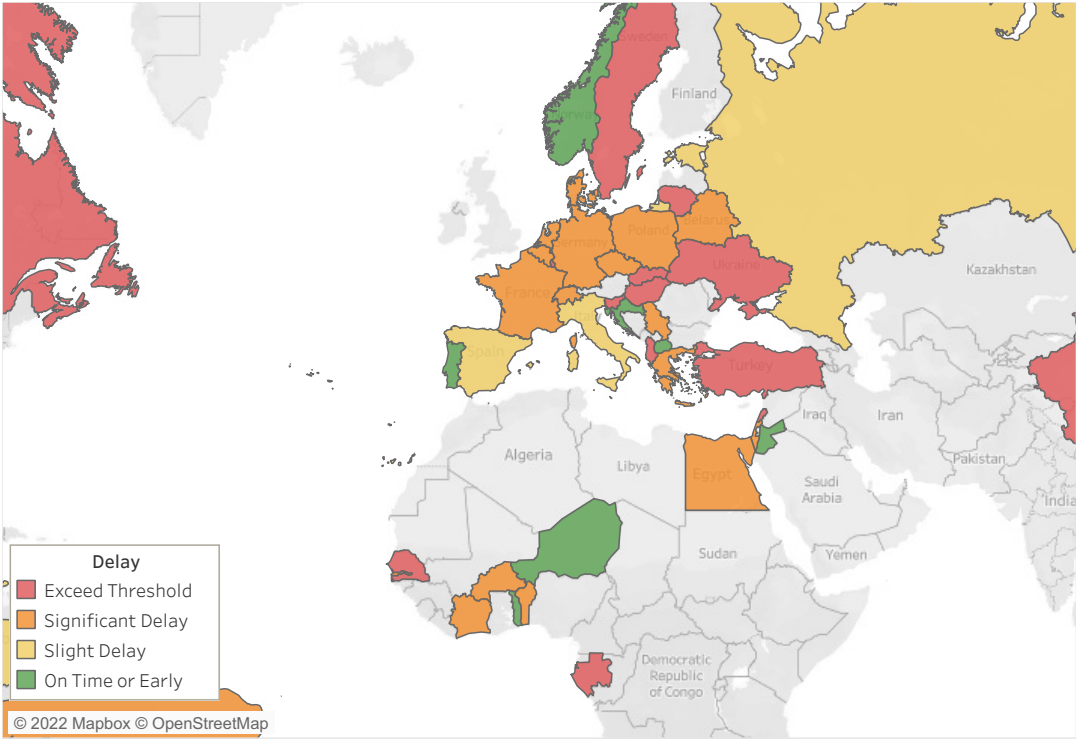
View Delay Data

of countries over Deliverable threshold

11

View Deliverable Data

Project Delay by Country



Delay Threshold (%)

15

Region

- ☒ Asia Pacific
- ☒ Central/Eastern Euro..
- ☒ North and Latin Ameri..
- ☒ Western Europe

Country

All

Quarter of Start Date

- ☒ Q1
- ☒ Q2
- ☒ Q3
- ☒ Q4

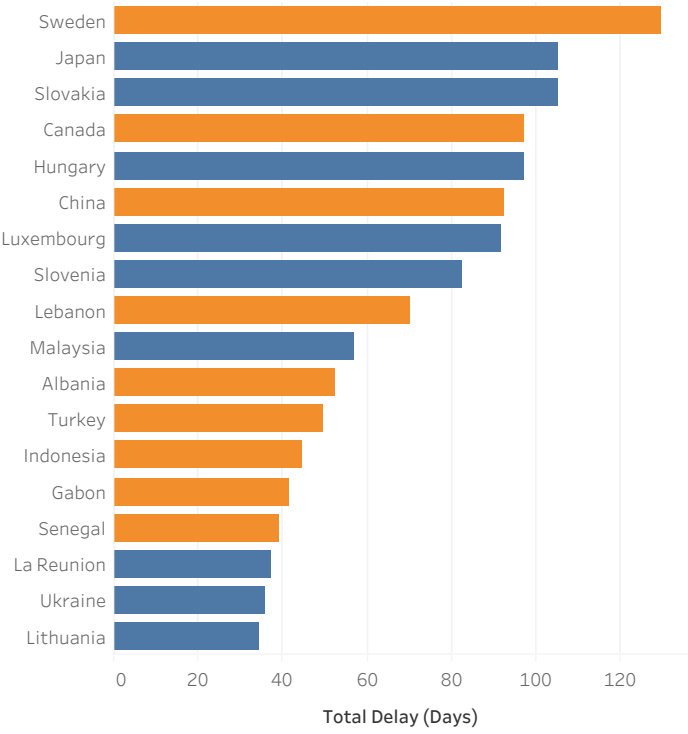
Project Type

- ☒ IT - CRM Implementat..
- ☒ Marketing - Launch of ..

Status

- ☒ Affiliate
- ☒ Distributor

Countries over Delay Threshold



Dental Pharma KPI Dashboard

Project Analysis - 2017 / 2018

of countries over Cost threshold

22

of countries over Delay threshold

18

of countries over Deliverable threshold

11

View Cost Data

View Delay Data

View Deliverable Data

Deliverables Produced by Country

Deliverable Threshold
10

- Region
- ☒ Asia Pacific
 - ☒ Central/Eastern Europe-..
 - ☒ North and Latin America
 - ☒ Western Europe

Country

All

Quarter of Start Date

☒ Q1

☒ Q2

☒ Q3

☒ Q4

Project Type

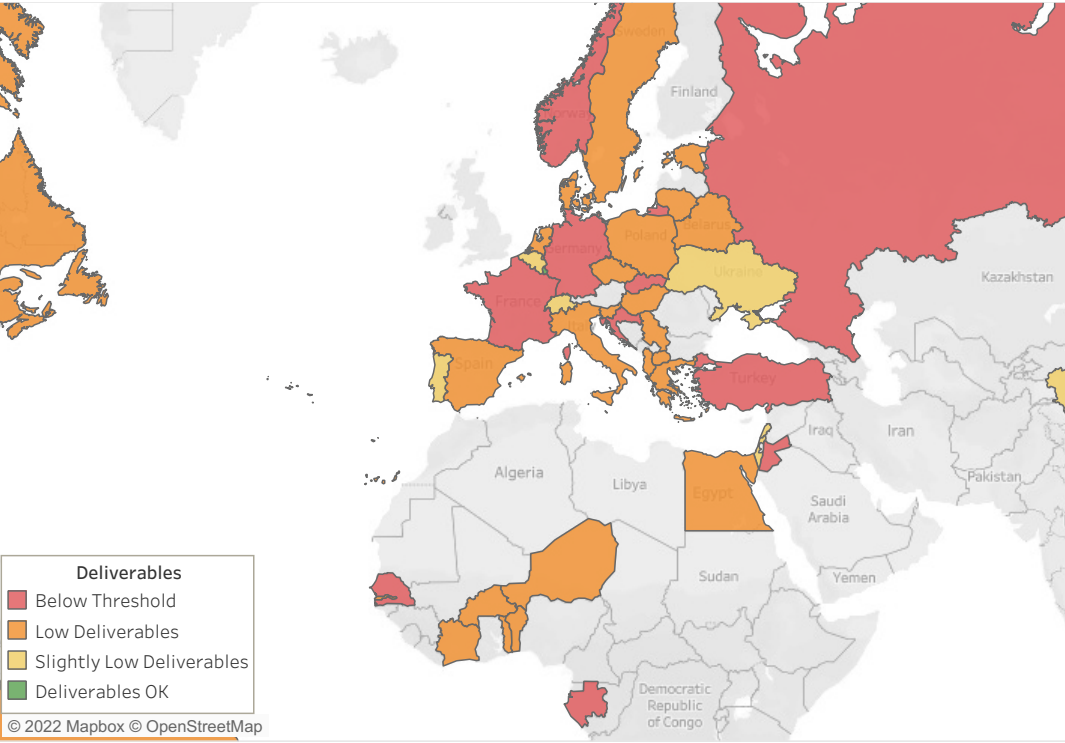
☒ IT - CRM Implementation

☒ Marketing - Launch of ne..

Status

☒ Affiliate

☒ Distributor



Countries below Deliverables Threshold

