

Filter by City

All

Filter by Room Type

All

Filter by Property Name

All

May, 2022

June, 2022

July, 2022

19

20

21

22

23

24

25

26

27

28

29

30

31

Revenue

1.69bn

↑ 0.0

RevPar

7,337

↑ 0.0

DSRN

2,528

→ 0.0

Occupancy %

57.8%

↑ 0.0

ADR

12.70K

↑ 0.0

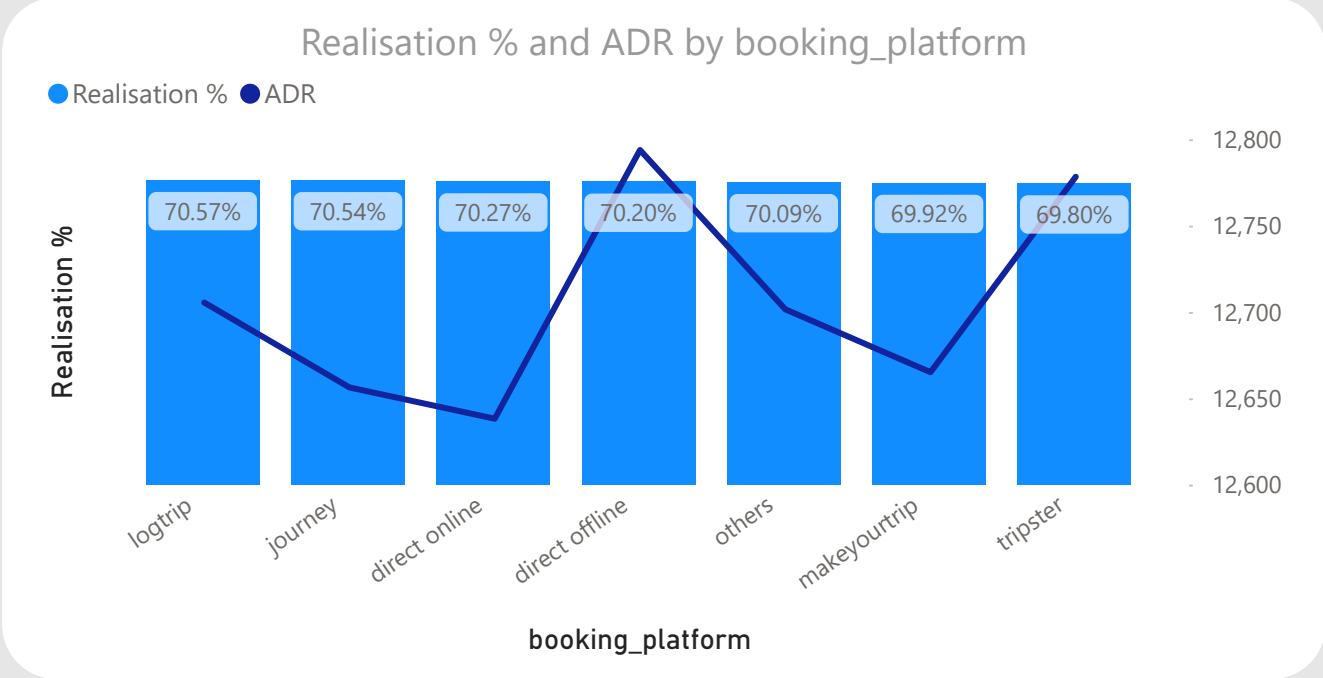
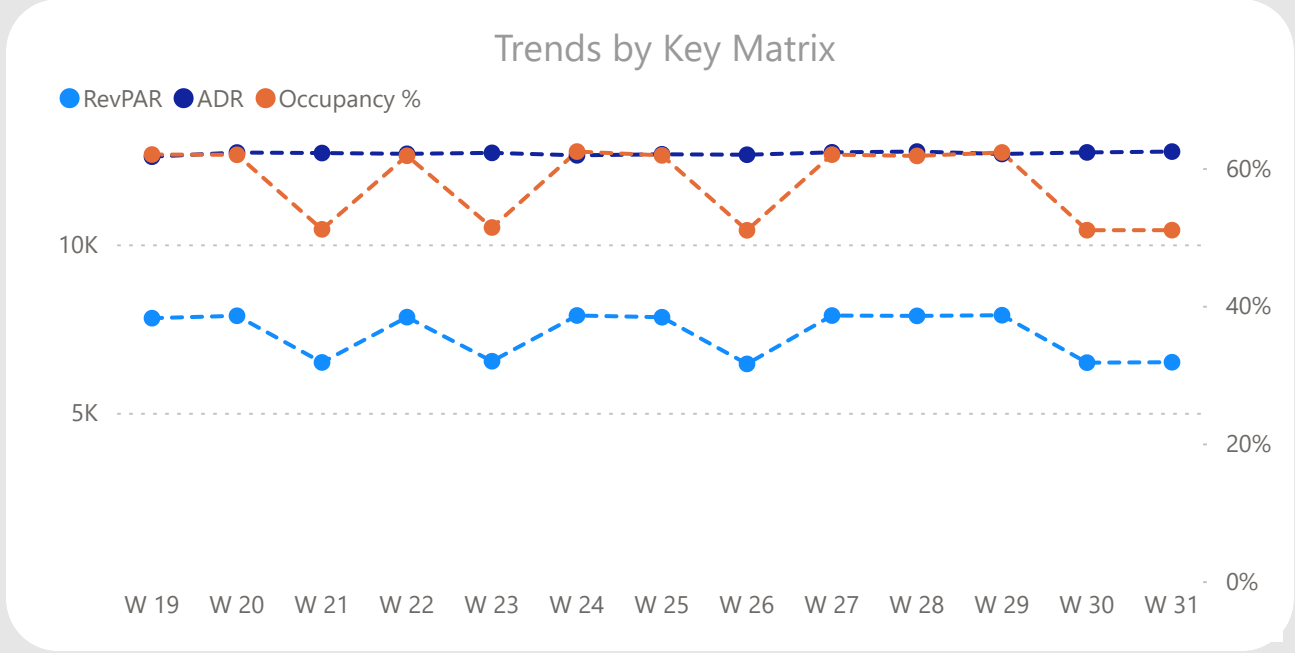
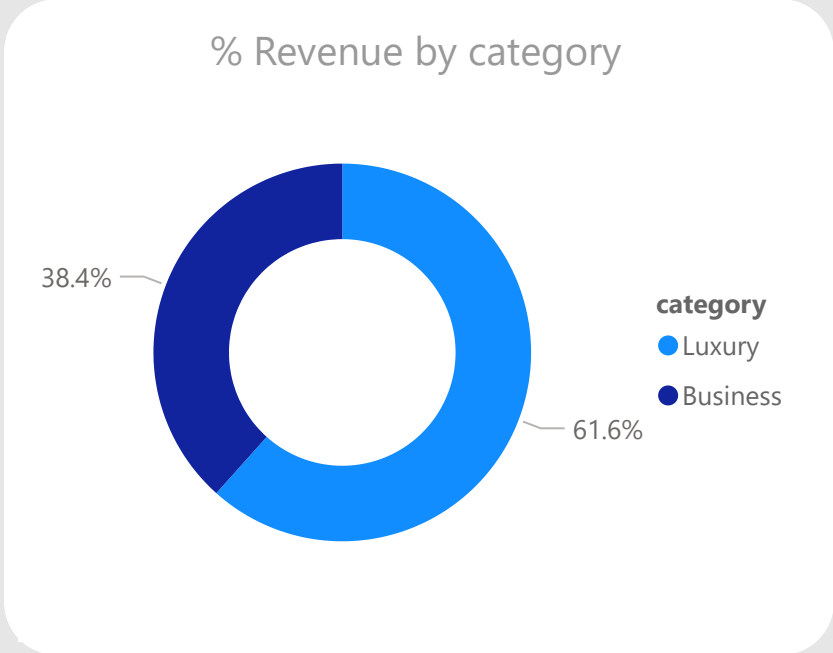
Realisation

70.1%

↓ 0.0

% values in the bottom are Week on Week change

day_type	RevPAR	Occupancy %	ADR	Realisation %
Weekend	7,972	62.6%	12,725	70.6%
Weekday	7,083	55.8%	12,682	69.9%
Total	7,337	57.8%	12,696	70.1%



Property by Key Metrics													
proper ty_id	property_name	city	Revenue	Total Bookings	RevPAR	Occupanc y %	ADR	DSRN	DBRN	DURN	Realisation %	Cancellation %	Average Rating
16559	Atliq Exotica	Mumbai	117M	7251	10,629	65.85%	16,141	121	80	56	70.39%	24.63%	4.32
17559	Atliq Exotica	Mumbai	93M	6074	10,107	66.09%	15,293	101	67	47	70.81%	24.04%	4.32
18562	Atliq Bay	Hyderabad	68M	7246	6,216	65.81%	9,446	121	80	56	70.20%	24.68%	4.31
17561	Atliq Blu	Mumbai	73M	5120	9,447	66.19%	14,271	85	56	39	70.14%	24.41%	4.30
17563	Atliq Palace	Mumbai	100M	6259	10,592	66.13%	16,016	104	69	49	70.67%	24.38%	4.29
19560	Atliq City	Bangalore	81M	5904	8,965	65.53%	13,680	99	65	45	69.00%	26.46%	4.28
19562	Atliq Bay	Bangalore	81M	5736	9,312	65.66%	14,183	96	63	44	70.47%	24.29%	4.28
16561	Atliq Blu	Delhi	57M	4362	8,612	65.66%	13,115	73	48	33	69.85%	25.56%	4.28
16563	Atliq Palace	Delhi	88M	7054	8,269	66.25%	12,480	117	78	54	70.02%	25.19%	4.27
18560	Atliq City	Hyderabad	60M	6553	6,068	66.07%	9,185	109	72	51	70.91%	24.13%	4.26
16558	Atliq Grands	Delhi	36M	3114	7,525	65.81%	11,436	52	34	24	70.01%	25.08%	4.25
18561	Atliq Blu	Hyderabad	55M	6374	5,679	65.46%	8,676	107	70	49	70.36%	24.27%	4.25
19561	Atliq Blu	Bangalore	72M	5669	6,774	53.25%	12,722	117	62	43	69.80%	24.64%	3.08
18563	Atliq Palace	Hyderabad	44M	4669	5,014	52.89%	9,480	97	51	36	69.57%	26.00%	3.07
16562	Atliq Bay	Delhi	56M	4762	6,254	53.40%	11,712	98	52	36	69.34%	25.24%	3.07
18558	Atliq Grands	Hyderabad	46M	4420	5,514	53.38%	10,331	91	49	34	69.73%	25.07%	3.06
Total			1688M	132939	7,337	57.79%	12,696	2,528	1,461	1,025	70.14%	24.84%	3.62

Revenue by week no and category

category ● Business ● Luxury

