

Employee Utilization and Performance Analytics Dashboard

9998

Total Employee

6.40K

Average Salary

10K

Total Promotion

3.00

Average Performance Score

Gender

☐ Female

☐ Male

☐ Other

Department

☐ Customer Sup.

☐ Engineering

☐ Finance

☐ HR

☐ IT

☐ Legal

Job_Title

☐ Analyst

☐ Consultant

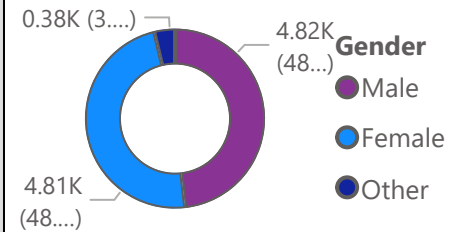
☐ Developer

☐ Engineer

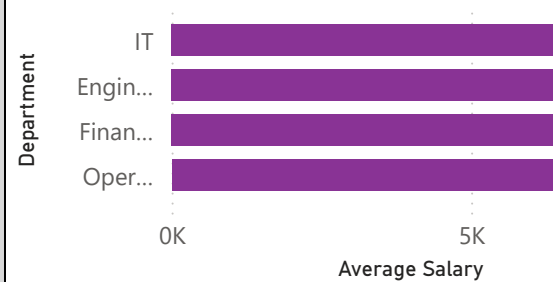
☐ Manager

☐ Specialist

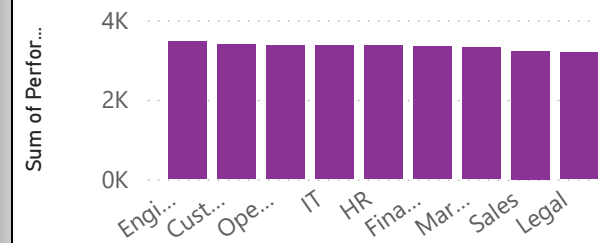
Count of Employee_ID by Gender



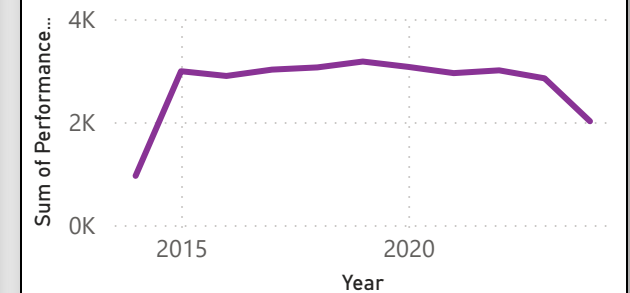
Average Salary by Department



Sum of Performance_Score by Department



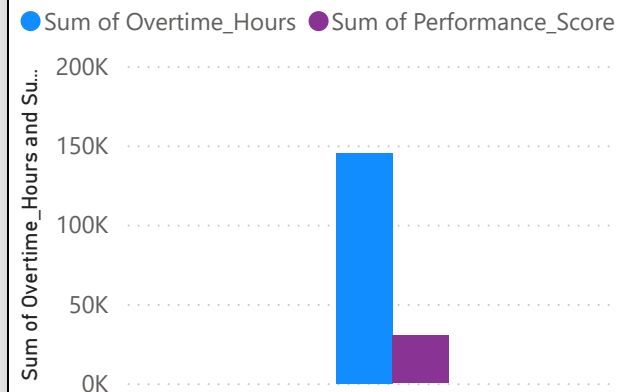
Sum of Performance_Score by Year



Count of Employee_ID	Department	Job_Title	Year
2	Customer Support	Analyst	2014
18	Customer Support	Analyst	2015
15	Customer Support	Analyst	2016
23	Customer Support	Analyst	2017
11	Customer Support	Analyst	2018
15	Customer Support	Analyst	2019
26	Customer Support	Analyst	2020
23	Customer Support	Analyst	2021
17	Customer Support	Analyst	2022

9998

Sum of Overtime_Hours and Sum of Performance_Score



Sum of Promotions by Department

