

Year

All

99

Total Projects

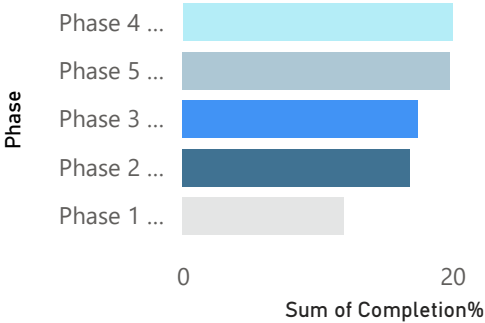
30

Completed Projects

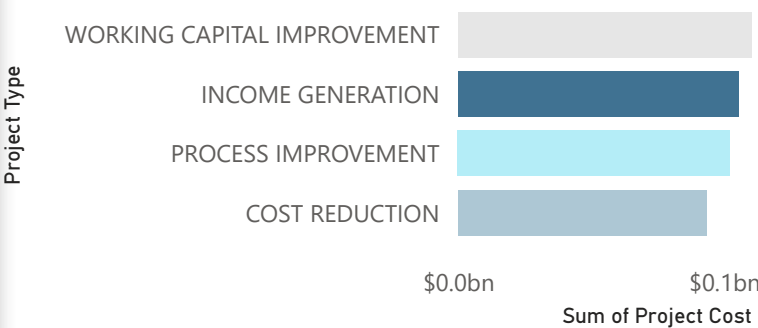
\$874M

Sum of Project Benefit

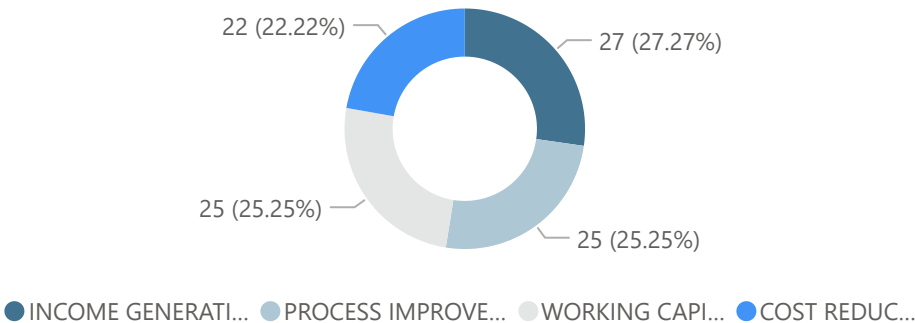
Sum of Completion% by Phase



Sum of Project Cost by Project Type



Total Projects by Project Type



Project Manager	Phase 1 - Explore	Phase 2 - Develop	Phase 3 - Plan	Phase 4 - Implement	Phase 5 - Measure	Total
Jaylyn Mckenzie	\$16,260,909	\$3,478,794	\$5,869,643	\$12,493,010	\$4,802,423	\$42,904,779
Deacon Delacruz	\$8,223,172	\$2,745,287	\$7,617,114	\$2,418,301	\$25,154,114	\$46,157,988
Nyasia Hunter		\$16,986,001	\$8,380,513	\$25,781,295	\$4,961,971	\$56,109,780
Kamari Norris	\$10,804,181	\$13,907,461	\$10,439,386	\$19,530,020	\$4,805,056	\$59,486,104
Yael Wilcox	\$11,166,000		\$19,491,933	\$14,638,338	\$15,945,633	\$61,241,904
Aleena Khan	\$4,249,668	\$17,330,444	\$16,805,318	\$18,731,822	\$15,370,946	\$72,488,198
Brenda Chandler	\$5,913,478	\$22,844,520	\$11,047,251	\$8,855,809	\$24,458,476	\$73,119,534
Total	\$56,617,408	\$77,292,507	\$79,651,158	\$102,448,595	\$95,498,619	\$411,508,287

Sum of Project Cost and Sum of Project Benefit by Month

