



Age Group

All

Primary Diag...

All

Care Satisfac...

All

Gender

All

Follow-Up A...

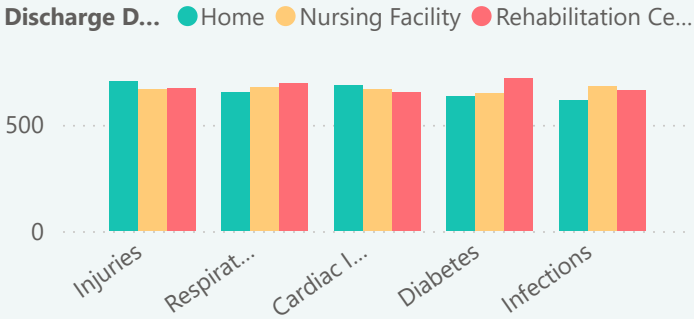
All

Discharge Des...


All

THANK YOU!

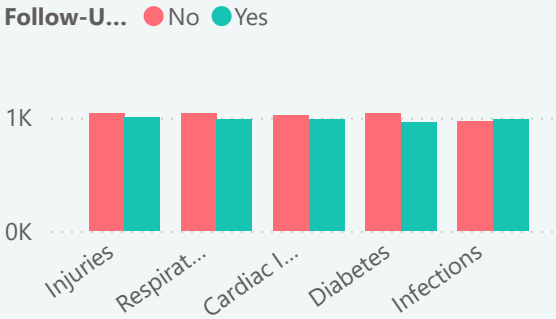
Patient Distribution by Primary Diagnosis and Discharge Destination



Patient Distribution by Primary Diagnosis



Patient Distribution by Primary Diagnosis and Follow-Up Appointment



Distribution of Patient by Follow-Up Appointment



10K

Total Patient



54

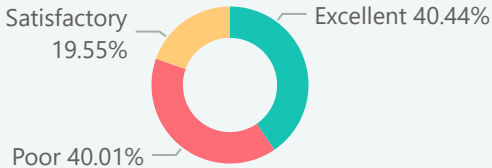
Average Age



16

Average LOS

Distribution of Patient by Medication Adherence



Patient ID	Primary Diagnosis	Length of Stay	Discharge Destination	Follow-Up Appointment	Care satisfaction grade
PID000019	Diabetes	17	Rehabilitation Center	Yes	Poor
PID000020	Infections	5	Rehabilitation Center	Yes	Excellent
PID000021	Injuries	11	Home	No	Satisfactory
PID000022	Infections	17	Nursing Facility	Yes	Poor
PID000023	Injuries	20	Rehabilitation Center	No	Excellent
PID000024	Infections	19	Rehabilitation Center	No	Poor
PID000025	Injuries	20	Home	Yes	Poor