

SALES DASHBOARD



TOTAL
₹ 1,56,

Years

2022

2023

2024

2025

Date

Jan

Feb

Mar

Apr

May

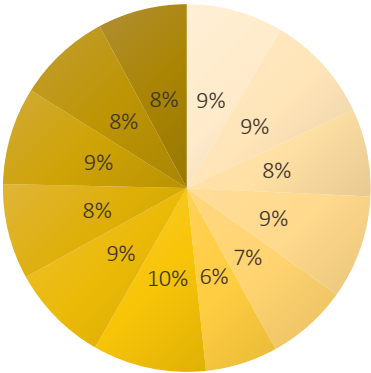
Jun

Jul

Aug

Sum of Profit

PROFIT BY PRODUCT




Product

- Cabinet
- Chair
- Desk
- Envelope
- Headphones
- Laptop

450000
400000
350000
300000
250000
200000
150000
100000
50000
0

An

PROFIT BY CATEGORY



Electronics Furniture Office Supplies Grand Total

Sum of Prof

250000
200000
150000
100000
50000
0

Afghanistan

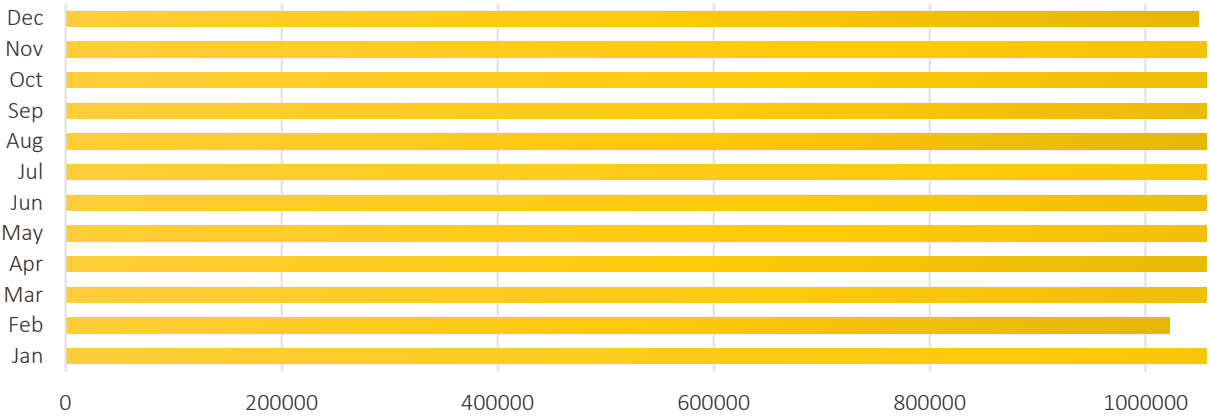
Country

Sum of Total Sale

TOTAL

TOTAL

Date



SALES
33,146.47



TOTAL PROFIT
₹ 31,37,944.80

Category

Electronics

Furniture

Office Supplies

Region

East

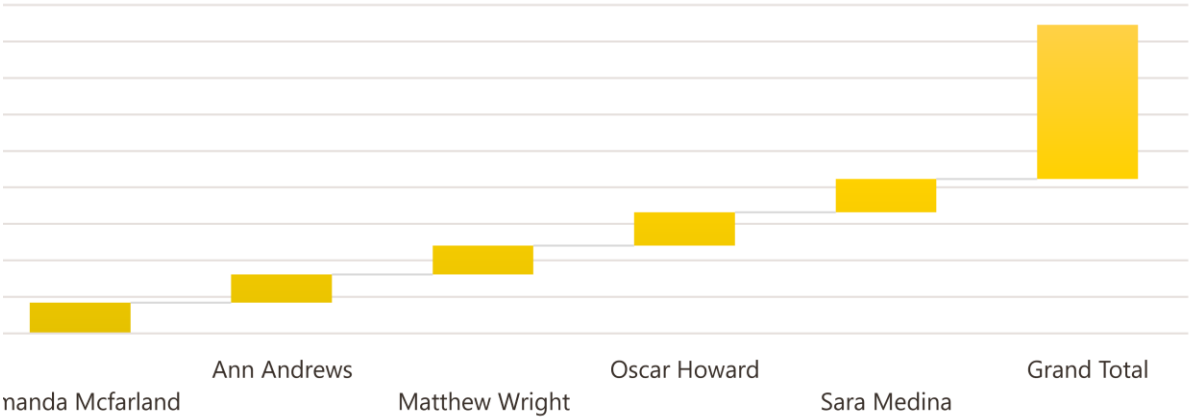
North

South

West

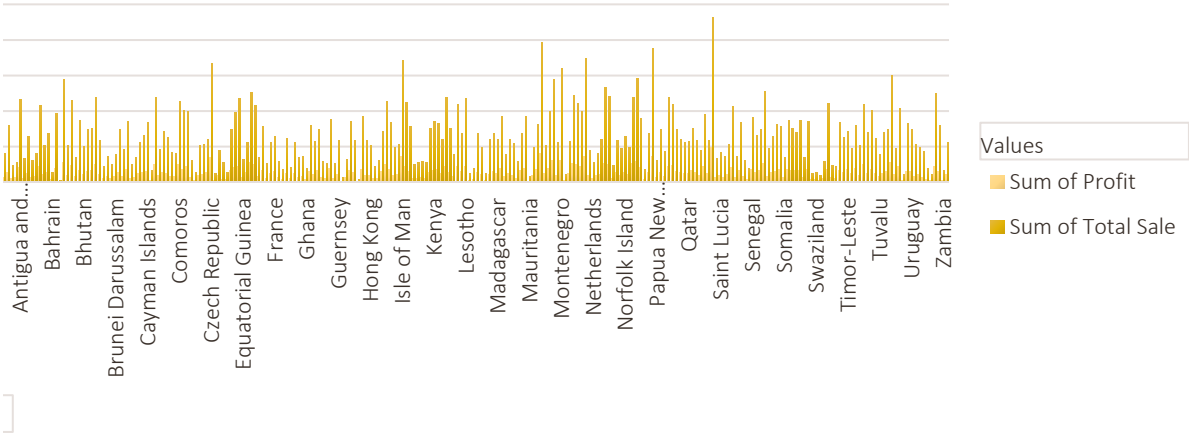
SALES BY CUSTOMERS

■ Increase ■ Decrease ■ Total



fit Sum of Total Sale

SALES AND PROFIT BY COUNTRY



SALES

