


SALES DASHBOARD



Totals Revenue
34.49M



Sales QTY
209.08K



Profit Margin
58.83%

City

All

Product

All

Day

- ☐ Wednesday
- ☐ Tuesday
- ☐ Thursday
- ☐ Sunday
- ☐ Saturday


Month

- ☐ April
- ☐ August
- ☐ December
- ☐ February
- ☐ January
- ☐ July

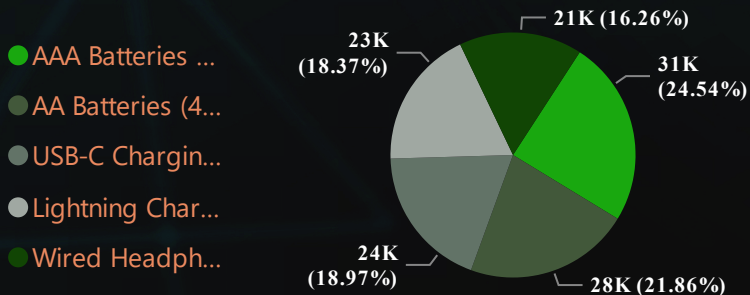
Top 5 Best Selling Product



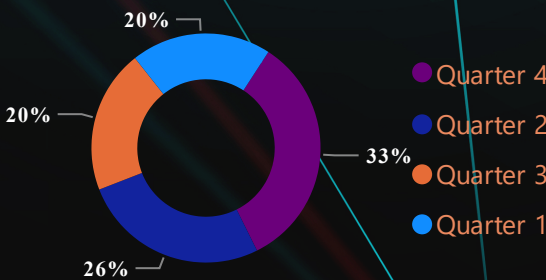
Sales by Month



Top 5 Product by Quantity wise Ordered



Sales by Quarter



Quarter 1

Quarter 2


Quarter 3

Quarter 4

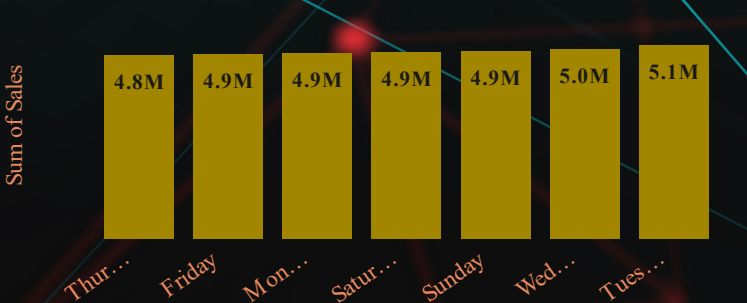
Top 5 Cities by Sales



Max Ordered by City

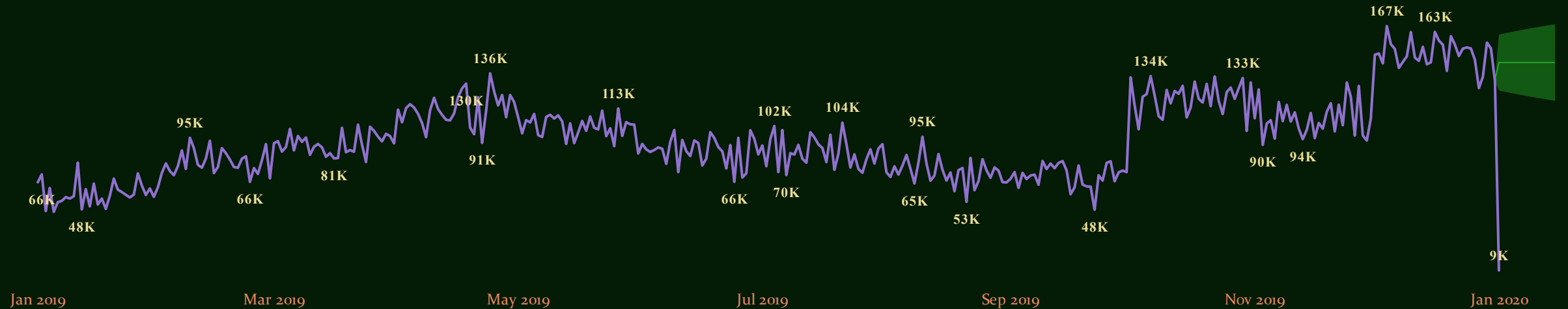


Weekly Sales Distribution by Weekday



SALES FORECAST

15 days Sales forecast with the help of 1 Year Sales



15 Days Sales Forecast

