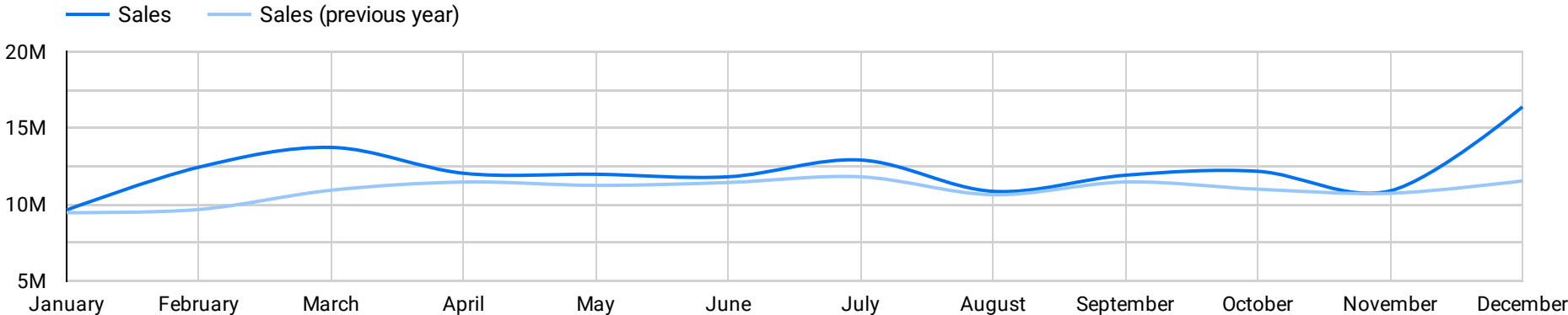


Annual Sales Performance Report 2019 (Currency: THB)

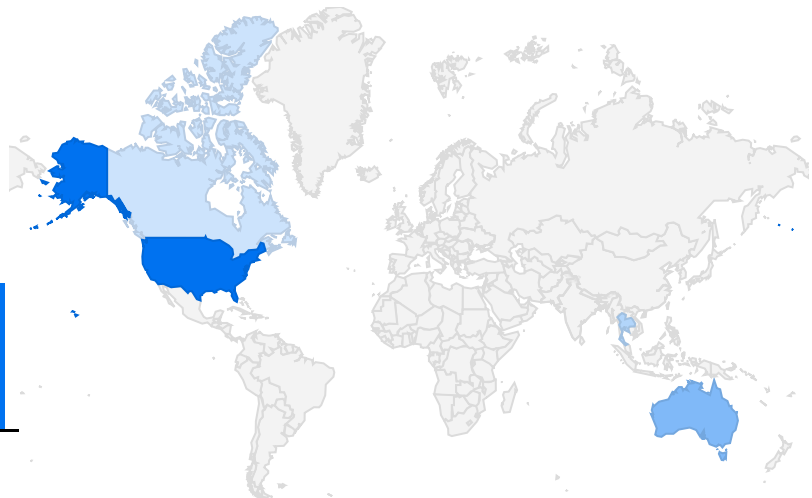
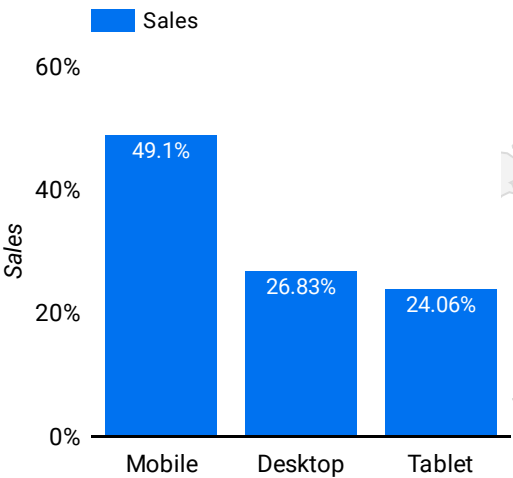
Sales Performance in 2019 vs. 2018

Sales 2019
146,609,360
↑ 11.7%

Sales USA 2019
43,122,430
↑ 32.2%



Sales Performance in 2019 by Subgroup



Country	Sales ▾	%
USA	43,122,430	29.41%
Australia	37,613,960	25.66%
Thailand	33,385,560	22.77%
Canada	32,487,410	22.16%

Grand total 146,609,360 100%

1 - 4 / 4 < >

