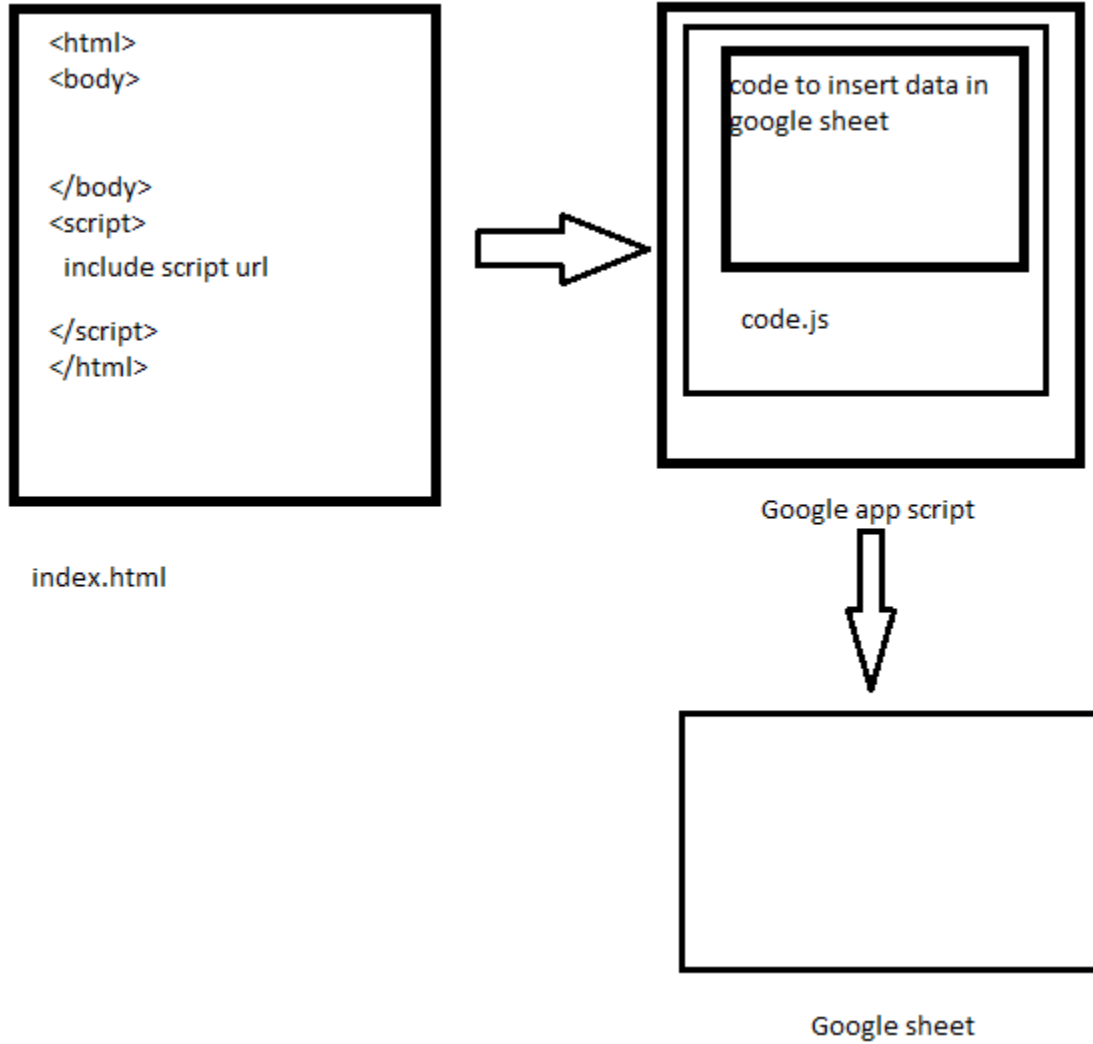
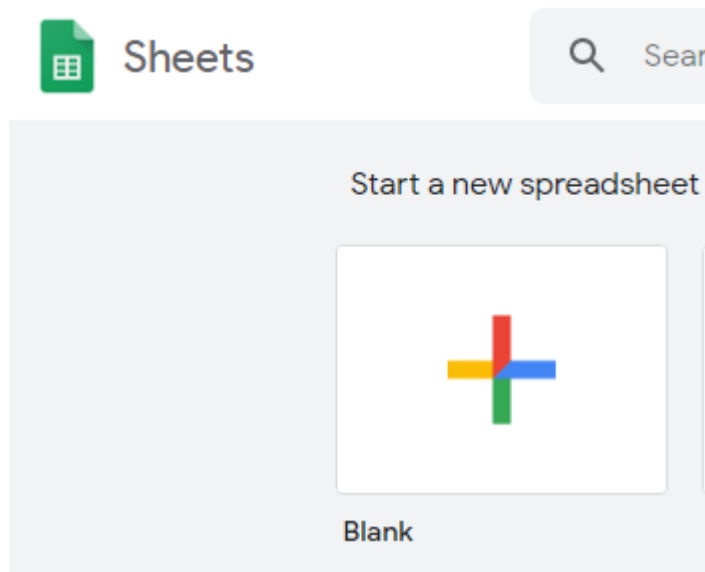


General Flow:



1. **Create Google Sheet** <https://docs.google.com/spreadsheets/u/0/>

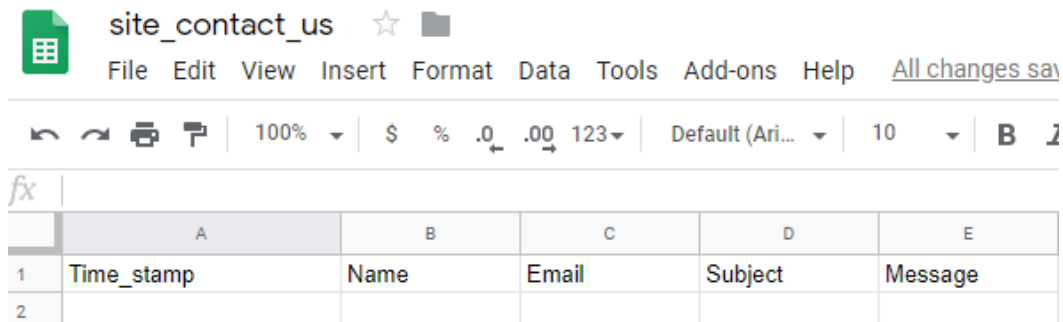
i) Add Blank sheet



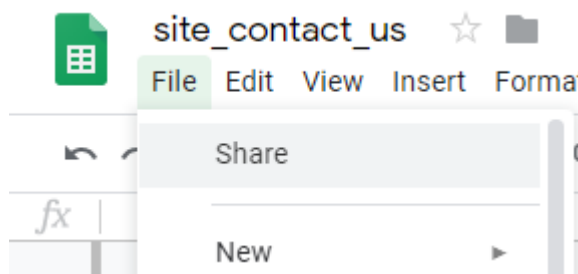
ii) Copy your sheet URL , We need that in next steps .

Eg. <https://docs.google.com/spreadsheets/d/fkslkdfjksjdkfjlskdjskdfk/edit#gid=0>

iii) Enter column name.




iv) Share your sheet



v) Click on Advanced

People





Done


Advanced

vi) Select 2nd option and save.

Link sharing

☐  **On - Public on the web**
Anyone on the Internet can find and access. No sign-in required.

☒  **On - Anyone with the link**
Anyone who has the link can access. No sign-in required.

☐  **Off - Specific people**
Shared with specific people.

Access: Anyone (no sign-in required) [Can view](#) ▼

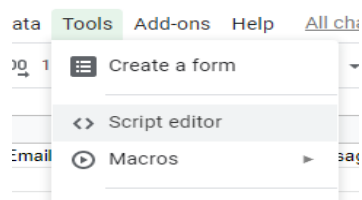
Note: Items with any link sharing option can still be published to the web. [Learn more](#)

Save

Cancel

[Learn more about link sharing](#)

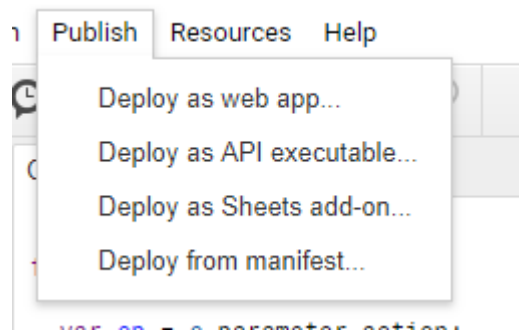
2. Go to tools->Script editor



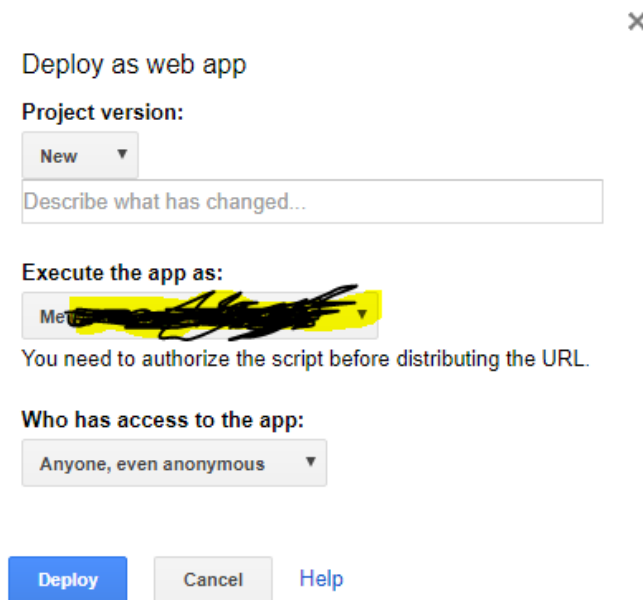
i) You will redirect to Google app script dashboard

- Paste Code.js file code in editor and save it.
- Save untitled project to any name.

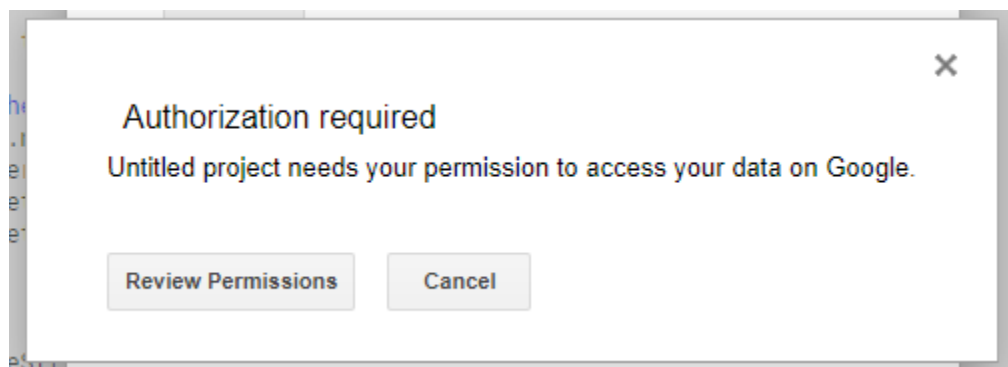
3. Click on Publish-Deploy as web app.



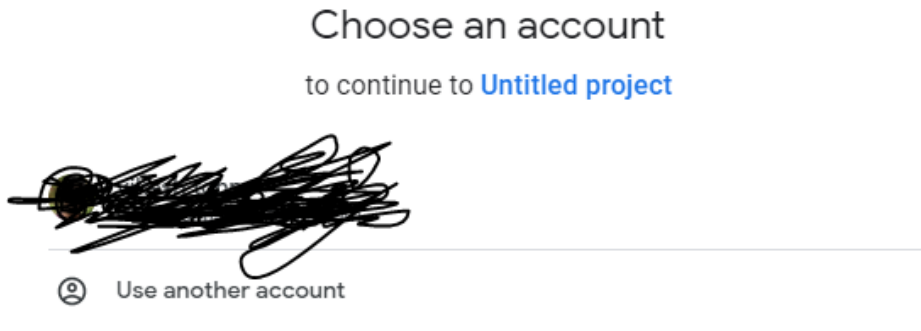
- i) Click on Deploy by selecting following option.



- ii) Click on Review Permissions .



iii) Choose your account



iv) Click on Advanced

This app isn't verified

This app hasn't been verified by Google yet. Only proceed if you know and trust the developer.

[Hide Advanced](#)

BACK TO SAFETY

Google hasn't reviewed this app yet and can't confirm it's authentic. Unverified apps may pose a threat to your personal data. [Learn more](#)

[Go to Untitled project \(unsafe\)](#)

vii) Click on Go to untitled project (unsafe) and click on Allow

Untitled project wants to access your Google Account



This will allow Untitled project to:

- See, edit, create, and delete your spreadsheets in Google Drive



Make sure you trust Untitled project

You may be sharing sensitive info with this site or app. Learn about how Untitled project will handle your data by reviewing its terms of service and privacy policies. You can always see or remove access in your [Google Account](#).

[Learn about the risks](#)

Cancel

Allow

viii) After successful authentication you will get window like this, Copy that URL

eg. https://script.google.com/macros/s/AKfycbysdjkfjsjl2Juy_XWHHkrKYiMZ1ycuFX334QLOQrdY/exec

- We need to paste that URL in index.html file in JavaScript function.

