

# Análise de recursos humanos

Núm. de funcionários

1416

Perda postos de trab.

229

taxa de perda

16,2%

Média de idade

37

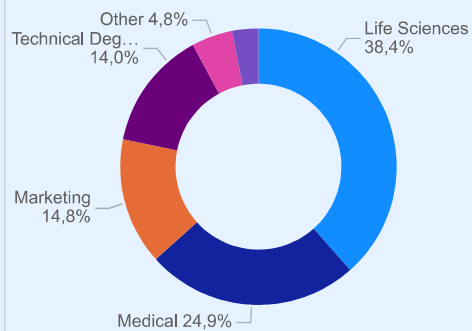
Média de salário

6,5 Mil

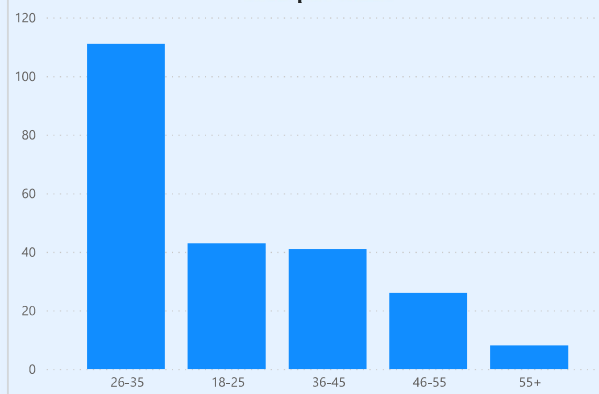
Med. anos na empresa

7,0

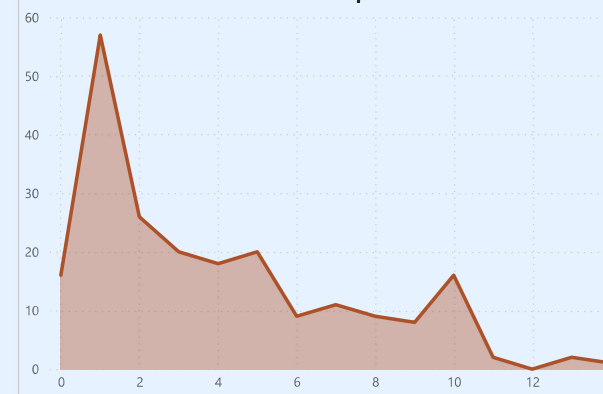
Taxa de perda por cargo



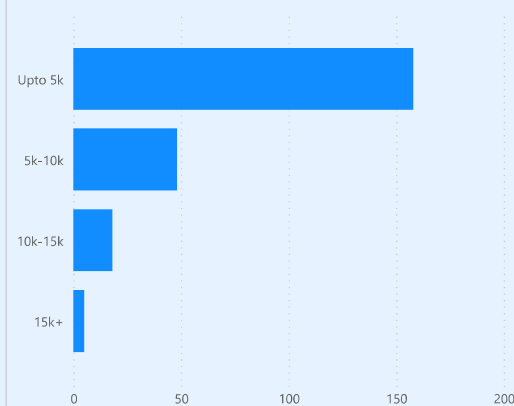
Perda por idade



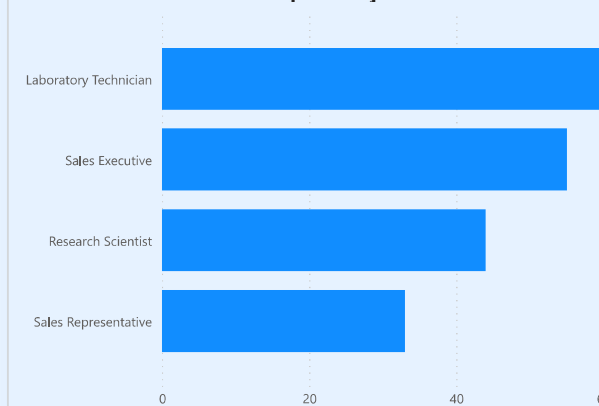
Anos na empresa



Faixa salarial



Perda por função



JobRole	1	2	3	4	Total
Healthcare Representative	2	2	1	4	9
Human Resources	5	2	3	2	12
Laboratory Technician	18	8	21	13	60
Manager	1	2	1	1	5
Manufacturing Director	2	2	3	2	9
Research Director	0	1	1	0	2
Research Scientist	11	10	14	9	44
Sales Executive	16	9	18	12	55
Sales Representative	7	10	9	7	33
Total	62	46	71	50	229