

Title

Abstract

Keywords: Frequency Selective Surface Polarization Insensitivity Three-layer Composite Structure

Contents

1	Section 1	3
1.1	Subsection 1.1	3
2	Section 2	3
2.1	Subsection 2.1	3
2.2	Subsection 2.2	3
3	Section 3	3
3.1	Subsection 3.1	3
3.2	Subsection 3.2	3
4	Section 4	3
4.1	Subsection 4.1	3
4.2	Subsection 4.2	3
5	Section 5	3
5.1	Subsection 5.1	3
5.2	Subsection 5.2	3
	References	4
6	Example	5
6.1	Enumerate	5
6.2	Table	6
6.2.1	Tables side by side	6
6.2.2	General table	6
6.3	Picture	7
6.3.1	Pictures side by side	7
6.3.2	picture name adjust	8
6.4	Equation	9

1 Section 1

1.1 Subsection 1.1

2 Section 2

2.1 Subsection 2.1

2.2 Subsection 2.2

3 Section 3

3.1 Subsection 3.1

3.2 Subsection 3.2

4 Section 4

4.1 Subsection 4.1

4.2 Subsection 4.2

5 Section 5

5.1 Subsection 5.1

5.2 Subsection 5.2

References

6 Example

This section includes some examples that are not commonly used

6.1 Enumerate

1. 1
2. 2
3. 3
4. 4

itemize

- 1
- 2
- 3
- 4

6.2 Table

6.2.1 Tables side by side

Table 6.1 Difference of Mild Steel			Table 6.2 Difference of Alminium		
Loading	Difference	Difference rate	Loading	Difference	Difference rate
50N	0.01906 mm	16.5681%	50N	0.03944 mm	12.1856%
100N	0.03803 mm	16.5298%	100N	0.07887 mm	12.1839%
150N	0.05709 mm	16.5426%	150N	0.11831 mm	12.1845%
Average		16.55%	Average		12.18%

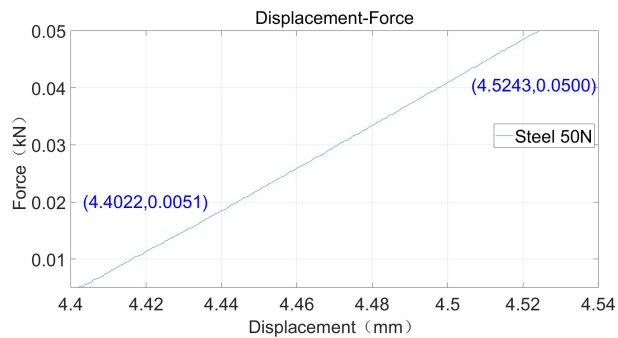
6.2.2 General table

Table 6.3 The value of C_L								
Value\Degree	0	5	10	15	17.5	20	22.5	25
C_L	0.034	-0.378	-0.658	-0.892	-0.954	-0.747	-0.717	-0.702

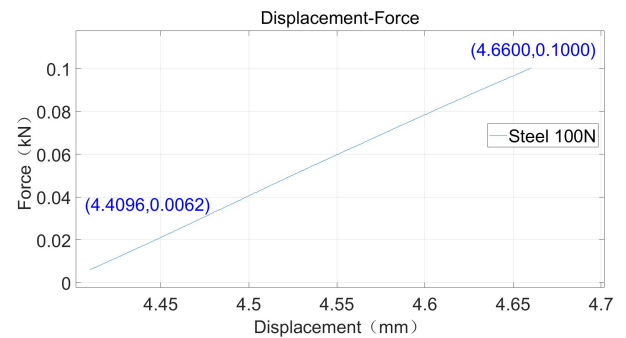
6.3 Picture

6.3.1 Pictures side by side

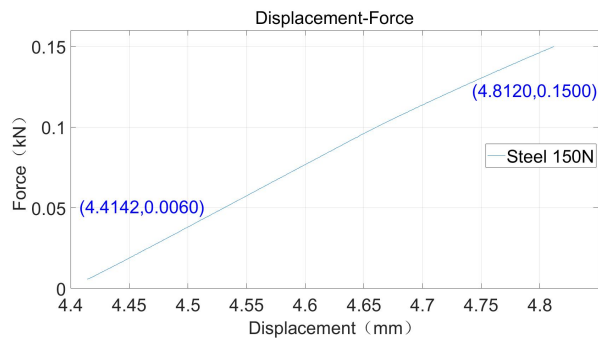
Images side-by-side, each with its own subheading but sharing large headings and tags



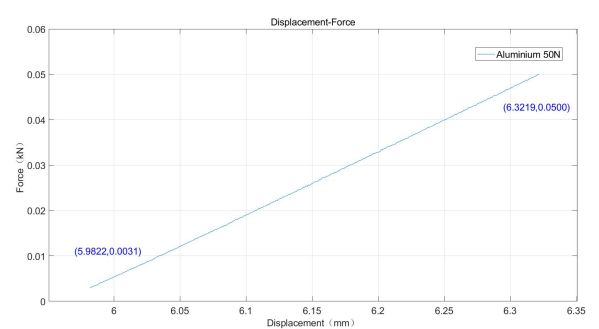
(a) 50N loading Mild Steel



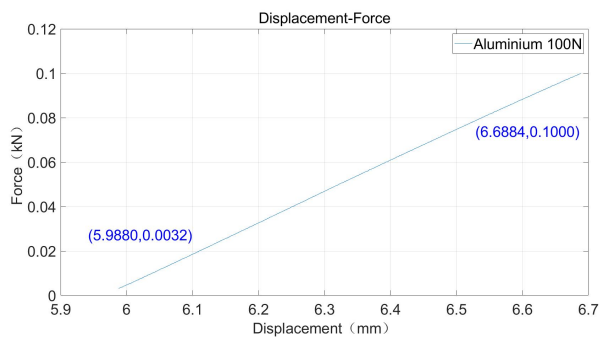
(b) 100N loading Mild Steel



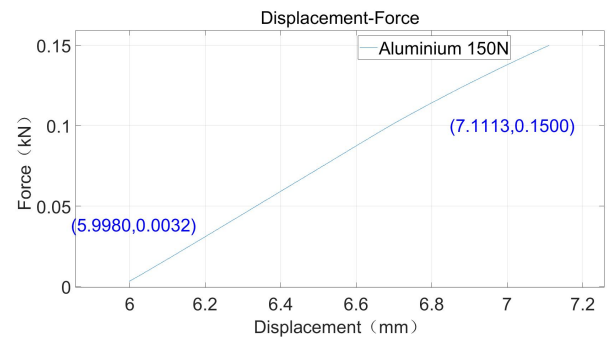
(c) 150N loading Mild Steel



(d) 50N loading Aluminium



(e) 100N loading Aluminium



(f) 150N loading Aluminium

Figure 6.1 Results of experiments with Steel and Aluminium

6.3.2 picture name adjust

Table 2.1 Result of the maximum bending displacements

Bending Displacement	Mild Steel	Aluminium
δ_{AN_1} (P = 50 N)	0.1341 mm	0.3631 mm
δ_{AN_2} (P = 100 N)	0.2681 mm	0.7262 mm
δ_{AN_3} (P = 150 N)	0.4022 mm	1.0893 mm

6.4 Equation

Editing by Axmax or python pix2tex (cmd input latexocr if you have been install pix2tex in your system)

$$\left\{ \begin{array}{l} \delta_{An_1} = \frac{P_{50N}L^3}{48E_sI} = \frac{50 \times 0.1^3}{48 \times 172.6698 \times 10^9 \times 4.5 \times 10^{-11}} = 0.1341 \times 10^{-3}m \\ \delta_{An_2} = \frac{P_{100N}L^3}{48E_sI} = \frac{100 \times 0.1^3}{48 \times 172.6698 \times 10^9 \times 4.5 \times 10^{-11}} = 0.2681 \times 10^{-3}m \\ \delta_{An_3} = \frac{P_{150N}L^3}{48E_sI} = \frac{150 \times 0.1^3}{48 \times 172.6698 \times 10^9 \times 4.5 \times 10^{-11}} = 0.4022 \times 10^{-3}m \end{array} \right. \quad (6.1)$$