

# Data Analytics Case Study

Iowa Liquor Sales Data  
By Figia Cantikasari Giyana





# Preparation

Data Source : `'bigquery-public-data.iowa_liquor_sales.sales'`

## Data Cleaning and Analyzing



Google  
BigQuery

## Data Visualization and Dashboard



Google Data Studio



Power BI

## Presentation





# Defining the Problems

In 2021...

**1.**

Which category  
sells the most  
liquor ?

**2.**

How was the  
monthly sales  
and which day of  
week the most  
total sales ?

**3.**

How was our  
sales in Iowa's  
city ?

**4.**

Is liquor with  
Large Size has a  
better sales  
compared with  
Small Size ?

# Cleaning the Data

Query Result

Query

```
SELECT
  date,
  store_name,
  city,
  REPLACE(zip_code, ".0", "") AS zip_code,
  store_location,
  ST_GEOGFROMTEXT(store_location) AS point_location,
  ST_X(ST_GEOGFROMTEXT(store_location)) AS longitude,
  ST_Y(ST_GEOGFROMTEXT(store_location)) AS latitude,
  ANY_VALUE(UPPER(county)) AS county,
  category_name,
  CASE WHEN bottle_volume_ml BETWEEN 0 AND 500 THEN 'Small Size'
        WHEN bottle_volume_ml BETWEEN 501 AND 1000 THEN 'Medium Size'
        WHEN bottle_volume_ml > 1001 THEN 'Large Size'
      END AS category_size_bottle,
  bottles_sold,
  sale_dollars,
  volume_sold_liters
FROM `bigquery-public-data.iowa_liquor_sales.sales`
WHERE date BETWEEN '2021-01-01' AND '2021-12-31'
AND city is not null
AND zip_code is not null
AND store_location is not null
AND county is not null
GROUP BY 1.2.3.4.5.10.11.12.13.14
```

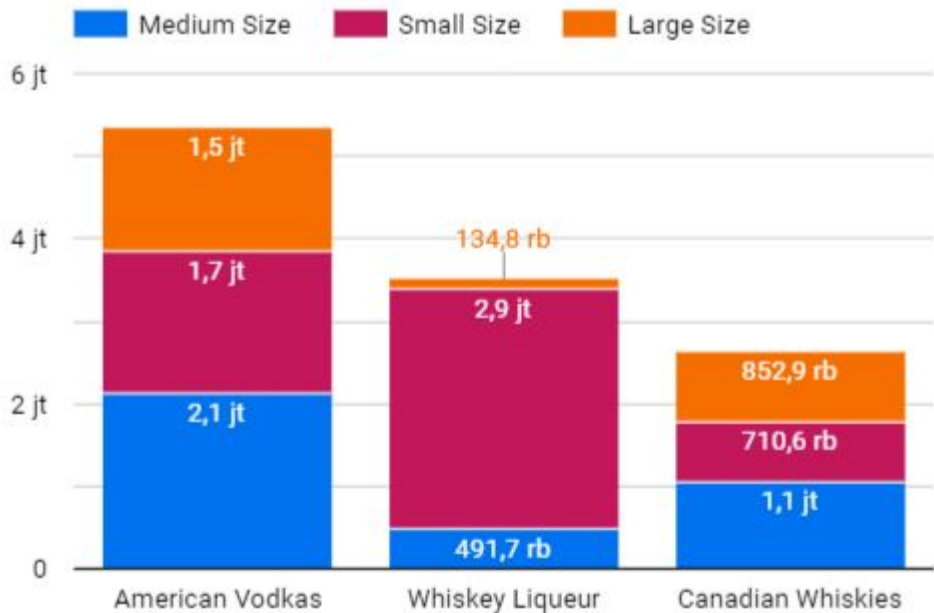
date	store_name	city	zip_code	store_location	point_location	longi
2021-04-05	Brooklyn Grocery	Brooklyn	52211	POINT (-92.444377 41.728699)	POINT(-92.444377 41.728699)	-92
2021-05-17	DeWitt Travel Mart	DeWitt	52742	POINT (-90.538952 41.821779)	POINT(-90.538952 41.821779)	-90
2021-06-08	Super Mart / Oelwein	Oelwein	50662	POINT (-91.913481 42.669128)	POINT(-91.913481 42.669128)	-91
2021-11-01	Fareway Stores #077 / Norwalk	Norwalk	50211	POINT (-93.675528 41.483259)	POINT(-93.675528 41.483259)	-93
2021-05-19	Wines and Spirits	Washington	52353	POINT (-91.692214 41.300399)	POINT(-91.692214 41.300399)	-91
2021-03-16	DeWitt Travel Mart	DeWitt	52742	POINT (-90.538952 41.821779)	POINT(-90.538952 41.821779)	-90
2021-09-11	Wal-Mart 2004 / Dubuque	Dubuque	52003	POINT (-90.736955 42.489041)	POINT(-90.736955 42.489041)	-90
2021-11-09	Fareway Stores #657 / Indianola	Indianola	50125	POINT (-93.579252 41.356616)	POINT(-93.579252 41.356616)	-93
2021-06-25	Wal-Mart 1621 / Centerville	Centerville	52544	POINT (-92.867849 40.70856)	POINT(-92.867849 40.70856)	-92
2021-11-05	Casey's General Store #1712 / ...	Shenandoah	51601	POINT (-95.385108 40.76144)	POINT(-95.385108 40.76144)	-95



# Visualization and Insight



# The Most Category Sells



In total, American Vodkas is the most selling category. But for the Small Size bottle Whiskey Liqueur has the most bottles sold for it.

# The Monthly Sales



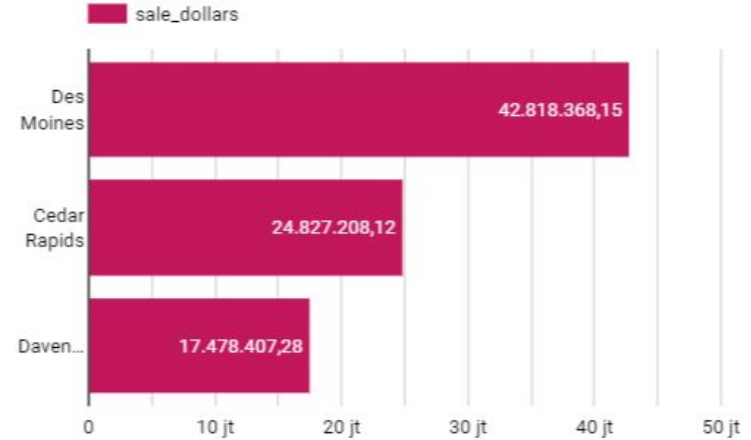
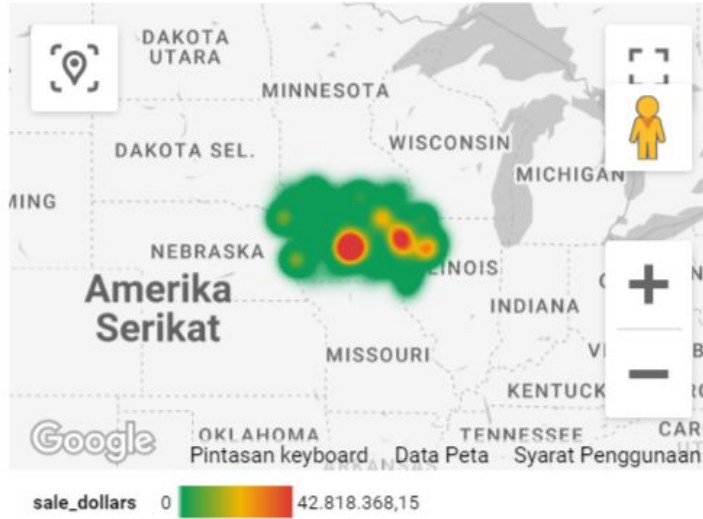
## Total Sales by Day of Week



Throughout Jan 2021 – Dec 2021, our sales is growing constantly. December was the highest total sales (\$36.6M) and the lowest total sales on Januari (\$25.1M).

Throughout 2021, the lowest total sales occurred on weekend (Saturday and Sunday).

## Top 3 Cities

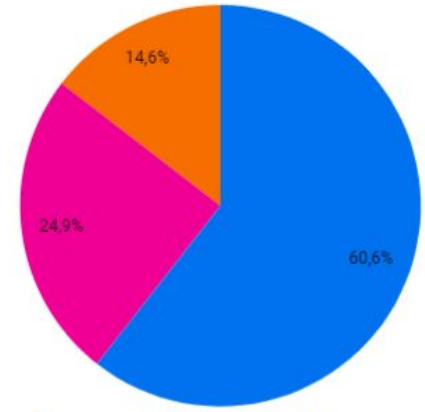


The data 2021 shows that there are 3 cities with the strong sales, Des Moines is the city with the highest total sales which around \$43M, followed by Cedar Rapids around \$25M and Davenport around \$17,5M.



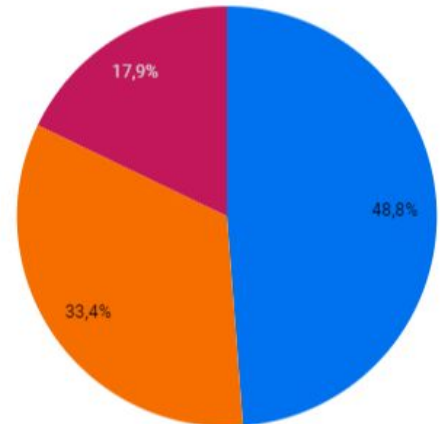
## The Most Sells by Volume Size

sale\_dollars  
365,4 jt



● Medium Size ● Large Size ● Small Size

bottles\_sold  
26,7 jt



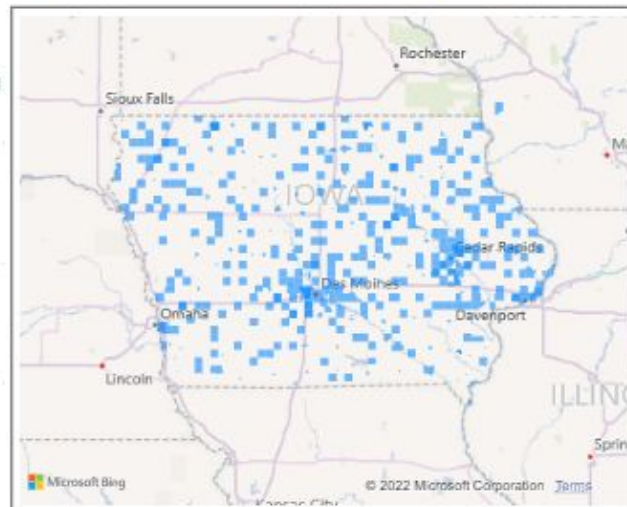
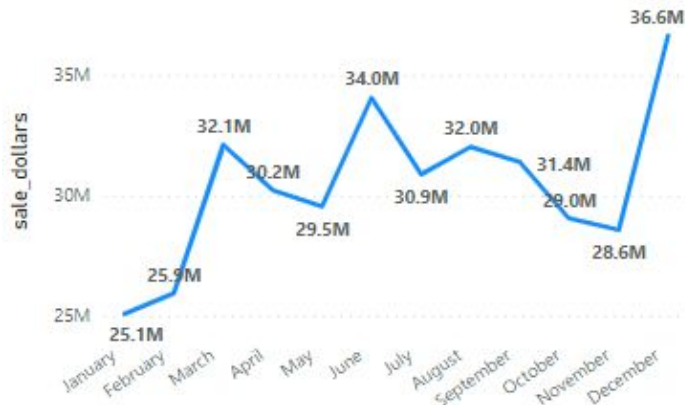
● Medium Size ● Small Size ● Large Size

In the total sales, the Large Size is better than the Small Size, which is 24.9% from the total or about \$91M.

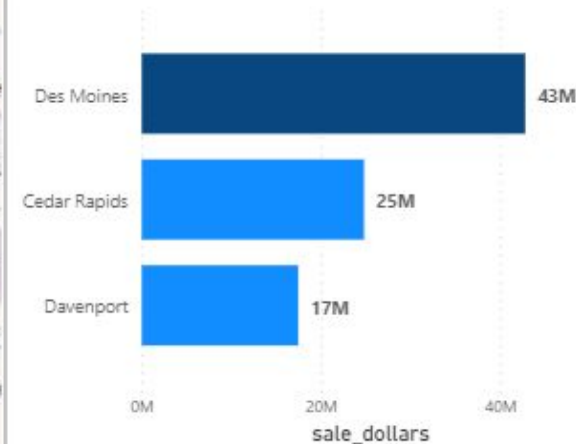
In the total bottle sold, the number of bottle sold with Small Size is better than the number of bottle sold with Large Size, which is 33.4% from the total or about 8.9M bottles.

# Iowa Liquor Sales Analysis in 2021

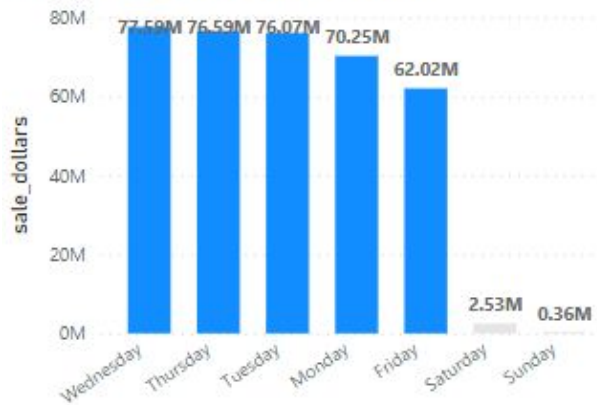
## The Monthly Sales



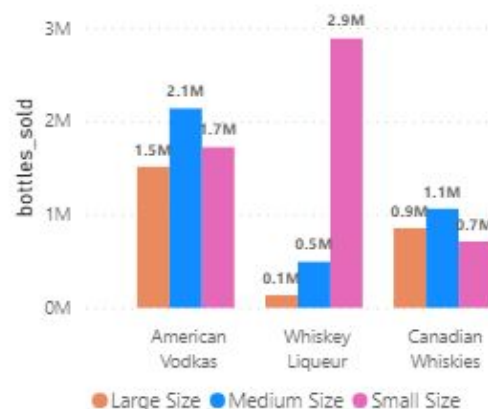
## Top 3 Cities by Total Sales



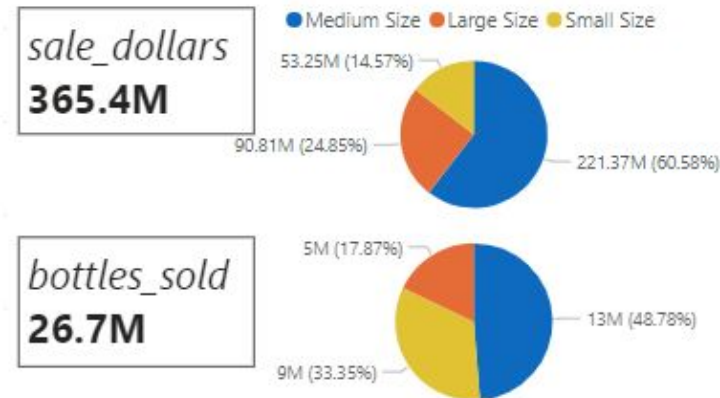
## Total Sales by Day of Week



## The Most Category Sells



## The Most Sells by Volume Size



# Conclusion and Recommendation

Based on the problems that arise and based on the results of the data that has been processed, we know that in 2021

1. Our sales is growing constantly with December is the highest total sales and January is the lowest. And the lowest total sales occurred on weekend (Saturday and Sunday), this could be due to city/county restrictions placed on alcohol sales for weekend.
2. Des Moines is the city with the highest total sales followed by Cedar Rapids and Davenport.
3. American Vodkas is the most selling category.
4. The Large Size has a better total sales compared with Small Size, but the Small Size is the most in demand.

Then it can be recommended that to start selling liquor by Vendor X in Iowa it can be done by distribute products in cities that have a high interest in ordering liquor, and distribute the most ordered products.



# Thank You

<http://www.linkedin.com/in/figiacg>

