

HR Analyst Presence

91.83% 10.00% 1.10%

presence % WFH % SL %

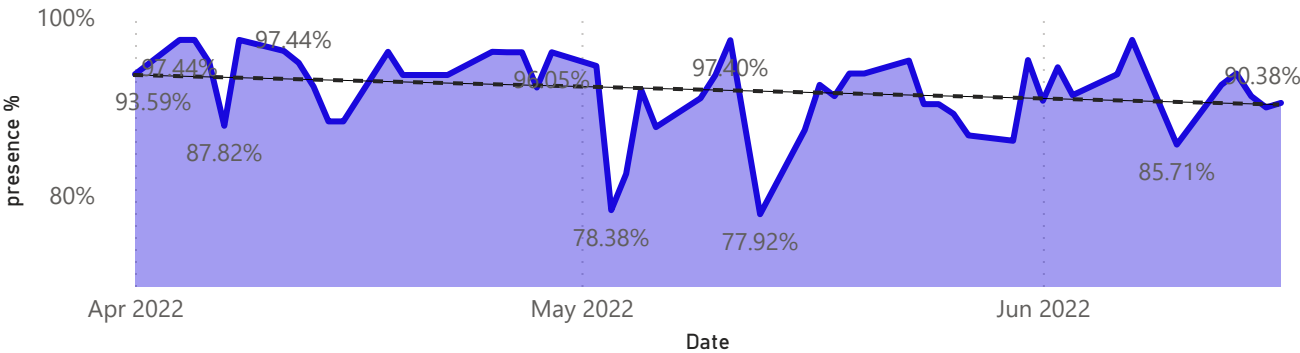
Name	presence %	WFH %	SL %
Gregory Carr	52.38%	100.00%	0.00%
Ayanna Atkins	58.93%	9.09%	10.71%
Kaylah Schultz	69.64%	25.64%	0.00%
Roman Colon	71.43%	20.00%	0.00%
Trystan Ortega	72.22%	0.00%	1.85%
Madelynn Gray	75.00%	11.11%	5.21%
Ana Little	76.36%	0.00%	1.82%
Zaiden Wheeler	80.00%	100.00%	0.00%
Finnegan Gilbert	81.40%	8.57%	0.00%
Emma Freeman	82.14%	8.70%	6.25%
Total	91.83%	10.00%	1.10%

Name	01 April 2022	02 April 2022	03 April 2022
Aditya Walls			
Adriel Pace	P	WO	WO
Adyson Moyer	P	WO	WO
Alexander Davenport			
Alyson Huber			
Ana Little	P	WO	WO
Total	HML	WO	WO

Months

Apr22	May22	Jun22
-------	-------	-------

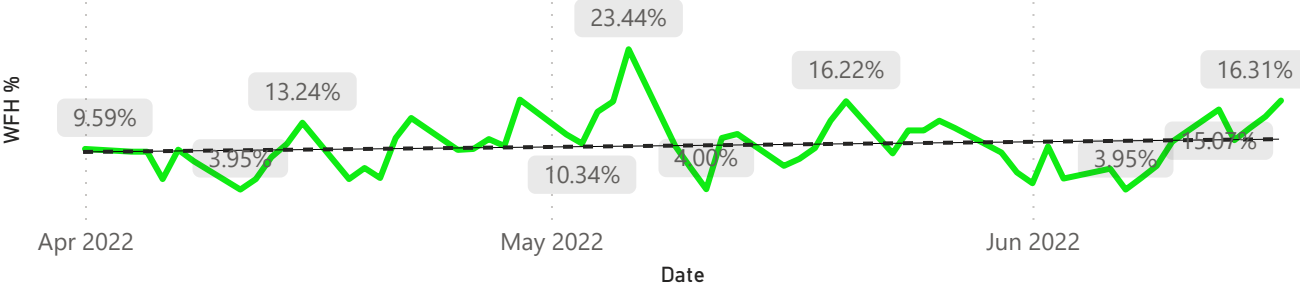
presence % by Date



Day Of Week presence %

Wed	92.11%
Tue	93.03%
Thu	90.72%
Sun	0.00%
Sat	0.00%
Mon	93.21%
Fri	90.19%
Total	91.83%

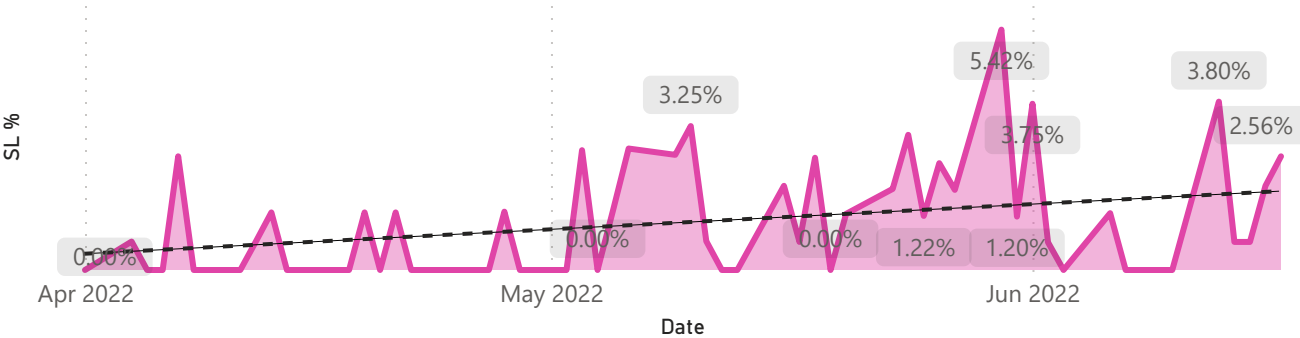
WFH % by Date



Day Of Week WFH %

Fri	13.01%
Thu	11.51%
Mon	8.77%
Wed	8.43%
Tue	8.11%
Sat	0.00%
Total	10.00%

SL % by Date



Day Of Week SL %

Wed	0.93%
Tue	1.22%
Thu	1.05%
Sun	0.00%
Sat	0.00%
Mon	1.62%
Fri	0.70%
Total	1.10%