



# EXECUTIVE DASHBOARD

Select Year

2016 2017 2018

## SUMMARY for All

**\$17,157,978**

Revenue

**14,156**

Total Units

**1,615**

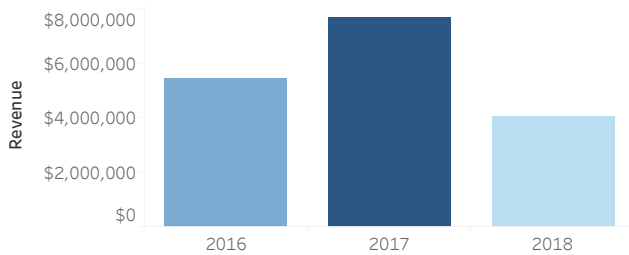
Distinct count of Order Id

**1,444**

Distinct count of Customer Name

## Profability at a glance for All Regions

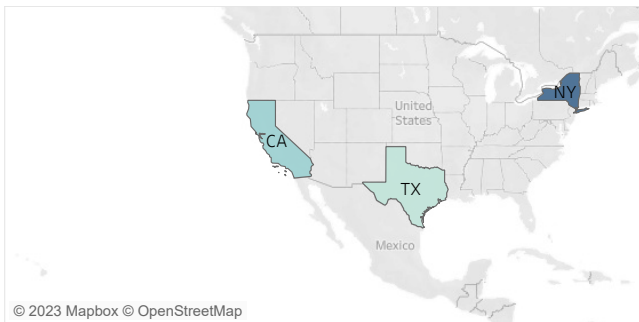
### Revenue Per Year



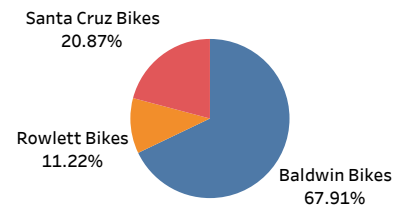
### Revenue Per Month



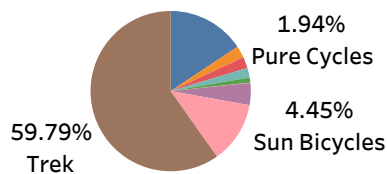
### Revenue Per State



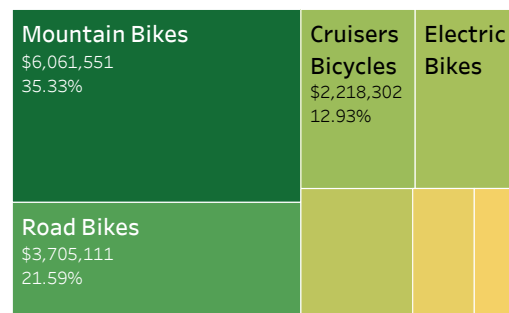
### Revenue Per Store



### Revenue by Brand



### Revenue by Category



## Top Customers

Subset L...	Customer Name	Revenue
Top 5 Cust omers	Pamelia Newman	\$75,604
	Abby Gamble	\$74,278
	Sharyn Hopkins	\$69,008
	Lyndsey Bean	\$69,008
	Emmitt Sanchez	\$69,008
Others	Melanie Hayes	\$68,782
	Debra Burks	\$59,324
	Elinore Aguilar	\$59,324
	Corrina Sawyer	\$55,238
	Shena Carter	\$55,238

## Revenue Per Sales Rep

