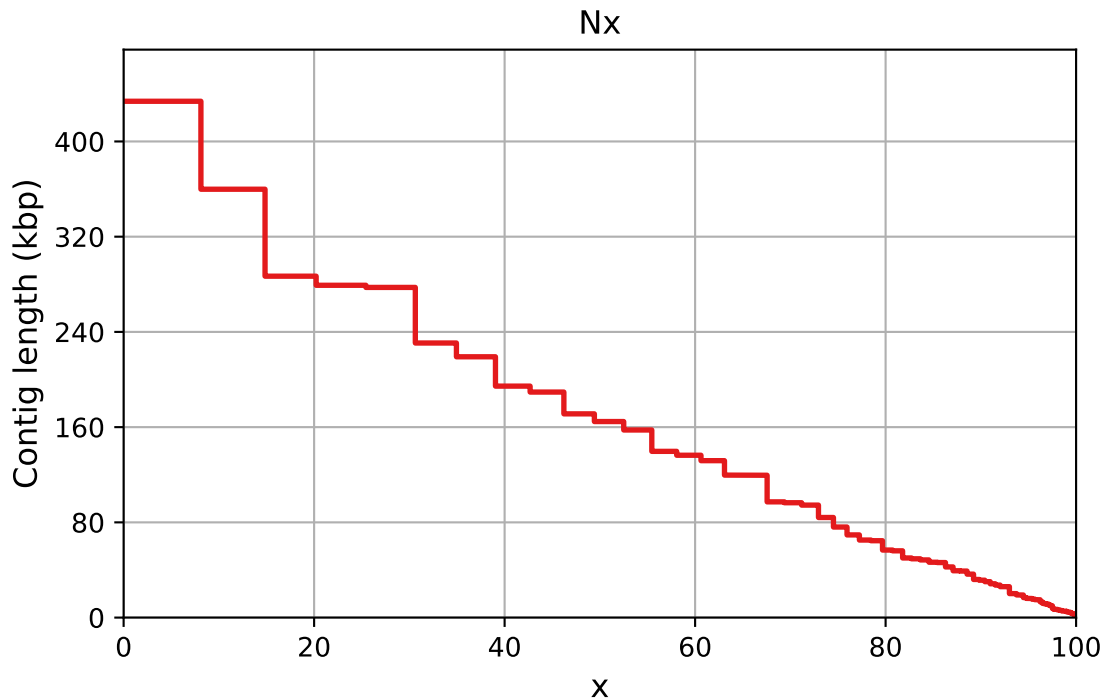


Report

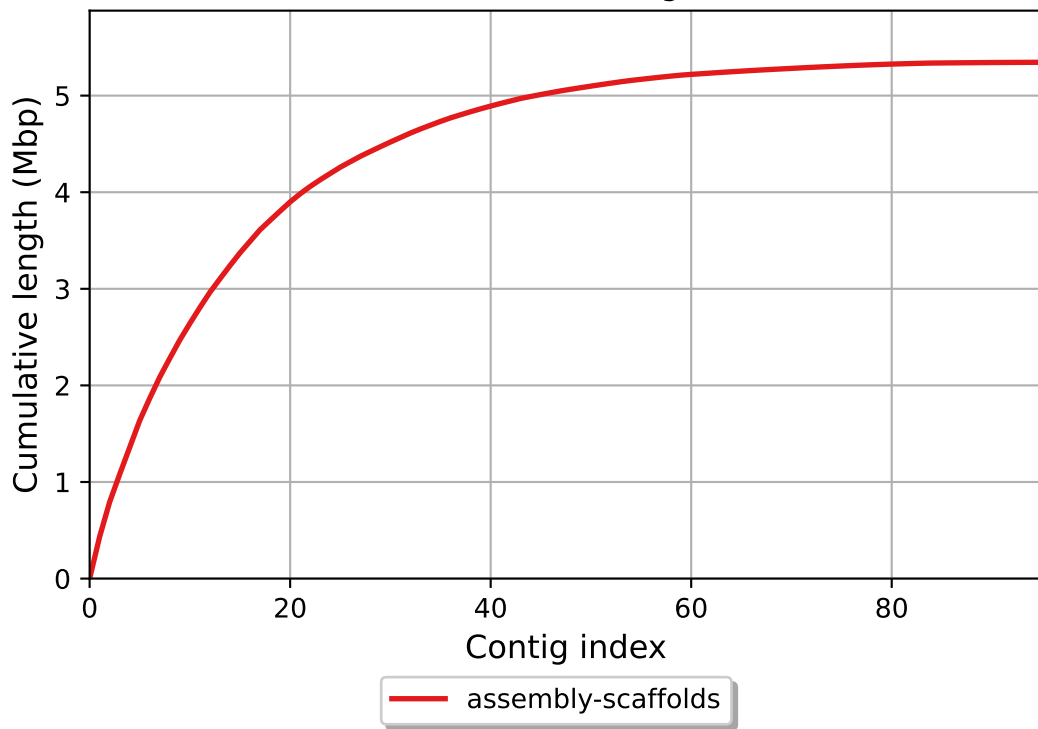
	assembly-scaffolds
# contigs (≥ 0 bp)	1496
# contigs (≥ 1000 bp)	84
# contigs (≥ 5000 bp)	72
# contigs (≥ 10000 bp)	58
# contigs (≥ 25000 bp)	43
# contigs (≥ 50000 bp)	28
Total length (≥ 0 bp)	5547277
Total length (≥ 1000 bp)	5337115
Total length (≥ 5000 bp)	5292550
Total length (≥ 10000 bp)	5202242
Total length (≥ 25000 bp)	4971024
Total length (≥ 50000 bp)	4421715
# contigs	95
Largest contig	433760
Total length	5345241
GC (%)	50.58
N50	164698
N90	31407
auN	183969.0
L50	11
L90	38
# N's per 100 kbp	19.98

All statistics are based on contigs of size ≥ 500 bp, unless otherwise noted (e.g., "# contigs (≥ 0 bp)" and "Total length (≥ 0 bp)" include all contigs).

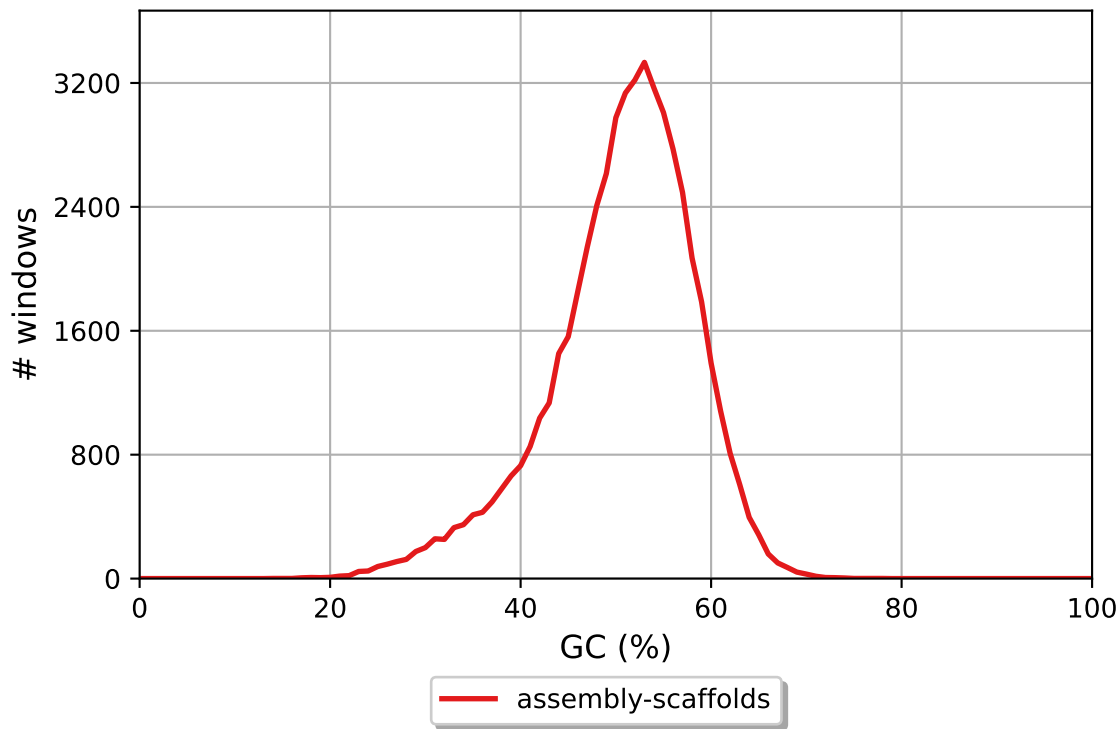


— assembly-scaffolds

Cumulative length



GC content



assembly-scaffolds GC content

