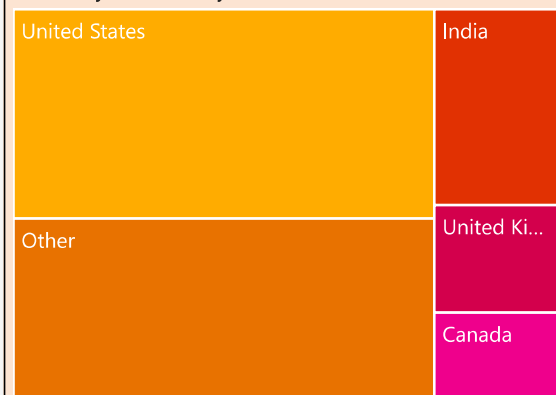


Data Professional Survey Analysis

Country Of Survey Taker



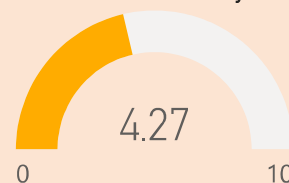
630

Count of Survey Voter

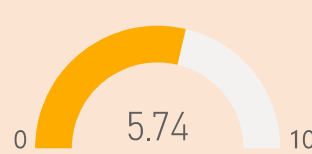
29.87

Average Age Survey Voter

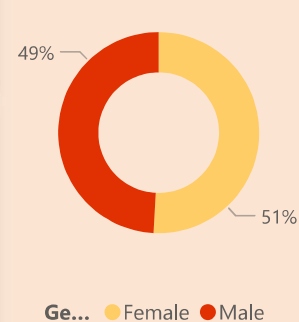
Satisfaction Of Salary



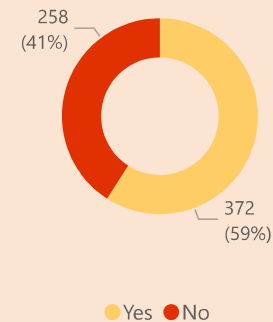
Satisfaction Of Work/Life Balance



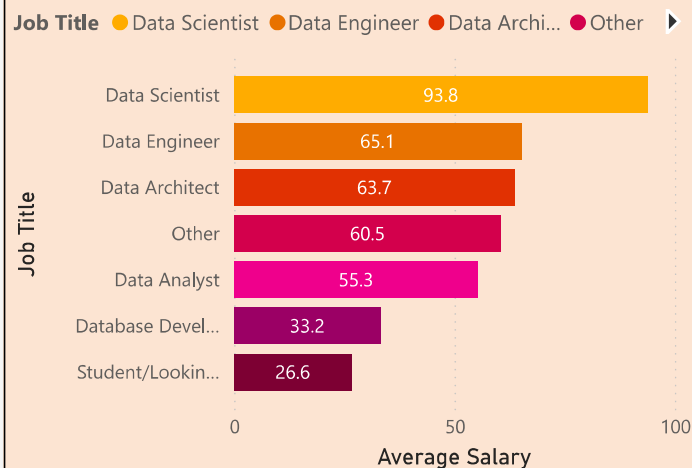
Average Salary By Gender



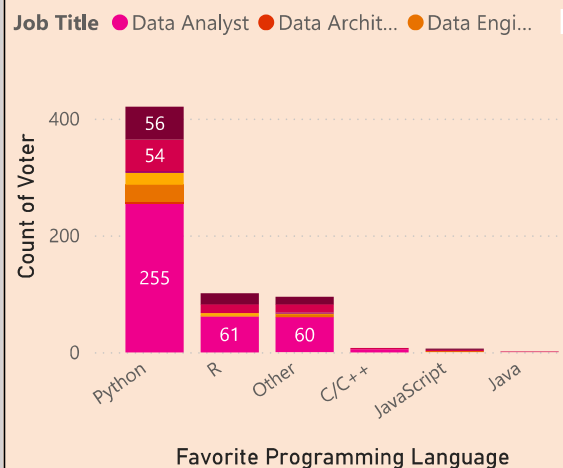
Switch Careers Into Data



Average Salary By Job Title



Favorite Programming Language



Average Salary By Industry

Industry	Count of Voter	Average Salary (\$k)
Healthcare	84	64.2
Finance	97	57.7
Real Estate	13	55.6
Education	38	55.0
Other	205	53.9
Agriculture	7	52.9
Construction	14	48.9
Tech	150	47.8
Telecommunication	22	40.3
Total	630	53.9